#### Best College 2011 Main Statistical Survey

#### U.S. News & World Report

Kenyon College (3065, 2, 1) 04/15/2011

Please use Internet Explorer to complete the survey.

If you have any questions, please contact the data collector assigned to your school, **Jose Velazquez**, at **(202) 955-2042** or via e-mail.

0. Survey Contacts-Whom should we notify when the survey is available to be completed? The contacts below receive all communication (URL for the survey, passwords, user names, etc.) from U.S. News regarding this survey for your institution for our online data collection for Best Colleges. Please review and update as necessary. Each contact must have a valid email address. If a contact is no longer valid, please delete it.

Name:		
Job Title:		
E-Mail:		
Phone:	(740) 427-5703	extension:
Fax:	(740) 427-5824	
Name:		
Job Title:		
E-Mail:		
Phone:	(740) 427-5632	extension:
Fax:	(740) 427-5824	

General Information (CDS A1): If any of the general information is incorrect, please enter the correct information. Note that cross-references to Common Data Set items appear in parentheses as (CDS xx), next to our questions. Questions 1-8, 29, 31, 32 and 33 are not able to be updated online. If the responses to any of these questions need to be updated, please copy or print the affected questions, mark your corrections, and send the changes to Jose Velazquez. You may fax the changes to 202-955-2097 or scan the corrected pages and email a PDF to jvelazquez@usnews.com. Please be sure to include your institution name and user name code on your materials.

4-1-4
Continuous
Other(please describe)
13. Degrees Offered by your Institution (CDS A5): Which of the following degrees does your institution grant? <i>Please CHECK all that apply</i> :
Certificate
Diploma
Associate
Transfer
Terminal
<b>X</b> Bachelor's
Post-bachelor's certificate
Master's
Post-master's certificate
Doctoral degree - research/ scholarship
Doctoral degree - professional practice
Doctoral degree - other
14. President's name: Dr. S. Georgia Nugent
15. Phone: (740) 427-5111
16. Fax: (740) 427-2335
17. Email: nugent@kenyon.edu
18. Public Relations Contacts:
Please list up to two public relations contacts for your institution.
These contacts will receive the embargoed ranking information prior to the official rankings release. Please do not list
the survey contacts here. The survey contacts will also receive the embargoed information prior to the official release.
Name: Shawn Presley
Email: presleys@kenyon.edu
Phone: (749) 427-5592
Name:
Email: Phone:
i none.

2011Main Statistical Survey -- (3065,2,1) Kenyon College

19. Name: Beverly Actis 20. Title: Telecommunication	
21. Telephone: (740) 427-5	703 ext. International Telephone (If applicable):
22. Fax: (740) 427-5824 23. E-mail: actisb@kenyon.	edu
24. Director of Admissions: J 25. Admissions office mailing 26. City: Gambier 27. State: Ohio 28. Zip: 43022	
29. Admissions phone number:	(740) 427- 5776
30. Admissions fax number: (	740) 427-5770
31. Admissions E-mail address:	admissions@kenyon. edu
32. WWW home page address:	http://www.kenyon. edu
33. Is there a separate URL applies specify:	ication site on the Internet? If so, please
http://www.kenyon.edu/app	ly.xml
34. Is the application fee waiv	ed for applicants who apply online?
Yes No	
35. Do you accept electronic a	nnlications sent via F-mail?
Yes	pproductions sent via 2 mair.
> No	
	pplications through the World Wide Web?
> Yes	
No	

**2010 Fall Enrollment** (*CDS B1*): Please enter the number of students enrolled at your institution as of Oct. 15, 2010 (or your institution's official fall reporting date for IPEDS). The 2009 Fall Enrollment grid is included for your reference.

Important Data Entry Notice for questions 37 thru 49 In order for your data to be saved, the numbers in each section must add up correctly. Please enter zeroes where appropriate.

The totals for each section (undergraduates and graduates) must be completed if any of the fields preceding the total fields are used.

If there are entries in questions 37, 38, or 39, questions 40, 42, 47, and 49 must also be completed or the ALL of the data that you have entered will not be able to be saved and will be deleted.

If there are entries in questions 43, 44, or 45 questions 46, 48, and 49 must also be completed or ALL of the data that you have entered will not be able to be saved and will be deleted.

Question 49 must be the sum of questions 47 + 48 or ALL of the data that you have entered will not be able to be saved and will be deleted.

Last, in all cases questions 47 and 49 must be completed in order to submit the survey.

	2010 Full-Time 2010 Par Enrollment Enrol			
Undergraduates	Men	Women	Men	Women
37 . Degree- seeking, first- time freshmen	218	265	0	0
38 . Other first- year, degree- seeking	4	1	0	0
39 . All other degree- seeking	533	597	0	0
40 . Total degree- seeking (Sum of 37 +38+39)	755	863	0	0
41 . All other undergraduates enrolled in credit courses	0	1	3	10
42 . Total undergraduates (Sum of 40+41)	755	864	3	10
Graduate	Men	Women	Men	Women

43 . Degree- seeking, first-time		
44 . All other degree- seeking		
45 . All other graduates enrolled in credit courses		
46 . Total graduate (Sum of 43+44 +45)		

- 47 . Total 2010 enrollment, all undergraduates 1,632
- 48 . Total 2010 enrollment, all graduates 0
- 49 . GRAND TOTAL (sum of 47+48) 2010 Enrollment

Last year's enrollment data is provided for your reference.

	2009 Full-Time Enrollment		2009 Part-Time Enrollmen	
Undergraduates	Men	Women	Men	Women
50 . Degree-seeking, first- time freshmen				
51 . Other first-year, degree- seeking				
52 . All other degree- seeking				
<b>53</b> . <i>Total degree-seeking</i> (Sum of 50+51+52)				
54 . All other undergraduates enrolled in credit courses			,	
<b>55</b> . <i>Total undergraduate</i> (Sum of 53+54)			,	

56 . Degree-seeking, first-time		
57 . All other degree- seeking		
58 . All other graduates enrolled in credit courses		
<b>59</b> . <i>Total Graduate</i> (Sum of 56 +57+58)		

- 60 . Total 2009 enrollment of undergraduates :
- 61. Total 2009 enrollment, all graduate and professional students:
- 62 . GRAND TOTAL (Sum of 60+61) 2009 Enrollment :

Enrollment by Racial & Ethnic Category (CDS B2) Please provide the number of degree-seeking undergraduate students in each racial or ethnic category, as reported on the IPEDS Fall Enrollment Survey 2010 as of Oct. 15, 2010 (or your institution's official fall reporting date). Include international students only in the category "Nonresident aliens." Report as your institution reports to IPEDS: persons who are Hispanic should be reported only on the Hispanic line, not under any race, and persons who are non-Hispanic multi-racial should be reported only under "Two or more races."

Note: Degree seeking undergraduates (2nd column) should include the degree seeking, first-time, first year students in column one.

	Degree-seeking first-time, first year students	Degree-seeking Undergraduates
63 . Non-resident aliens		
64 . Hispanic		
65 . Black or African American, non-Hispanic		
66 . White, non-Hispanic		

67 . American Indian or Alaskan Native, non- Hispanic	
68 . Asian, non-Hispanic	
69 . Native Hawaiian or other Pacific Islander, non- Hispanic, non-Hispanic	
70 . Two or more races, non-Hispanic	
71 . Race/ethnicity unknown	
72 . Total (sum of 63 through 71)	

Number of degrees awarded by your institution from July 1, 2009 to June 30, 2010. (CDS B3)

73 . Certificate/diploma	
74 . Associate degrees	
75 . Bachelor's degrees	
76 . Post-bachelor's certificates	
77 . Master's degrees	
78 . Post-master's certificates	
79 . Doctoral degrees - research/scholarship	
80 . Doctoral degrees - professional practice	
81 . Doctoral degrees - other	

Six-Year Graduation Rate for the 2004 Entering Class. The following questions ask for information needed to calculate the six-year graduation rate for the cohort of full-time, first-time, bachelor's (or equivalent) degree-seeking undergraduate students who entered your institution in the Fall of 2004. This number INCLUDES students who entered your institution during the Summer term preceding Fall of 2004.

If Fall 2004 cohort data are not available, provide data for Fall 2003 cohort. It's very important to U.S. News to receive the Fall 2004 cohort data. If your institution needs to wait until after the IPEDS Spring 2011 collection in order to supply the

Fall 2004 cohort, please do so.

Fall 2003 cohort	Fall 2004 cohort
82 A. (CDS B4) Initial 2003 cohort of first-time, full-time, bachelor's (or equivalent) degree-seeking undergraduate students	82 B. (CDS B4) Initial 2004 cohort of first-time, full-time, bachelor's (or equivalent) degree-seeking undergraduate students
83 A. (CDS B5) Of the initial 2003 cohort, how many did not persist and did not graduate for the following reasons: deceased, permanently disabled, armed forces, foreign aid service of the federal government, or official church missions; Total allowable exclusions	83 B. (CDS B5) Of the initial 2004 cohort, how many did not persist and did not graduate for the following reasons: deceased, permanently disabled, armed forces, foreign aid service of the federal government, or official church missions; Total allowable exclusions
84 A. (CDS B6) Final 2003 cohort, after subtracting the number of students under allowable exclusions	84 B. (CDS B6) Final 2004 cohort, after subtracting the number of students under allowable exclusions
85 A. (CDS B7) Of the initial 2003 initial cohort, how many completed the program by Aug. 31, 2007	85 B. (CDS B7) Of the initial 2004 initial cohort, how many completed the program by Aug. 31, 2008
86 A. (CDS B8) Of the initial 2003 cohort, how many completed the program <i>after</i> Aug. 31, 2007 and <i>by</i> Aug. 31, 2008	86 B. (CDS B8) Of the initial 2004 cohort, how many completed the program <i>after</i> Aug. 31, 2008 and <i>by</i> Aug. 31, 2009
87 A. (CDS B9) Of the initial 2003 cohort, how many completed the program <i>after</i> Aug. 31, 2008 and <i>by</i> Aug. 31, 2009,	87 B. (CDS B9) Of the initial 2004 cohort, how many completed the program <i>after</i> Aug. 31, 2009 and <i>by</i> Aug. 31, 2010,
88 A. (CDS B10) Total graduating within six years (sum of CDS questions B7, B8, and B9) or by Aug. 31, 2009	88 B. (CDS B10) Total graduating within six years (sum of CDS questions B7, B8, and B9) or by Aug. 31, 2010
89 A. (CDS B11) Six-year graduation rate for 2003 cohort ( <i>Equal to CDS question B10/ CDS B6</i> ) %	89 B. (CDS B11) Six-year graduation rate for 2004 cohort ( <i>Equal to CDS question B10/ CDS B6</i> ) %

**Historical six-year graduation rates.**Please verify (or enter, if missing) the percent of first-time, full-time, degree-seeking freshmen who entered in:

- 90 . Fall 2002 and completed a bachelor's degree from your school before fall 2008 %
  91 . Fall 2001 and completed a bachelor's degree from your school before fall 2007 %
- 92 . **Freshman retention rate** (*CDS B22*) For the cohort of all first-time, full-time, bachelor's degree-seeking undergraduate students who entered your institution in fall 2009 (or the preceding summer term), what percentage was enrolled at your institution in fall 2010 (i.e. enrolled on the date your institution calculates its official enrollment for fall 2010)? *Note that the initial cohort can be adjusted ONLY for the number of students who departed to serve in the armed services, on official church missions, or in a recognized foreign aid service of the U.S. government; who died, or who became permanently disabled.*

**Historical retention rates** Please confirm the following historical freshman retention rates (calculated as above). The percentage of first-time, full-time, degree-seeking freshman who entered in:

93 . Fall of 2008 and returned to your institution in fall 2009?	%
94 . Fall of 2007 and returned to your institution in fall 2008?	%
95 . Fall of 2006 and returned to your institution in fall 2007?	%

**First-time, first-year (freshman) students** (CDS C1): Provide the number of degree-seeking, first-time, first-year students who applied, were admitted, and enrolled (full- or part-time) in fall 2010. Include early decision, early action, and students who began studies during summer in this cohort. Applicants should include only those students who fulfilled the requirements for consideration for admission (i.e., who completed actionable applications) and who have been notified of one of the following actions: admission, non-admission, placement on waiting list, or application withdrawn (by applicant or institution). Admitted applicants should include wait-listed students who were subsequently offered admission. Fall 2009 data is included for your reference.

	Fall 2010	Fall 2009
96 . Total men applied		
07 T-4-1		
97 . Total women applied		
98 . Total applications(sum of 96+97)		
99 . Total men admitted		

100 . Total women admitted			
101 . Total men and women admitted(sum of 99+100)			
102 . Total full-time, first-time, first-year (freshman) men enrolled			
103 . Total part-time, first-time, first-year (freshman) men enrolled			
104 . Total full-time, first-time, first-year (freshman) women enrolled			
105 . Total part-time, first-time, first-year (freshman) women enrolled			
106 . Total first-time, first-year enrolled, men and women, full- and part- time (Sum of 102 through 105)			
Freshman wait-listed students (students who met admission space availability) (CDS C2):	on requirements b	ut whose final adı	nission was continge
107 . Do you have a policy of placing students on a waiting l	ist?		
If yes, please answer the questions below for fall 2010 admissions:			
108. Number of qualified applicants offered a place on waiting list	776		
109. Number accepting a place on the waiting list	0		
110. Number of wait-listed students admitted	0		
111 . Is your waiting list ranked? (CDS C2)			
Yes			
> No			
111a . If yes, do you release that information to students? (CDS C	(2)		
Yes			
No	a aa		
111b. Do you release that information to school counselors? (CD	S C2)		

011Main Statistical Survey (3065,2,1) Kenyon College		
Yes No		
Admission Requirements		
High school completion requirement (CDS C3)		
112 . Check the appropriate box to identify your high school completion requirement for degree-seeking	entering students:	
► High school diploma is required and GED is accepted		
High school diploma is required and GED is not accepted		
High school diploma or equivalent is not required		
113 . Does your institution require or recommend a general college-preparatory program for degree-seek	ing students? (CDS C4)	
> Require		
Recommend		
Neither require nor recommend		
<b>Distribution of high school units required and/or recommended.</b> (CDS C5) Specify the distribution of course units required and/or recommended of all or most degree-seeking students using Carnegie units (constudy or its equivalent). If you use a different system for calculating units, please convert.		
	Units Required	Units Rec
Total academic units (Sum of 114 thru 123 excluding 116b)		
114 English		

	Units Required	Units Recommended
Total academic units (Sum of 114 thru 123 excluding 116b)		
114 . English		
115 . Mathematics		
116 . Science		
116b . Of these, units that must be lab		
117 . Foreign language		
118 . Social studies		
119 . History		

011Main Statistical Survey (3065,2,1) Kenyon College	
120 . Academic electives	
121 . Computer Science	
122 . Visual / Performing Arts	
123 . Other (specify)	
Basis for Selection	
124 . Do you have an open admission policy, under which virtually all secondary school graduates or stu equivalency diplomas are admitted without regard to academic record, test scores, or other qualifications which applies:	
Yes No	
Open admission policy as described above for all students:	

Open admission policy as described above for most students, but:

126 . Selective admission for out-of-state students 127 . Selective admission to some programs 128 . Other

Explain. Please do not include bullets, paragraph breaks, special characters, or other special formatting. (500 characters maximum)

Relative importance of each of the following academic and nonacademic factors in your first-time, first-year, degreeseeking (freshman) admission decisions. (CDS C7) Please mark one column from each row.

	Very Important	Important	Considered	Not Considered
Academic				
129 . Rigor of secondary school record	>			
130 . Class rank		>		

131 . Academic GPA	>			
132 . Recommendation(s)	>			
133 . Standardized test scores		>		
134 . Application essay	>			
Nonacademic				
135 . Interview		>		
136 . Extracurricular activities		>		
137 . Talent/ability		>		
138 . Character/personal qualities	>			
139 . First generation			>	
140 . Alumni/ae relation			>	
141 . Geographical residence			>	
142 . State residency			>	
143 . Religious affiliation/commitment				>
144 . Racial/ethnic status			>	
145 . Volunteer work			>	
146 . Work experience			>	
147 . Level of applicant's interest	>			

SAT and ACT Policies (CDS C8)

148 . Does your institution make use of SAT, ACT, or SAT Subject Test scores in admission decisions for first-time, first-year, degree-seeking applicants?

Yes, please continue with the next question	n.						
No, please skip to question 191.							
f yes, select the appropriate boxes to reflec	t your institution	on's policies fo	r use in admissio	n for Fall 20	012. (CDS C8A	.)	
	Required	Recomme	ı -		Considered if	Not Used	Row Not
			son	ie	submitted		Applicable
149 . SAT or ACT	>						
150 . ACT Only							
151 . SAT Only							
152 . SAT and SAT Subject Tests or ACT				[>	•		
153 . SAT Subject Tests				>	•		
54. If your institution will make use of the AC						or Fall	
2012, please indicate which ONE of the follow dmissions process): (CDS C8B)	ing applies (rega	ardless of wheth	er the writing scor	e will be use	d in the		
dimissions process). (CDS CoD)							
ACT with Writing component required							
ACT with Writing component recommend	led						
ACT with or without Writing component a	accepted						
55. Please indicate how your institution will u	usa tha SAT or A	CT assay comm	onant Chaola all th	oot annly: (C	Dc C9C)		
55. Flease indicate now your institution will u	ise the SAT of A	ici essay comp	onent. Check an ti	тат арргу. (С.	DS CoC)		
	SAT essay	ACT essay					
For admission							
For placement							
For advising							
In place of an application essay							
As a validity check on the application essay							
No college policy as of now							

2011Main Statistical Survey -- (3065,2,1) Kenyon College

Not using essay component		x	
In addition, does your institution use applicants' te 156. Placement:	est scores for p	placement or co	ounseling?
Yes No 157 . Counseling:			
Yes No			

Does your institution use the SAT, SAT Subject Tests or the ACT for **placement only**? If so, please mark the appropriate boxes below:

	PLACEMENT			
	Require	Recommend	Require for some	
158 . SAT				
159 . SAT Subject Tests				
160 . ACT				
161 . SAT or ACT				

- 162. Latest date by which SAT or ACT scores must be received for fall-term admission (MM/DD): (CDS C8E)
- 163 . Latest date by which SAT Subject Tests scores must be received for fall-term admission (MM/DD): (CDS C8E)
- 164 . If necessary, use this space to clarify your test policies (e.g., if tests are recommended for some students, or if tests are not required of some students). Do not include bullets, paragraph breaks, special characters, or other special formatting (CDS C8F) *Maximum number of allowable characters is 500*

**Test Score Submission** (CDS C9): In the following questions, please provide the percent and number of first-time, first-year students enrolled in fall 2010 who submitted national standardized (SAT/ACT) test scores. Include information for ALL *enrolled*, first-time, first-year (freshman) degree-seeking students -- full, or part-time-- who submitted test scores, including students who began studies during summer, international students / nonresident aliens, and students admitted under special arrangements. Do not include partial test scores (e.g., mathematics scores but not critical reading for a category of students) or combine other standardized test results (such as TOEFL) in these items. Do not convert SAT scores to ACT scores and vice versa.

165 . How many first-time, first-year (freshman) degree-seeking students who enrolled in fall 2010 submitted SAT scores? 346

166. What percent of f	irst-time, first-year (freshman) degree-seeking students who enrolled in fall 2010 submitted SAT
scores?	%

- 167. How many first-time, first-year (freshman) degree-seeking students who enrolled in fall 2010 submitted ACT scores? 217
- 168 . What percent of first-time, first-year (freshman) degree-seeking students who enrolled in fall 2010 submitted

ACT scores?

Note: The 25th percentile is the score that 25 percent scored at or below; the 75th percentile score is the one that 25 percent scored at or above. We have provided the data that you submitted last year for reference.

Fall 2010			Fall 2009		
	25th Percentile	75th Percentile	25th Percentile	75th Percentile	
169 . SAT Critical reading			T Critical reading		
170 . SAT Math			T Math		
171 . SAT Writing			T Writing		
172 . SAT Essay			T Essay		
173 . ACT Composite			T Composite		
174 . ACT English			T English		
175 . ACT Math			T Math		
176 . ACT Writing			T Writing		

Percent of first-time, first-year (freshman) students enrolled in fall 2010 with scores in each range:

SAT Critical Reading	SAT Math	SAT Writing

177 . 700-800	%	%	%
178 . 600-699	%	%	%
179 . 500-599	%	%	%
180 . 400-499	%	%	%
181 . 300-399	%	%	%
182 . 200-299	%	%	%
	100%	100%	100%

	ACT Composite	ACT English	ACT Math
183 . 30-36			
	%	%	%
184 . 24-29			
	%	%	%
185 . 18-23			
	%	%	%
186 . 12-17			
	%	%	%
187 . 6-11			
	%	%	%

188 . Below 6			
	%	%	%
	100%	100%	100%

Average Test Scores: Please enter average test scores for all full- and part-time, first-time, first-year (freshman) students enrolling in the fall of 2010, including students who began studies during the summer, international students / nonresident aliens, and students admitted under special arrangements.

Average Test Scores	SAT Critical reading	SAT Math	SAT Writing	ACT Composite Score
189 . 2010 enrolled freshmen				
190 . 2009 enrolled freshmen Last year's data is provided for your reference.				

(CDS C10). Please enter the percent of all degree-seeking, first-time, first-year (freshman) students who had high school class rank within each of the following ranges. "Freshman" includes all full- and part-time, first-year students who enrolled in fall of 2010, including students who began studies during the summer, international students / nonresident aliens, and students admitted under special arrangements. We have provided the data that was submitted last year for your reference.

Note: Please report information just for those students from whom you collected high school class rank information

	Fall 2010	Fall 2009
191 . % in top tenth of high school graduating class	%	%
192. % in top quarter of high school graduating class	%	%

193 . % in top half of high school graduating class	%	%
194. % in bottom half of high school graduating class	%	%
195 . % in bottom quarter of high school graduation class (CDS C10)	%	%
<b>Note:</b> Top half(193) + bottom half(194) = 100%		
196 . % of total first-time, first- year (freshman) students who submitted high school class rank	%	%

197. Were test scores of the following groups of students who provided test score information included in the calculation of SAT and ACT scores for first-time, first-year (freshman) degree-seeking students who enrolled in fall of 2010?

	Yes	No	Not Applicable
All international students	>		
All minority students	>		
All student athletes	>		
All legacy/children of alumni admits	>		
All special admission arrangements			>
All students who began studies in summer 2010			>

(CDS C11). Percentage of all enrolled, degree-seeking, first-time, first-year (freshman) students who had high school grade-point averages within each of the following ranges (using 4.0 scale). Report information only for those students from whom you collected high school GPA.

198 . Percent who had GPA of 3.75 and higher	
	%

199 . Percent who had GPA between 3.50 and 3.74	
	%
200 . Percent who had GPA between 3.25 and 3.49	
	%
201 . Percent who had GPA between 3.00 and 3.24	
	%
202 . Percent who had GPA between 2.50 and 2.99	
	%
203 . Percent who had GPA between 2.00 and 2.49	
	%
204 . Percent who had GPA between 1.00 and 1.99	
	%
205 . Percent who had GPA below 1.00	
	%
	100%

206 . What percent of total, first-time, first-year (freshman) students who enrolled in the fall of 2010 submitted high school GPA? (CDS C12) %

207. What was the average high school GPA of all first-time, first-year (freshman) students who enrolled in the fall of 2010 and submitted GPA? Please state to ONE decimal place. Report information only for those students from whom you collected high school GPA.

207 a. What percent of first-time, first-year fall 2010 students had a GPA between 2.5 and 3.5, inclusive?

207 b. What was the GPA of first-time, first-year fall 2010 students at the 25th and 75th percentile?

	25th	75th
GPA		

## **Application Fee** (CDS C13)

2011Main Statistical Survey (3065,2,1) Kenyon College
208 . Does your institution have an application fee?
> Yes
No No
209 . Amount of application fee: \$
210 . If you have an application fee and online application option, please indicate policy for students who apply online. (CDS C13)
Same fee
Tree
Reduced
211 . Can the fee be waived for applicants with financial need?
> Yes
No No
212 . Is the application fee refundable:
Yes
> No
Application Closing Date (CDS C14) 213 . Does your institution have an application closing date?
213. Does your histitution have an application closing trate:
> Yes
No (rolling)
214 . Application closing date(mm/dd): (Fall) /
215 . Priority date (mm/dd): /
216. Are first-time, first-year students accepted for terms other than the fall? (CDS C15):
Yes
> No
217. Notification to Applicants of Admission Decision Sent (CDS C16) Please mark only one
On a rolling basis beginning (date mm/dd):
By (date mm/dd): /

011Main Staustical Survey (3005,2,1) Kenyon College		
Other:		
218. Reply policy for admitted applicants (CDS C17) Ple	ease mark only one	<u>a</u>
Must reply by (date mm/dd):		
No set date:		
Must reply by May 1 or within weeks if notified therea	nfter	
219 . Deferred admission: <i>(CDS C18)</i> Does your instituti after admission?	ion allow students	s to postpone enrollment
Yes No		
220 . If yes, maximum period of postponement:		
221 . Early admission of high school students: (CDS C19 to enroll as full-time, first-time, first-year (freshman) st		
Yes No		
222. Early Decision Admissions (CDS C21) Does your insyear (freshman) applicants for fall enrollment? (Note: an ednotified of an admission well in advance of the regular notificity if accepted.)	arly decision plan al	llows students to apply early and be
Yes, please continue with the next question.  No, skip to question 230.		
		_
223 . First or only early decision plan closing date (mm/dd)	/	
	/	

Twain Statistical Survey (5003,2,1) Kenyon Conege			
225 . Other early decision plan closing date (mm/dd)	/		
226 . Other early decision plan notification date (mm/dd)	/		
227 . Number of early decision applications received by your institution for fall 2010 entering class			
228 . Number of applicants admitted under early decision plan for fall 2010 entering class			
229 . Number of applicants enrolled under early decision plan for fall 2010 entering class.			
question.  No, skip to question 236.  30b . Is your early action plan a "restrictive" plan under whearly plans?	nich you limit stu	dents from	applying to othe
Yes No			
231 . Early action plan closing date (mm/dd)		/	
232 . Early action plan notification date (mm/dd)		/	
233 . Number of early action applications received by your institution for fall 2010 entering class?			
234 . Number of applicants admitted under early action pla 2010 entering class?	n for fall		
235 . Number of applicants enrolled under early action plan 2010 entering class?	for fall		

# 236 . If SAT Subject Tests are required or recommended, specify which ones:

<u>Test</u>	Required	Recommended
English		
Literature		
History		
US History		
World History		
Mathematics		
Mathematics Level I (formerly Mathematics IC)		
Mathematics Level II (formerly Mathematics IIC)		
Science		
Biology E/M		
Chemistry		
Physics		
Languages		
Chinese with listening		
French		
French with listening		
German		
German with listening		
Spanish		

248. Admission interview is:

249. Off-Campus admissions interviews:
> may be arranged with an admission representative
may not be arranged with an admission representative
are not available
250. Tuition deposit amount \$ 350
251 . Check one:
Tuition deposit is nonrefundable
Tuition deposit is partially refundable
Tuition deposit is refundable (MM/DD) /
252. Amount of housing deposit (CDS C17)
0
253 . Deadline for housing deposit (mm/dd) (CDS C17)
254 . Refundable if student does not enroll?
Yes, in full
Yes, in part
> No
TRANSFER ADMISSION
Fall Applicants
255 .Does your institution enroll transfer students? (CDS D1):
> Yes
No No
(If no, please skip questions 256 to 283 and go to Question 284)
256. If yes, may transfer students earn advanced standing credit by transferring credits earned from course work completed at other colleges/universities?
> Yes
□ No
Provide the number of students who applied, were admitted, and enrolled as degree-seeking transfer students in fall 2010.

 $file: ///O|/Institutional\% 20 Research/Surveys/2010-11/USNews/print\_content. htm (27 of 97) \\ [9/21/2011 11:34:59 AM]$ 

(CDS D2)

2011Main Statistical Survey -- (3065,2,1) Kenyon College

	Applicants	Admitted Applicants	Enrolled Applicants
257 . Men	88	6	4
258 . Women	90	2	1
259 . Total	178	8	5

## **Application for Admission - Transfers**

260 . Indicate terms for which transfers may enroll: (CDS D3)
X Fall Winter X Spring Summer
261 . Must a transfer applicant have a minimum number of credits completed or else must apply as an entering freshman? (CDS D4)
Yes No

262 . If yes, what is the minimum number of credits?

Indicate all items required of transfer students to apply for admission: (CDS D5)

	Required of All	Recommended of All	Recommended of Some	Required of Some	Not required
263 . High school transcript	>				
264 . College transcript(s)	>				
265 . Essay or personal statement	>				
266 . Interview		>			
267 . Standardized test scores	>				

268 . Statement of good standing from prior institution(s)	>		
mstration(s)			

- 269. If a minimum high school grade point average is required of transfer applicants, specify (on a 4.0 scale) (CDS D6):
- 270 . If a minimum college grade point average is required of transfer applicants, specify (on a 4.0 scale) (CDS D7):
- 271 . List any other application requirements specific to transfer applicants. Do not include bullets, paragraph breaks, special characters, or other special formatting : (CDS D8) Maximum number of allowable characters is 500

List application priority, closing, notification, and candidate reply dates for transfer students. If applications are reviewed on a continuous or rolling basis, place a check mark in the "Rolling admission" column. (CDS D9)

	Priority Date	Closing Date	Notification Date	Reply Date	Rolling Admission
272 . Fall (mm/ dd)	/	/	/	/	
273 . Winter (mm/dd)	/	/	/	/	
274 . Spring (mm/dd)	/	/	/	/	
275 . Summer (mm/dd)	/	/	/	/	

27/	D	1	1	. 1 1	1 . 0	(and name
7/h	Lines an onen	admiccion	nolicy if re	enorted anniv	to transfer students?	(( 1)

	Yes
>	No

277 . Describe additional requirements for transfer admission, if applicable. Do not include bullets, paragraph breaks, special characters, or other special formatting. (CDS D11) Maximum number of allowable characters is 500

### **Transfer Credit Policies**

278. Report the lowest grade earned for any course that may be transferred for credit (CDS D12):
279. Maximum number of credits or courses that may be transferred from a two-year institution (CDS D13):
Number Unit credits courses type:
280. Maximum number of credits or courses that may be transferred from a four-year institution (CDS D14):
Number Unit type: credits courses  281 . Minimum number of credits that transfers must complete at your institution to earn an associate degree (CDS)
<ul><li>D15):</li><li>282 . Minimum number of credits that transfers must complete at your institution to earn a bachelor's degree (CDS)</li></ul>
D16): 283 . Describe other transfer credit policies. Do not include bullets, paragraph breaks, special characters, or other special formatting. (CDS D17) Maximum number of allowable characters is 500
Undergraduate Alumni Giving: Please enter information on undergraduate alumni giving, as defined below. As noted, <i>exclude</i> students who earned only graduate degrees and undergraduates who didn't graduate from your institution
What was the number of <u>undergraduate</u> alumni of record at your institution? (Alumni of record are former full- or part- time students with an undergraduate degree from your institution and for whom you have a current address.)
284 . Number of undergraduate alumni of record in 2009-2010? 15,356
285 . Number of undergraduate alumni of record in 2008-2009? (provided for your reference) 15,042
What was the number of <u>undergraduate</u> alumni solicited at least once during the year?
286 . Number of undergraduate alumni of record solicited in 2009-2010? 14,337
287 . Number of undergraduate alumni of record solicited in 2008-2009? (provided for your reference) 14,044
What was the number of <u>undergraduate</u> alumni donors for your institution in the following years? (Alumni donors are alumni with undergraduate degrees from your institution who made one or more gifts for either current operations or capital

file:///O|/Institutional%20Research/Surveys/2010-11/USNews/print\_content.htm (30 of 97) [9/21/2011 11:35:00 AM]

288 . Number of undergraduate alumni donors in 2009-2010? 5,910

expenses during the specified academic year)

289 . Number of undergraduate alumni donors in 2008-2009? (provided for your reference) 5,540

Note: For colleges with graduate schools, the alumni-giving data reported to U.S. News will be different than what was submitted to the Council for Aid to Education in its annual Voluntary Support of Education Survey.

Faculty Salaries 2010 - 2011 Academic Year: Please report salaries for full-time instructional faculty, defined as full time faculty whose regular assignment is instruction. *Include* those on paid leave. *Exclude* administrative officers with titles such as dean, librarian, and registrar, even if they devote time to instruction. *Exclude* non-professorial rank faculty with title of instructor, lecturer or no-rank. *Exclude* faculty on unpaid leave, but *include* visitors who are temporarily replacing them. Full-time salaries other than 9- or 12-month should be converted to an academic year before inclusion. If you are not able to separate fringe benefits from salary, you may indicate the combined figure in the total expenditures column.

Note: These definitions and the line references refer to those found in the annual AAUP survey of faculty compensation. .

Faculty By Contract Length	Number of Faculty (Sec.Ia, b, lines 1-3, Cols 1 & 6)	Salary Expenditures (Sec.Ia,b, lines 1-3, Cols 2 & 7)	Fringe Benefit Expenditures (Sec. IIa,b, Line 12)	Total Expenditures (Salary and Fringe Benefits)
290 . Professor, 9-month	60	\$ 5,668,762	\$ 1,863,333	\$ 7,532,095
291 . Associate professor, 9-month	57	\$ 3,958,370	\$ 1,376,038	\$ 5,334,408
292 . Assistant professor, 9-month	41	\$ 2,433,665	\$ 806,516	\$ 3,240,181
293 . Professor, 12- month		\$	\$	\$
294 . Associate professor, 12-month		\$	\$	\$
295 . Assistant professor, 12-month		\$	\$	\$

(CDS I-1). Please report number of instructional faculty members in each category for Fall 2010. Include faculty who are on your institution's payroll on the census date your institution uses for IPEDS/AAUP. Fall 2009 data is provided for your reference.

The following definition of full-time instructional faculty is used by the American Association of University

Professors (AAUP) in its annual Faculty Compensation Survey (the part-time definitions are not used by AAUP). Instructional faculty is defined as those members of the instructional-research staff whose major regular assignment is instruction, including those with released time for research. Use the chart below to determine inclusions and exclusions:

	Full- time	Part-time
(a) instructional faculty in preclinical and clinical medicine, faculty who are not paid (e.g., those who donate their services or are in the military), or research-only faculty, post-doctoral fellows, or pre-doctoral fellows	Exclude	Include only if they teach one or more non-clinical credit courses
(b) administrative officers with titles such as dean of students, librarian, registrar, coach, and the like, even though they may devote part of their time to classroom instruction and may have faculty status	Exclude	Include if they teach one or more non-clinical credit courses
(c) other administrators/ staff who teach one or more non-clinical credit courses even though they do not have faculty status	Exclude	Include
(d) undergraduate or graduate students who assist in the instruction of courses, but have titles such as teaching assistant, teaching fellow, and the like	Exclude	Exclude
(e) faculty on sabbatical or leave with pay	Include	Exclude
(f) faculty on leave without pay	Exclude	Exclude

(g) replacement faculty for faculty on sabbatical leave or leave with pay	Exclude	Include
---	---------	---------

Full-time instructional faculty employed on a full-time basis for instruction (including those with released time for research)

Part-time instructional faculty: Adjuncts and other instructors being paid solely for part-time classroom instruction. Also includes full-time faculty teaching less than two semesters, three quarters, two trimesters, or two four-month sessions. Employees who are not considered full-time instructional faculty but who teach one or more non-clinical credit courses may be counted as part-time faculty.

*Minority faculty*: includes faculty who designate themselves as Black or African American; American Indian or Alaska Native; Asian; Native Hawaiian or other Pacific Islander; Two or more races; or Hispanic.

Doctorate: includes such degrees as Doctor of Education, Doctor of Juridical Science, Doctor of Public Health, and Doctor of Philosophy in any field such as arts, services, education, engineering, business, or public administration. Also includes terminal degrees formerly designated as "first-professional," including dentistry (DDS or DMD), medicine (MD), optometry (OD), osteopathic medicine (DO), pharmacy (DPharm or BPharm), podiatric medicine (DPM), veterinary medicine (DVM), chiropractic (DC or DCM), law (JD).

*Terminal Master's degree*: a master's degree that is considered the highest degree in a field: example, M. Arch (architecture) and MFA (master of fine arts in art or theatre).

#### **2010 Instructional Faculty Members**

Note: Items 301, 302, 303 and 303a must sum up to item 296	Full time	Part time	Total
296 . Total number of instructional faculty	157	42	199
297 . Total number who are members of minority groups	22	4	26
298 . Total number who are women	67	23	90
299 . Total number who are men	90	19	109
300 . Total number who are non-resident aliens (international)	2	0	2

301 . Total number with doctorate or other terminal degree	156	26	182
302 . Total number whose highest degree is a master's but not a terminal master's	1	16	17
303 . Total number whose highest degree is a bachelor's	0	0	0
303 a. Total number whose highest degree is unknown or other	0	0	0
303 b. Total number in stand-alone graduate professional programs in which faculty teach virtually only graduate-level students	0	0	0
304 . Total number whose highest degree is a Doctorate	142	25	167

## **2009 Instructional Faculty Members**

Note: Items 310, 311, 312 and 312a must sum up to item 305	Full time	Part time	Total
305 . Total number of instructional faculty			
306 . Total number who are members of minority groups			
307 . Total number who are women			
308 . Total number who are men			
309 . Total number who are non-resident aliens (international)			

310 . Total number with doctorate, first professional, or other terminal degree		
311 . Total number whose highest degree is a master's but not a terminal master's		
312 .Total number whose highest degree is a bachelor's		
312 a. Total number whose highest degree is unknown or other.		
312 b. Total number in stand-alone graduate professional programs in which faculty teach virtually only graduate-level students		
313 . Total number whose highest degree is a Doctorate		

Student to Faculty Ratio: (CDS I-2) Report the Fall 2010 ratio of full-time equivalent students (full-time plus 1/3 part time) to full-time equivalent instructional faculty (full time plus 1/3 part time). In the ratio calculations, exclude both faculty and students in stand-alone graduate or professional programs such as medicine, law, veterinary, dentistry, social work, business, or public health in which faculty teach virtually only graduate level students. Do not count undergraduate or graduate student teaching assistants as faculty.

314 . Fall 2010 student to faculty ratio: to 1 (based on students and faculty)

315 . Fall 2009 student to faculty ratio (provided for your reference): to 1

**Undergraduate Class Size (CDS I-3)**: In the table below, please use the following definitions to report information about the size of classes and class sections offered in the Fall 2010 term. Fall 2009 data provided for your reference.

Class Sections: A class section is an organized course offered for credit, identified by discipline and number, meeting at a stated time or times in a classroom or similar setting, and not a subsection such as a laboratory or discussion session. Undergraduate class sections are defined as any sections in which at least one degree-seeking undergraduate student is enrolled for credit. Exclude distance learning classes and noncredit classes and individual instruction such as dissertation or thesis research, music instruction, or one-to-one readings. Exclude students in independent study, co-operative programs, internships, foreign language taped tutor sessions, practicums, and all students in one-on-one classes. Each class section should be counted only once and should not be duplicated because of course catalog cross-listings.

Class Subsections: A class subsection includes any subsection of a course, such as laboratory, recitation, and discussion subsections that are supplementary in nature and are scheduled to meet separately from the lecture portion of the course. Undergraduate subsections are defined as any subsections of courses in which degree-seeking undergraduate students enrolled for credit. As above, exclude noncredit classes and individual instruction such as dissertation or thesis research, music instruction, or one-to-one readings. Each class subsection should be counted only once and should not be duplicated because of cross-listings.

Using the above definitions: Please report for each of the following class-size intervals the number of class sections and class subsections offered in Fall 2010. For example, a lecture class with 800 students who met at another time in 40 separate labs with 20 students should be counted once in the "100+" column in the class section column and 40 times under the "20-29" column of the class subsections table.

Number of Class Sections with Undergraduates Enrolled. Undergraduate Class Size (provide numbers)

### 316. Class Sections:

	2-9	10-19	20-29	30-39	40-49	50-99	100+	Total
2010 Undergraduate Class Sections								
2009 Undergraduate Class Sections								

### 317 . Class Subsections:

	2-9	10-19	20-29	30-39	40-49	50-99	100+	Total
2010 Undergraduate Class Subsections								

## **Graduate Teaching Assistants**

318 . Of the "undergraduate class sections"	' entered above for fall 2010,	how many officially list a	graduate teaching
assistant as the primary instructor? 0			

319 . If you can't provide the number of assistants, please indicate why:
Not applicable - don't use graduate teaching assistants  Not available - don't track use of teaching assistants
320 . Of the "undergraduate class subsections" reported above for fall 2010, how many officially list a graduate teaching assistant as the primary instructor? $0$
321 . If you can't provide a count, please indicate why:
Not applicable - don't use graduate teaching assistants  Not available - don't track use of teaching assistants

### 322. Unique Qualities during the 2010-2011 academic year.

As part of each entry in a much-expanded directory of colleges and universities, U.S. News would like to feature a brief description of the school's mission and unique qualities. Please provide a thoughtful summary of what makes your school special. What are its special strengths and attributes? What is it not? Maximum number of allowable characters is 4000. Please do not include bullets, paragraph breaks, special characters, or other special formatting.

#### **POPULAR MAJORS**

(CDS J) The first table below lists the most popular majors for 2009 graduates as reported to U.S. News during 2010. In the second table below for 2010 Graduates, identify the five majors with the largest percent of bachelor's degrees conferred between July 1, 2009 and June 30, 2010 from your institution by entering the CIP 2010 code next to the name. Then list the percent of students graduating with degrees in those fields. Please visit this link: CIP 2010 codes and check it carefully before entering data. Only five majors can be entered. U.S. News will only accept CIP 2010 codes for questions 323, 324 and 325. For more information on CIP 2010, visit: <a href="http://nces.ed.gov/cipcode/default.aspx?y=55">http://nces.ed.gov/cipcode/default.aspx?y=55</a>

## Question 323:

2009 Graduates			
CIP Major Name	CIP Code Number	Percent of Graduates	
English Language and Literature, General			
International Relations and Affairs			
Economics, General			
Political Science and Government, General			
Psychology, General			

2010 Graduates		
CIP Major Name	CIP Code Number	Percent of Graduates
English Language and Literature, General		

Economics, General	
Psychology, General	
Political Science and Government, General	
History, General	

Note: When reporting majors in Question 324 below, please do not list majors in conjunction with a concentration, emphasis, minor, or subject area. Concentrations, etc., may be reported in question 325.

These two questions use the CIP 2010.

Under the box titled "Majors Available", please click on a subject to highlight the Major category. This will open another box directly below which lists the sub-categories of majors (CIP code numbers with up to 4 digits to the right of the decimal place). The sub-categories are arranged by ascending CIP code number. Highlight a major offered by clicking on it (you may click and drag your mouse to highlight multiple selections). Then, click on the button in the middle column with the arrow pointing to the right. Clicking on this button moves the CIP code number of your selection into the right column titled "Majors Offered". To undo a selection, highlight the CIP code number in the "Majors Offered" column and click on the button with the arrow pointing to the left. There is no limit on the number of majors that can be stored in the "Majors Offered" column. The HTML file will only display the CIP code, not its name. U.S. News will only accept CIP 2010 --same as above, for more information on CIP 2010 visit: <a href="http://nces.ed.gov/ipeds/cipcode/default.aspx?y=55">http://nces.ed.gov/ipeds/cipcode/default.aspx?y=55</a>

### 324. Select majors leading to bachelor's degree:

Majors available	Majors offered

Full list of majors offered(view only)

# 325. Select minors and other miscellaneous programs offered for undergraduates.

Minors offered

Full list of minors offered(view only)

# Academic Offerings and Policies

Special Study Options. (CDS E1) For the following questions, please <u>check</u> each program offered. Then report the percent of 2010 graduating seniors who have participated in these programs during their undergraduate years. Note: you can find definitions of each type of program on the Web site at <u>www.commondataset.org</u>.

Offered?	Participation rate
x	%
ı	1

327 . Cooperative education program		%
328 . Cross-registration		%
329 . Distance learning		
330 . Double major	<b>x</b>	%
331 . Dual enrollment		%
331 . Duai emonment		%
332 . English as a second language (ESL)		%
333 . Exchange student program (domestic)		%
334 . External degree program		%
335 . Honors program	x	%
336 . Independent study	x	%
337 . Internships		%
338 . Liberal arts/career combination	X	%
339 . Student-designed major	X	%

340 . Study abroad	x	
		%
341 . Teacher certificate program		
		%
342 . Weekend college		
		%
343 . Other		
		%

# Undergraduate Academic Programs of Study

Please check each academic program offered and report the percent of 2010 graduating seniors who have participated in these programs during their undergraduate years. To view a list of definitions for this section click <a href="here">here</a>.

	Offered?	Participation rate
344 . First-year Experiences		
		%
345 . Service Learning		
		%
346 . Senior Capstone or Culminating	x	
Academic Experiences		%
347 . Writing in the Disciplines		
		%
348 . Undergraduate Research/Creative	x	
Projects		%
349 . Learning Communities		
		%

Areas in which all or most students are required to complete some course work prior to graduation: (CDS E3) (check

as many as apply)

350 . Arts/fine arts	x	351 . Humanities	x	
352 . Computer literacy		353 . Mathematics		
354 . English (including composition)		355 . Philosophy		
356 . Foreign languages	x	357 . Sciences (biological or physical)	x	
358 . History		359 . Social science	x	
360 . Other Describe:	x			
361 . Check one:				
Minor is required of all for graduation  Minor is required of some for graduation  Minor is not required for graduation  >				
362 . General education/core curriculum is required:				
Yes No				
363 . Physical education is required for graduation	on:			
Yes No Number of units required:  credits courses				
unit:				
364 . Religion/theology is required for graduation:				
Yes No				
Number of units required: unit: credits courses				

# 365. Cooperative education programs offered (check as many as apply)

Agriculture		Home Economics			
Art		Humanities			
Business		Natural Science			
Computer Science		Social/Behavioral Science			
Education		Technologies			
Engineering		Vocational Arts			
Health Professions					
Other Describe:					
366 . Teacher certifications offered (check as many as apply)					
Early Special Education					
Elementary Vo-tech					
Middle/ Junior High  Adult Education					
Secondary Bilingual/ bicultural					
367 . Specify number of specific subject areas	367 . Specify number of specific subject areas in which you offer education certification:				
368 . Qualified undergraduate students may take graduate-level classes at your school:					
Yes					
> No					
369. Check pre-professional programs that are designed specifically as preparation for graduate study (check as many					

 $file: ///O|/Institutional\% 20 Research/Surveys/2010-11/USNews/print\_content. htm (43 of 97) \\ [9/21/2011 11:35:00 AM]$ 

as offered):

Pre-law	x	Pre- dentistry	x
Pre- medicine	x	Pre- theology	x
Pre- veterinary science	x	Pre- optometry	
Pre- pharmacy			
Other	x		

Describe Other. Do not include bullets, paragraph breaks, special characters, or other special formatting. Maximum number of allowable characters is 500

# 370. Check domestic off-campus semester-away (or term-away) study programs (check as many as offered):

Washington Semester (American University)	x	UN Semester	
Sea Semester	x	American Studies Program (Washington, D.C.)	
Los Angeles Film Studies Center		Oak Ridge Science Semester (TN)	x
Washington Center Program		AuSable Institute of Environmental Studies Program (MI)	
Newberry Library Program (IL)	x	New York Arts Program	x
New York Studio Program (AICAD)			
Other Describe:	x		

# 371 . Select schools with which domestic exchange programs are offered.

	Coll	eges		Selected Schools
--	------	------	--	------------------

01	1Main Statistical Survey (3065,2,1) Kenyon College					
	72. Select countries in which study abroad is offered.					
	Countries		Countries Selected			

Countries	Countries Selected

373. With how many businesses, organizations, firms, government agencies, and non-profit agencies does your school have a formal internship agreement or partnership, in which the organization draws interns from your student body on an annual, or semi-annual basis? (Schools should count agreements in which the business, organization, firm, government agency, or non-profit hires at least one undergraduate student per academic year as an intern or to an equivalent position. Organizations that simply recruit on campus, but do not pledge to place at least one undergraduate student into an internship should not be counted).

374. Please list or describe any formal internship agreements or partnerships. Do not include bullets, paragraphs breaks, special characters, or other special formatting. Maximum number of allowable characters is 500

375. List any additional special or unique academic programs not yet noted separated by commas or semi-colons

as appropriate. Do not include bullets, paragraph breaks, special characters, or other special formatting. Maximum number of allowable characters is 500

College Credit and placement options offered during the 2010- 2011 academic year.

	Credit only	Placement only	Credit and/or placement			
376 . College Entrance Examination Board (CEEB) Advanced Placement			>			
377 . College-Level Examination Program (CLEP)						
378 . CLEP subject exams						
379 . Regents College Exams (RCE)						
380 . Home school portfolio						
381 . DANTES subject standardized tests						
382 . School's own challenge exams		>				
383 . Relevant military experience						
384 . Relevant life experience						
385 . International Baccalaureate			>			
386 . Credit/placement offered for CEEB scores of: (check as many as apply)  2 3 3 X 4 X 5						

387. Describe credit and placement programs other than the above and options available, separated by commas or semi-colons as appropriate. Do not include bullets, paragraph breaks, special characters, or other special formatting. Maximum number of allowable characters is 500

## Combined-degree Programs

388. List names of combined-degree programs.

	Combined-degree program #1				
	bombined-degree program Name Engineering-Case Western Reserve School of Engineering				
Combined-degree program #2					
Combined-degree program Name	Engineering-Rensselaer Polytechnic Institute				
Combined-d	egree program #3		'		
Combined-degree program Name	Engineering-Washington University				
Combined-degree program #4					
Combined-degree program Name	Engineering-Sever Institute of Technology				
Combined-degree program #5					
Combined-degree program Name Environmental Studies-Duke University School of the Environment					
Combined-degree program #6					
Combined-degree program Name	Education-Bank Street College of Education				

### Consortia

389. List names of consortia.

Consortium #1					
Consortium Name Five Colleges of					
	Ohio				

Student Activities/Social Organizations/Societies/ offered during the 2010-2011 academic year.

- 390 . Number of social fraternities on campus:
- 391 . Number of fraternities with chapter houses:
- 392 . Number of social sororities on campus:
- 393 . Number of sororities with chapter houses:

*Other Student Characteristics* (CDS F1): Please provide the percentages of first-time, first-year (freshman) degree-seeking students and all degree-seeking undergraduates enrolled in Fall 2010 who fit the following categories.

	First-time, First-year Students (Freshman), Fall 2010	Undergraduates Fall 2010
394. % who are from out of state (exclude international/nonresident aliens)	%	%
395 . % of men who join fraternities	%	%
396 . % of women who join sororities	%	%
397 . % who live in college- owned, operated or affiliated housing	%	%
398 . % who live off campus or commute	%	%
399 . % of students age 25 and older	%	%
400 . Average age of full-time students		
401 . Average age of students (full- and part-time)		

### STUDENT LIFE

Activities Offered (CDS F2) Identify the programs available at your institution by checking the box next to each program name.

402 . Campus Ministries	х	403 . Choral groups	x	404 . Concert band	x

405 . Dance	x	406 . Drama/ theater	x	407 . International Student Organization	x
408 . Jazz band	x	409 . Literary magazine	x	410 . Marching band	
411 . Model UN	x	412 .Music ensembles	x	413 . Musical theater	x
414 . Opera	x	415 . Pep band	x	416 . Student film society	x
417 .Student government	x	418 . Student newspaper	x	419 . Symphony orchestra	x
420 . Television station		421 . Radio station	x	422 . Yearbook	x

# 423 . Total number of registered organizations:

## Student Papers

424. List names of student newspapers.

Student Paper #1					
Student Paper Name Kenyon Collegian (weekly)					
Student Paper URL					

## Athletics:

# 425. Sports Information Director and Department website

Athletic Department Web address:	
Athletic Director name	

Athletic Director phone	(740) 427-5811
Athletic Director email	

### Current Classification Athletic Sanctioning Body

426. The collegiate athletic association that your school belonged to during the 2009-2010 academic year is indicated below. If this is incorrect, please contact your <u>data collector</u> to request a change.

NCAA I	
NCAA II	
NCAA III	>
NAIA	
None of the	
above	

Select the men's and women's sports offered for the current academic year. If athletic scholarships are available for a particular sport, mark the appropriate box.

#### FOR THIS SURVEY:

Intercollegiate sports are those recognized by either the NCAA or NAIA. Athletic scholarships are only available to NCAA Divison I and II and NAIA sports.

Intramural sports are competitive sports played at your institution among other students at your institution.

Club sports are not governed by the NCAA or NAIA, may have separate championships, and/or may have intercollegiate contests. For this survey, athletic scholarships may not be reported for club sports.

Sports and Scholarships					
	Gender	Intercollegiate NCAA or NAIA	Scholarships Available?	Intramural	Club (intercollegiate)
427. Archery	Men				x
	Women				x
428. Badminton	Men				
	Women				

429. Baseball	Men	x		x
	Women			
430. Basketball	Men	x	x	
	Women	x	x	
431. Bowling	Men			
	Women			
432. Cheerleading	Men			
	Women			
433. Crew (Rowing) Heavyweight	Men			
y E	Women			
434. Crew (Rowing) Lightweight	Men			x
	Women			x
435. Cross-country	Men	x		
	Women	x		
436. Curling	Men			
	Women			
437. Equestrian	Men			x
	Women			x
438. Fencing	Men			x
	Women			x
439. Field Hockey	Men			
	Women	x		

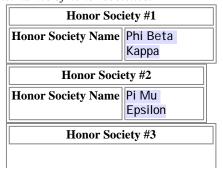
440. Figure Skating	Men			
	Women			
441. Football	Men	x	x	
	Women			
442. Golf	Men	x		
	Women			
443. Gymnastics	Men			
	Women			
444. See Team Handball (question 461)	Men			
	Women			
445. Ice Hockey	Men			x
	Women			x
446. Lacrosse	Men	x		
	Women	x		
447. Lightweight Football	Men		x	
	Women		x	
448. Martial Arts	Men			x
	Women			x
449. Racquetball	Men		x	
	Women		x	
450. Rifle	Men			
	Women			

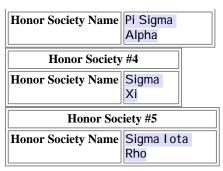
451. Rodeo	Men			
	Women			
452. Rugby	Men			x
	Women			x
453. Sailing	Men			x
	Women			x
454. Skiing: Alpine	Men			
	Women			
455. Skiing: Nordic	Men			
	Women			
456. Soccer	Men	x	x	
	Women	x	x	
457. Softball	Men			
	Women	x		
458. Squash	Men		x	x
	Women		x	x
459. Swimming and Diving	Men	x		
	Women	x		
460. Synchronized Swimming	Men			
-	Women			
461. Team Handball	Men			
	Women			

462. Tennis	Men	x	x	
	Women	x	x	
463. Track and Field (indoor)	Men	x		
	Women	x		
464. Track and Field (outdoor)	Men	x		
	Women	x		
465. Ultimate Frisbee	Men			x
	Women			x
466. Volleyball	Men		x	
	Women	x	x	
467. Water Polo	Men			
	Women			
468. Water Skiing	Men			
	Women			
469. Wrestling	Men			
	Women			

Honor Societies

470. List names of honor societies.





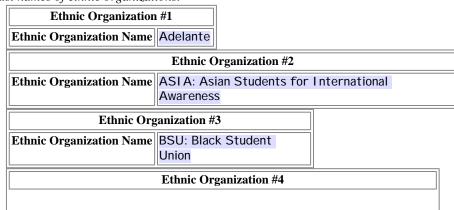
### Religious Organizations

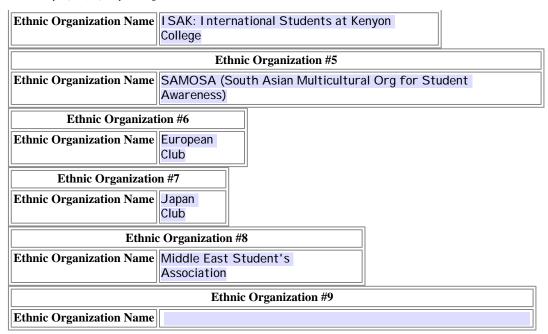
471. List names of religious organizations.



## Ethnic Organizations

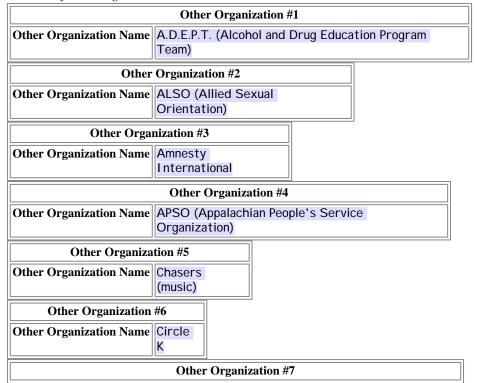
472. List names of ethnic organizations.





#### Other Organizations

### 473. List names of other organizations.



Other Organization Name	College Township Fire Department Student Auxiliary
Other Organ	nization #8
Other Organization Name	Cornerstones (music)
Other Organization	on #9
Other Organization Name	Cycling Club
O	ther Organization #10
Other Organization Name	ECO (Environmental Campus Organization)
Other Organizatio	on #11
Other Organization Name	Fencing Club
Other Orga	nization #12
Other Organization Name	Fifty-six Percent (56%)
	Other Organization #13
Other Organization Name	FLES (Foreign Language in Elementary Schools)
Other Orga	anization #14
Other Organization Name	Fools on the Hill (comedy)
	Other Organization #15
Other Organization Name	GREAT (Gambier Repertory Ensemble Actors Theater)
Other Organ	ization #16
Other Organization Name	Habitat for Humanity
Other Organ	nization #17
Other Organization Name	HI KA literary magazine
Other Orga	anization #18
Other Organization Name	Horn Gallery for the Arts
Other C	Organization #19
Other Organization Name	Horn Gallery Literary Magazine

Other Organization	#20
Other Organization Name	Hotmeals
Other Or	ganization #21
Other Organization Name	Intramural Dodgeball League
Other Organ	ization #22
Other Organization Name	K. C. Mock Trial Team
Other Organization	on #23
Other Organization Name	K.A.C. Heads
Other Org	ganization #24
Other Organization Name	Kenyon College Dance Team
Othe	er Organization #25
Other Organization Name	Kenyon College Dance and Drama Club
Other Or	ganization #26
Other Organization Name	Kenyon College Gospel Choir
Other Org	ganization #27
Other Organization Name	Kenyon College Outing Club
Other Org	ganization #28
Other Organization Name	Kenyon College Republicans
Other Organiz	ation #29
Other Organization Name	Kenyon Democrats
Othe	er Organization #30
Other Organization Name	Kenyon Men for Social Responsibility
Other Organiz	cation #31
Other Organization Name	Kenyon NightCAPS
Other (	Organization #32
Other Organization Name	Kenyon Student Athletes (KSA)

Other Org	anization #33
Other Organization Name	KFS (Kenyon Film Society)
Other Organiz	zation #34
Other Organization Name	Kokosingers (music)
Other Organizat	tion #35
Other Organization Name	Linguistics Club
Other Orga	anization #36
Other Organization Name	Martial Arts Club (KMAC)
Other Organization	n #37
Other Organization Name	Math Club
Other Organiza	ation #38
Other Organization Name	Men's Rugby Club
Other (	Organization #39
Other Organization Name	Model United Nations (KCMUN)
	Other Organization #40
Other Organization Name	MST3Kenyon (Mystery Science Theater 3000)
	Other Organization #41
Other Organization Name	OAPP (Off-Campus Activities in Psychology Program)
Other Organizati	on #42
Other Organization Name	OhioACTION
Other Organiz	ation #43
Other Organization Name	Owl Creek Singers
Other Organizat	ion #44
Other Organization Name	
	Other Organization #45
Other Organization Name	PEAS (People Endorsing Agrarian Sustainability)

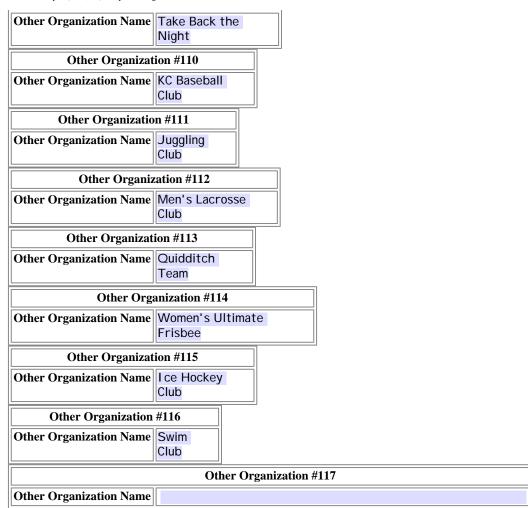
Other Or	ganization #46
Other Organization Name	Persimmons literary magazine
Other Organizati	on #47
Other Organization Name	Poets' Society
Other Organiza	ntion #48
Other Organization Name	Renegade Theater
Other Organiza	ation #49
Other Organization Name	Rolla Dyer Society
Other Organization	n #50
Other Organization Name	Safe Drives
Other Organizatio	n #51
Other Organization Name	Social Board
Other Organiza	ation #52
Other Organization Name	Squash Club of KC
Other Organi	zation #53
Other Organization Name	Student Lectureships
Other Organiz	zation #54
Other Organization Name	Take Back the Night
Other Organiza	tion #55
Other Organization Name	Take Five (music)
Other O	rganization #56
Other Organization Name	The Company (musical theater)
Other Or	ganization #57
Other Organization Name	Two Drink Minimum (comedy)
Other Organiza	

	· .		
Other Organization Name	Ultimate Frisbee		
Other Organia	zation #59		
Other Organization Name	WKCO radio station		
Other Organi	zation #60		
Other Organization Name	Women's Rugby Club		
Ot	her Organization #6	1	
Other Organization Name	BFEC Brown Famil Center	y Envir	onmental
Other Org	anization #62		
Other Organization Name	Crozier Center for Women	r	
Other Orga	nization #63		
Other Organization Name			
0	ther Organization #6	<u> </u>	<u> </u>
Other Organization Name			n Printing
Other Orga	anization #65		
Other Organization Name			
Other Organiz	ation #66	$\overline{1}$	
Other Organization Name			
Other Organiza	tion #67		
Other Organization Name	Kenyon Collegian		
Other Organizat	ion #68		
Other Organization Name	Campus Senate		
Other Organiza	ation #69		
Other Organization Name			
Other Organizat	ion #70	1	
Other Organization Name			

Other Organiza Other Organization Name	HOH #/1
( )ther ( )reenizetion Name	
Other Organization Name	Kenyon
Other Organiz	ration #72
Other Organization Name	Sound Technicians
Other Organiza	ation #73
Other Organization Name	First-year Council
Other Organiza	tion #74
Other Organization Name	Student Council
Other Organ	nization #75
Other Organization Name	Upperclass Committees
Other Organizati	on #76
Other Organization Name	Archery Club
Other Organiza	ntion #77
Other Organization Name	Equestrian Team
Oth	her Organization #78
Other Organization Name	Fun@Snowden (non-alcoholic activities)
Other Organizatio	on #79
Other Organization Name	Gaming Club
Other Organizat	tion #80
Other Organization Name	Sand Volleyball
Other Organizatio	on #81
Other Organization Name	Sailing Club
Other Or	ganization #82
Other Organization Name	Alpha Delta Phi (fraternity)
	·
Other Org	panization #83

Other Organization Name	Beta Theta Pi (fraternity)
Other O	Organization #84
Other Organization Name	Delta Kappa Epsilon (fraternity)
Other Organi	zation #85
Other Organization Name	Delta Phi (fraternity)
Other Ors	ganization #86
Other Organization Name	
Other Org	ganization #87
Other Organization Name	Phi Kappa Sigma (fraternity)
Other Organ	nization #88
Other Organization Name	Psi Upsilon (fraternity)
Other Org	anization #89
Other Organization Name	Epsilon Delta Mu (sorority)
Other Organizati	on #90
Other Organization Name	NIA (sorority)
Other Organization	on #91
Other Organization Name	Theta Delta Pi
Other Organization	on #92
Other Organization Name	Zeta Alpha Pi
Other Organization	#93
Other Organization Name	Art Club
Other Organizatio	on #94
Other Organization Name	Craft Center
Other Organization #	95
Other Organization Name	

Other Organization Name | American Chemical Society Other Organization #97 Other Organization Name Discrimination Advisors Other Organization #98 Other Organization Name German Club Other Organization #99 Other Organization Name | Motown Band/Detroit Groove Other Organization #100 Other Organization Name Business & Finance Committee Other Organization #101 Other Organization Name Kenyon Democrats Other Organization #102 Other Organization Name OAPP Other Organization #103 Other Organization Name Philander's Phebruary Phling Other Organization #104 Other Organization Name Russian Club Other Organization #105 Other Organization Name Focus Anthro Other Organization #106 Other Organization Name Beer and Sex Other Organization #107 Other Organization Name | Cooking Club Other Organization #108 Other Organization Name KC Meds Other Organization #109



### **Popular Campus Events**

474. List names of popular campus events.

Popular Campus Event #1		
Popular Campus Event Name Summer Sendoff		
	Popular Campus Even	nt #2
Popular Campus Event Name	Philander's Phling (mevent)	nultiday mid-winter social
Popular Campus	Event #3	
<b>Popular Campus Event Name</b>	Battle of the Bands	
Popular Campus Eve	nt #4	-

Popular Campus Event Name	Service Fair
Popular Campi	us Event #5
Popular Campus Event Name	Community Service Day
Popular Campus Eve	nt #6
Popular Campus Event Name	Greek Week
Popular Campus	Event #7
Popular Campus Event Name	Dessert Iron Chef
Popular Campus	s Event #8
Popular Campus Event Name	Take Back The Night
	Popular Campus Event #9
Popular Campus Event Name	Gay, Lesbian, Bisexual, Transgender Awareness Month
Popular Campus Event #10	
Popular Campus Event Name	Asia History Month
Popular Campus	s Event #11
Popular Campus Event Name	Latino Hispanic Month
Popular Campus Event #	12
<b>Popular Campus Event Name</b>	Diwali
Popular Campus E	Event #13
<b>Popular Campus Event Name</b>	Chinese New Year
Popular Campus Even	ıt #14
Popular Campus Event Name	Global Cafe
Popular Campus	Event #15
Popular Campus Event Name	Martin L. King Week
	Popular Campus Event #16
Popular Campus Event Name	Concerts, dance recitals, films, lectures, plays, poetry readings

The religion listed in 475i can only be changed by updating Q9. If your school's religious affiliation appears in both 475i and one of either 475a thru 475f, then only fill out the percentage of students with that religious preference in question 475i. Only one religion can be listed in 475j. (Percentages must equal 100% to be saved). Note. Only answer the religious preference question if it's based on a survey of students.

a.Catholic	%	g.claim no religious preference	%
b.Protestant	%	h.don't know	%
c.Jewish	%	i.Religious affiliation (Q.9)	%
d.Muslim	%	j.Other	%
e.Hindu	%	k.All other	%
f.Buddhist	%		
			100%

476 . **Overlap schools:** List up to five institutions that generally have the biggest overlaps (in terms of number of applicants) with your institution's applicant pool. Please use the alphabetical listing of colleges and universities on the left hand side of the grid. Select up to five institutions, then use the right arrow to move those schools to Overlap column. To remove a school from the right side of the grid, click on its name and hit the left arrow to move them back.

List of Colleges	Selected Overlap Colleges

year. [(check a	ill that apply)]		
477 . Army RO	TC is [CDS-F.	3]:	
Offered on	campus		
Offered at	cooperating inst	itution. Name	
> Not offered	i		
478 . Navy RO	TC is [CDS-F3	3]:	
Offered on	campus		
Offered at	cooperating inst	itution. Name	
> Not offered	1		
479 . Air Force		S-F3]:	
Offered on			
Offered at	cooperating inst	itution. Name	
> Not offered	1		
Tiot offered			
HOUSING off	fered during th	e 2010- 2011 acc	ndemic year.
480 . Institutio	n offers housin	g:	
> Yes			
No			
			r -affiliated housing available for undergraduates at your institution and
specify percent	tages living in e	each type (CDS F	(4). Exclude students not living in these housing types from percentages.
	Check if	Percentages	
	Offered	living in	
		each type	
		during the 2010- 2011	
		academic	
		year	
481 Coed	<u> </u>		

dorms

Tiviani Statisticai Sui ve	y (3003,2,1) Renyon	C
482 . Women's dorms	x	%
483 . Men's dorms		%
484 . Sorority housing		%
485 . Fraternity housing	X	%
486 . Apartments for married students		%
487 . Apartment for single students	x	%
488 . Special housing for disabled students	x	%
489 . Special housing for international students		%
490 . Cooperative housing		%
491 . Theme housing		%
492 . Wellness housing		%

493 . Other housing options	X	%
		100%

494 . Describe the Other school-owned/-operated/-affiliated types in question 493:

495. If question 480 was answered 'yes', provide the total number of college-owned, -operated, or -affiliated housing units (rooms, apartments, houses) available for undergraduates at your institution

and the number of undergraduates that can be accommodated in those units

496 . Percentage of college-owned, operated or affiliated housing units that are (percentages must equal 100%):

Singles	%
Doubles	%
Triples/Suites	%
Apartments	%
Other	%
	100%

497. If question 480 was answered yes, how many college-owned, -operated or -affiliated housing buildings does your institution have? Number of buildings

498. Average percentage of students on campus during weekends:

% not greater than 100%

499 . Are students required	to live in school-owned, -operated, or -affiliated housing?
Yes	No
Freshman year	
Sophomore year >	
Junior year	
Senior year	
500 . Campus housing is av	railable for all unmarried students regardless of year:
Yes No If No, explain: (Limit 500 c	haracters)
501 . School provides assist	tance in locating off-campus housing if on-campus housing is not available:
Yes No	
Computers/Facilities/Servi	ices offered during the 2010- 2011 academic year.
502 . Is every student requi	red to take a computer course?
Yes No	
503 . Is every student requi	red to lease or own a computer?
Yes No	
504 . What is the recommer	nded computer operating system on campus(choose one):
Mac Microsoft Windows	

2011Main Statistical Survey (3065,2,1) Kenyon College
> Other
505 . URL for information about computer/hardware requirements for students: https://
lbis.kenyon.edu/snap
506 . Total number of computers available to all students:
507 . Does your school provide Internet access for all students?
Yes No
508. Does your school provide e-mail services/accounts for all students?
Yes No
509 . Are students web pages permitted?
Yes No
510 . Is there online registration for classes?
Yes No
511 . Computer equipment/network access for student use is provided in: (check all that apply)
X Computer Center/Labs  Residence Halls
x Library
Student Center
Information Technology
512 . Number of open, wired network connections available to students:
a. In the library(excluding computer labs):
b. In classrooms:
c. In computer labs:

d. Elsewhere in the school/university:	
513 . What percent of college-owned-operated or -affiliated h	nousing units are wired for high speed Internet access
%	
514 . Does the school/university have a wireless network?	
Yes No Yes, please continue with the next question. No, please skip to question 517.	
515 . If you have a wireless network, please indicate in which (Please check all that apply.)	a areas in the school your wireless network is available.
In some of the libraries (excluding computer labs)	
In all the libraries	X
In some classrooms	
In all the classrooms	X
In computer labs	X
In administrative/faculty offices and work areas	x
In some of college-owned, -operated, or -affiliated housing	
In all college-owned, -operated, or -affiliated housing	x
In all school buildings and on all school property	x
516 . If you have a wireless network, please indicate the total	approximate number of simultaneous users that can
be accommodated in the college/university.	
517. Which educational software, if any, does your institutio	n use? Please select all that apply.
Blackboard Desire2Learn	

E-College  X Google Education Apps  X Moodle  Sakai  None  Other
518 . Describe all other computer facilities/services. Do not include bullets, paragraph breaks, special characters, or other special formatting. Maximum number of allowable characters is 500
Library resources/facilities offered during the 2010-2011 academic year.
519 . School has a library on campus:
➤ Yes  No  S20 . Library Official's name:
Title:
E-mail:
Report the number of holdings at the end of fiscal year 2010 for questions 521-525. Refer to the Academic Libraries Survey, "Library Collections, FY 2010" items 400-404, column 2 for corresponding equivalents.
521 . Books, serial backfiles, and other material including government documents (line 400):
522 . Current serial titles (line 404):
523 . Microforms (line 402):
524 . Audiovisual materials (line 403):
525 . E-books(line 401):
526 . School is a member of library consortium(s):

2011Main Statistical Survey (3065,2,1) Kenyon College
Yes No
527 . List additional library facilities/collections separated by commas and semi-colons as appropriate. Do not include bullets, paragraph breaks, special characters, or other special formatting. Maximum number of allowable characters is 500
528. List museums and other special academic buildings/equipment on campus, specifying type separated by commas and semi-colons as appropriate. Do not include bullets, paragraph breaks, special characters, or other special formatting. Maximum number of allowable characters is 500
Regulations/rules in effect during the 2010- 2011 academic year.  529 . All students may have cars on campus:
Yes No
If No, specify: Maximum number of allowable characters is 500
530 . Number of university-owned or operated parking spaces available for student use:
531 . Percentage of all students who have cars on campus:
532 . Alcohol is permitted on campus to students of legal age:
<ul> <li>Yes</li> <li>No</li> <li>533 . If Yes, indicate whether additional restrictions apply:</li> <li>Yes</li> <li>No</li> <li>Explain. (Maximum number of allowable characters is 500)</li> </ul>

534 . Check ot	ther policies and rules applicable to your institution:
Permission	required for student marriages
Class atten	dance mandatory
X Class atten	dance policies set by individual instructors
Dress/hair	code
<b>X</b> Honor cod	e
<b>X</b> Hazing pro	phibited Programme Control of the Co
<b>X</b> Smoking p	prohibited
Other:	
	ance mandatory for certain services or events? If so, indicate how often students are required to attend. Is not mandatory, please leave the field blank.
	How often
Chapel	
Convocations	
Assemblies	
Other	
Student Empl	oyment offered during the 2010- 2011 academic year.
-	t include Work-Study in this section.
536 . Institutio	onal employment is available:
> Yes No	

 $file: ///O|/Institutional\% 20 Research/Surveys/2010-11/USNews/print\_content. htm~(76~of~97)~[9/21/2011~11:35:00~AM]$ 

537 . Percentage of full-time undergraduates who work on campus during 2010-2011 academic year:

543 . Number of completed self-identified LD applications received for the 2010-2011 academic year:
544 . Number of self-identified LD applicants offered admission for the 2010-2011 academic year:
545 . Number of self-identified LD applicants offered admission who enrolled for the 2010-2011 academic
year:
546 . Total number of undergraduate students in LD program or receiving services for the 2010-2011 academic
year:
547 . LD program limited to specific number of students?:
Yes
> No
If yes, specify number:
Admissions
548 . Application closing deadline for LD program (mm/dd):
549 . Do students complete a separate application for admissions?
Yes
> No
550 . Are students simultaneously accepted to the institution and the LD program?
> Yes
□ No
551 . Does a member of the LD program sit on the admissions committee?
Yes
> No
552 . Are high school math waivers accepted?
Yes

> No			
553 . Are high school foreign language waivers acce	epted?		
Yes No			
554 . Check applicable admissions test requirements	for LD students:		
<b>X</b> Admissions test requirements for LD students are the	e same as for other students.		
OR SAT Test is not required	required. Minimum scores: Verbal:	Math:	Combined:
ACT is not required	required. Minimum scores: English:	Math:	Composite:
Diagnostic test(s) are			
Required recommended not required			
555. Child Study Team report required if student is class	sified		
Yes No			
Other:			
556 . Personal interview is: (check one)			
Required Recommended Not required			
557 . Essay is required:			
> Yes			

2011Main Statistical Survey (3065,2,1) Kenyon College
No  If You may it be typed.
If Yes, may it be typed:
> Yes
No No
558 . GED certification is accepted:
Yes
No No
559 . Minimum class rank accepted:
560 . Minimum letter grade average accepted:
561 . Specify any admissions requirements for LD students that may be waived on individual basis. <i>Maximum number of allowable characters is 500</i>
LD Services
562. LD services are available to students who are (check as many that apply):
<b>x</b> Freshmen
X Sophomores
X Juniors
X Seniors
563. Please select counseling services that are offered to LD students and list how often they meet, per academic year:
X Academic: times per academic year
Psychological: times per academic year
Student support groups: times per academic year
Vocational times per academic year
564. Check services available to all LD students: (check all that apply)
Diagnostic Testing Service Remedial English
Early Syllabus Remedial Math

Exam on tape or computer	x	Remedial Reading			
Extended Time for Tests	x	Special bookstore section			
Learning Center		Substitution of courses			
		Take home exam			
Note-taking Services	x	Tape Recorders	x		
		Texts on tape	x		
Oral Tests		Tutors	x		
Other Special Classes		Typist/Scribe			
Other testing accommodations	x	Untimed Tests			
Priority registration	x	Videotaped Classes			
Priority seating	Waiver of foreign language degree requirement				
Proofreading services		Waiver of math degree requirement			
Readers	X	Other	X		
Reading Machines X					
565 . Is there an advisor/advocate from the LD program available to students?  Yes No  No  Set a. If yes, how often does the advisor/advocate meet with faculty? times per month					
565 b. If question 565 is yes, how often does the advisor/advocate meet with student? times per month					
LD Student Tutoring					
566 . Is individual tutoring available?					
Yes No					

 $file: ///O|/Institutional\% 20 Research/Surveys/2010-11/USNews/print\_content. htm (81 of 97) \\ [9/21/2011 11:35:00 AM]$ 

567. If yes, how often is individual tutoring available? (choose one)

11Main Statistical Survey (3065,2,	1) Kenyon College		
As needed			
Daily			
> Weekly			
Twice per month			
Monthly			
568 . Other tutorial option	ns that are avai	lable to LD st	adents. Check all that are available by setting:
Tutorial area	individual	group	
Time management	x		
Organizational skills	x		
Learning Strategies	x		
Content area			
Writing labs		x	
Math labs		x	
Study skills	x		
569 . Credit toward degre	ee is given for r	emedial cours	es taken:
Yes No No Yes No No Additional time giv Yes No			
572 . Are there any additi	ional costs for l	LD program/s	ervices:
Yes			
<code>▶</code> No Extra cost: \$	per		
	r		
573 . Number of staff per	sons (excludin	g graduate stu	dents and peer tutors) available to work with LD students:
Full-time: Part-ti	ime:		

Phone: (740) 427-5453

E-mail:

Title:

585. Comments on any areas not covered above that would describe your LD program or its requirements. *Maximum number of allowable characters is 500:* 

## International Applicant Information for the 2010- 2011 academic year.

586. Indicate test requirements for undergraduate international applicants whose native language is not English, and specify the minimum score that is acceptable for each .

	Require	Require for some	Recommend	Considered if submitted
TOEFL				
Paper	>			
Internet-based	>			
Michigan Test				
SAT	>			
SAT Subject				
ACT	>			

587 . TOEFL may be submitted in place of SAT or ACT

>	Yes
	No

588. Minimum Required Test Scores

Test	Score
TOEFL	,
Paper	
Internet-based	
Michigan Test	
SAT	,
Critical Reading	
Math	
Writing	
Combined	
ACT	
English	
Math	
Writing	

1Main Statistical Survey (	3065,2,1) Kenyon College	
Composite		
589 . Average TOE	FL score: Paper:	Internet-based:
590 . If SAT/ACT/S	SAT Subject Tests are rec	equired, check correct statement:
> SAT/ACT/SAT	Γ Subject Tests may repla	lace TOEFL/Michigan Test
	gan Test also must be tak	
	osit (in addition to tuition	on/room deposits required of all students) is required of international applicants:
Yes		
> No	C	mortion LampPointer
Yes	form is required of intern	панопат аррпсантя:
> No		
<u> </u>		
_	cation form is required of	f international applicants:
Yes		
> No		
594 . Application cl	osing date for internation	onal applicants (mm/dd):
Fall enrollment (dat	e mm/dd) /	or on a rolling basis beginning (date mm/dd)
Winter enrollment (	date mm/dd) /	or on a rolling basis beginning (date mm/dd)
Spring enrollment (	date mm/dd) /	or on a rolling basis beginning (date mm/dd)
Summer enrollment	(date mm/dd) /	or on a rolling basis beginning (date mm/dd)
595 . Number of for	eign countries represente	ted by degree-seeking undergraduate nonresident aliens (Fall 2010):
596 . List up to six o	countries most often repr	resented:
1. China		
2. I ndia 3. Germany		
4. Hong Kong		
5. Japan 6. Mexico		
o. Mexico		
597 . Special service	es offered for internation	nal applicants: (check all that apply)
English lab		
International st	udent center	
<b>X</b> Special counse	lors/advisors	

ESL program/classes
X Host family program
x Special orientation
Other
598 . International student contact:
Name:
Title:
Phone: (740) 427-5637
E-mail:
URL for additional international applicant information:
Guidance Facilities/Student Services/Campus Security offered during the 2010- 2011 academic year.
599 . Check remedial learning services offered: (check all that apply)
Math
Reading
X Study skills
Writing
Other
600 . Check additional services offered: (check all that apply)
Day care
<b>X</b> Health insurance
X Health service
Nonremedial tutoring
X Placement service
<b>X</b> Women's Center
Other
601 . Check counseling services offered: (check all that apply)
<b>X</b> Academic
x Birth control

2011Main Statistical Survey (3065,2,1) Kenyon College
<b>X</b> Career
Military
X Minority student
Older student
<b>x</b> Personal
<b>x</b> Psychological
<b>x</b> Religious
Veteran student
Other
<u>x</u>
602 . Check services available in career placement center: (check all that apply)
X Alumni network
X Career/job search classes
Co-op education
X Interest inventory
<b>X</b> Internships
X Interview training
X On-campus job interviews
<b>x</b> Resume assistance
Other
x
603 . Check special programs offered for physically disabled students: (check all that apply)
X Adaptive equipment
Braille services
Interpreters for hearing-impaired
X Note-taking services
<b>x</b> Reader services
x Special housing
<b>x</b> Special transportation
<b>X</b> Talking books
X Tape recorders
<b>X</b> Tutors
Other

604 . Specify percentage of campus that is accessible to physically disabled students:
605 . OR check term that best describes accessibility of campus to physically disabled students:
Fully Partially Mostly Not at all
606 . Check campus safety and security services offered:
<ul> <li>X 24-hour emergency telephones</li> <li>X 24-hour foot and vehicle patrols</li> <li>X Controlled dormitory access (key, security card, etc)</li> <li>X Late night transport/escort service</li> <li>X Lighted pathways/sidewalks</li> <li>X Student patrols</li> <li>Graduate Career Data for a recent typical graduating class or from a recent survey of alumni.</li> </ul>
607 . Percentages of graduates who pursue further graduate school study:
continue immediately %
continue within one year %
continue within five years %
% continue within years
608 . Of all graduates who pursue further study, what percentages pursue further study in the following fields:
Business: %
Law: %
Medicine: %
Dentistry: %
Engineering: %
Theology: %
Education: %
Graduate arts and sciences: %

609 . Select names of graduate schools most often selected by your recent graduates.

Selected Graduate Schools

Full list of graduate schools (view only)

610 . Percentage of graduates who enter job market in field related to major:

within six months of graduation: %

within one year of graduation: %

within two years of graduation:

of allowable characters is 150.

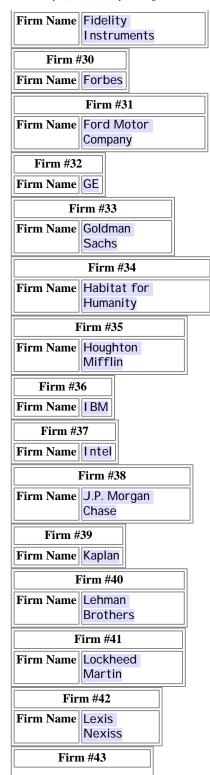
611 . List up to three of your institution's most prominent alumni/ae along with their titles or fields of endeavor. Maximum number

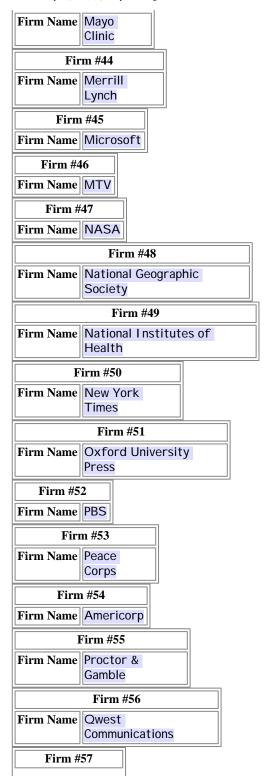
Firms that hire graduates

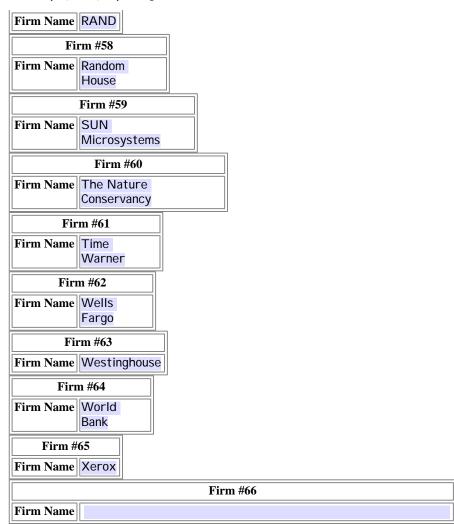
612. List names of firms that hire graduates.

st mannes of min	is that fifte graduates.
Firm #1	
Firm Name	3M
Firm	n #2
Firm Name	Abbott Labs
Firm #3	
Firm Name	ABC
Fir	rm #4
Firm Name	Adobe Systems
Firm #5	5
Firm Name	Aetna
Firm #	#6
Firm Name	Allstate
F	irm #7
Firm Name	American Airlines
Firm #8	3
Firm Name	AT&T
Firm #9	
Firm Name	AOL
Fir	rm #10
Firm Name	Bank of America
Fir	rm #11
Firm Name	Barnes & Noble
	Firm #12
Firm Name	Blue Cross & Blue
	Shield
Firn	n #13
	Boston Globe
	Firm #14
	Brown Brothers
	Harriman









## Accreditation of school and programs during the 2010- 2011 academic year.

613. Check regional or national agencies that accredit your institution.

NEASC (New England Assn. of Schools and Colleges)
MSACS (Middle States Assn. of Colleges and Schools)
X NCACS (North Central Assn. of Colleges and Schools)
NWCCU (Northwest Comm. of Schools and Colleges)
SACS (Southern Assn. of Colleges and Schools)
WASC (Western Assn. of Schools and Colleges)
ACCSCT (Accrediting Comm. for Career Schools/Colleges of Technology)

614. Select accrediting groups or associations that professionally accredit your undergraduate programs. Scroll to the right to make	
and view your selections.	

Accreditation List		Accreditation List Selected
Invironment/Transportation during the 2010- 2011 academic year.	,	
15. Calcarda ancien forma di dada maio in a CHC at data ancien		

## E

615 . Select the region from which the majority of U.S. students come:	
Northeast Southwest Midwest West Central Plains Northwest Southeast	
> Middle Atlantic 616 . Campus size: acres	
617 . Check one:	
Campus is within one mile of city/town  Campus is more than one mile from city/town	

618 . City/town where school is located:

Population:

619 . Major city closest to school:
Population:
Distance from campus (miles):
620. City where nearest international or other major airport used by your students is located:
Distance of airport from campus (miles):
Distance of airport from campus (innes).
621 . City/town where nearest other airport used by your students is located:
Distance of airport from campus (miles):
622 . City/town where passenger train service (e.g., Amtrak) used by your students is located:
Distance of station from campus (miles):
623 . City/town where passenger bus service (e.g., Greyhound, Trailways) used by your students is located:
Distance of station from campus (miles):
624 . Public transportation (municipal bus/trolley, subway, commuter rail) serves campus:
Yes No
625 . College/university operates transportation to:
Social Media
Please provide the main link, if any, for your institution's official presence on the following sites:
626 . Facebook: http://www.facebook.com/kenyoncollege
627 . Twitter: http://twitter.com/kenyoncollege
628 . LinkedIn: http://www.linkedin.com/company/kenyon-college
Required
> Recommended

2011Main Statistical Survey (3065,2,1) Kenyon College	
Neither required/recommended	
> Yes	
No	