America's Best College 2008 Main Statistical Survey

### U.S. News & World Report

Kenyon College (3065, 2, 1) 04/28/2008

SURVEY DEADLINE APRIL 14, 2008
!!!!!!!IMPORTANT: PLEASE READ BEFORE PROCEEDING!!!!!!!!

Please use Internet Explorer to complete the survey.

If you have any questions, please contact the researcher assigned to your school, Matthew Sourwine, at (202) 955-2340 or via e-mail.

0. Survey Contacts-Whom should we notify when the survey is available to be completed?

The contacts below receive all communication (URL for the survey, passwords, user names, etc.) from U.S. News regarding this survey for your institution for our online data collection for America's Best Colleges. Please review and update as necessary. Each contact must have a valid email address. If a contact is no longer valid, please delete it.

Name:		
Job Title:		
E-Mail:		
Phone:	(740) 427-5703	extension:
Fax:	(740) 427-5824	
Name:		
Job Title:		
E-Mail:		
Phone:	(740) 427-5632	extension:
Fax:	(740) 427-5824	

**General Information** (CDS A1): If any of the general information is incorrect, please enter the correct information. Note that cross-references to Common Data Set items appear in parentheses as (CDS xx), next to our questions. Questions 1-8, 28, 30, 31 and 32 are not able to be updated online. If the responses to any of these questions need to be updated, please copy or print the affected questions, mark your corrections, and fax the changes to **Matthew Sourwine**, at 202-955-2263. Please be sure to include your institution name and user name code on your fax.

<ol> <li>Nam univers</li> </ol>	e of college ity:		Kenyon College		
2. Mail address		Ransom Hall			
3. City:	Gambier				
4. State:	Ohio				
5. Zip:	43022- 9623	Internation applicable	1 \		
6. Main phone:	(74 500	0) 427- 00	International Pl applicable):	none (If	

7. Source of institutional control(CDS A2) Please CHECK the one best response:

file:///O|/Institutional% 20Research/Surveys/2007-08/AAAsurveys0708website/USNews2007-08.htm (1 of 73) [6/30/2010 11:56:15 AM]

Public Private Proprietary  8. In what year was your institution founded? 1824
9. Religious Affiliation (please specify, if no religious affiliation, leave blank) Episcopal nondenominational
10. Which of the following best describes the campus setting of your institution? Please CHECK the one best response:
Major city City Suburban  Rural  11. Academic Year Calendar (CDS A4)Which of the following best describes your institution's academic year calendar?  Please CHECK the one best response:  Semester Quarter Trimester  4-1-4 Continuous Other(please describe)
12. Degrees Offered by your Institution (CDS A5): Which of the following degrees does your institution grant? Please CHECK all that apply:
Master's   Doctoral   Certificate   Diploma   Associate   Terminal Associate   Post-bachelor's certificate   Pirst professional   First professional certificate   First professional   Certificate   Certificate
13. President's name: Dr. S. Georgia Nugent 14. Phone: (740) 427-5111 15. Fax: (740) 427-2335 16. Email: nugent@kenyon.edu
17. Public Relations Contacts:
Name: Shawn Presley
Email: presleys
Phone: (740) 427-5592
Name:

2008Main Statistical Survey -- (3065,2,1) Kenyon College

2008Main Statistical Survey -- (3065,2,1) Kenyon College Email: Phone: Respondent information. Who is completing this survey? 18. Name: Beverly Actis 19. Title: assistant to the director of institutional information 20. Telephone: (740) 427-5703 ext. International Telephone (If applicable): 21. Fax: (740) 427-5824 22. E-mail: actisb@kenyon.edu 23. Director of Admissions: Jennifer Delahunty 24. Admissions office mailing address: Admissions Office, Ransom Hall 25. City: Gambier 26. State: Ohio 27. Zip: 43022 (740) 427-28. Admissions phone 5776 number: 29. Admissions fax number: (740) 427-5770 30. Admissions E-mail admissions@kenyon. address: 31. WWW home page http://www.kenyon. address: edu 32. Is there a separate URL application site on the Internet? If so, please specify: 33. Do you accept electronic applications on a diskette? Yes 34. Do you accept electronic applications sent via E-mail? Yes > No 35. Do you accept electronic applications through the World Wide Web? > Yes No

**2007 Fall Enrollment** (CDS B1): Please enter the number of students enrolled at your institution as of Oct. 15, 2007 (or your institution's official fall reporting date for IPEDS). The 2006 Fall Enrollment grid is included for your reference.

Important Data Entry Notice for questions 36 thru 51

In order for your data to be saved, the numbers in each section must add up correctly. Please enter zeroes where appropriate.

The totals for each section (undergraduates, first professional, and graduates) must be completed if any of the fields preceding the total fields are used.

If there are entries in questions 36, 37, or 38, questions 39, 41, 49, and 51 must also be completed or the ALL of the data that you have entered will not be able to be saved and will be deleted.

If there are entries in questions 42 or 43, questions 44, 50, and 51 must also be completed or ALL of the data that you have entered will not be able to be saved and will be deleted.

If there are entries in questions 45, 46, or 47 questions 48, 50, and 51 must also be completed or ALL of the data that you have entered will not be able to be saved and will be deleted.

Question 51 must be the sum of questions 49 + 50 or ALL of the data that you have entered will not be able to be saved and will be deleted.

Last, in all cases questions 49 and 51 must be completed in order to submit the survey.

	2007 Full-Time Enrollment		2007 Pa Enrol	rt-Time lment
Undergraduates	Men	Women	Men	Women
36 . Degree- seeking, first- time freshmen	209	249	0	0
37 . Other first- year, degree- seeking	0	0	0	0
38 . All other degree- seeking	585	610	0	0
39 . Total degree- seeking (Sum of 36 +37+38)	794	859	0	0
40 . All other undergraduates enrolled in credit courses			2	8
41 . Total undergraduates (Sum of 39+40)	794	859	2	8
First-Professional	Men	Women	Men	Women
42 . First-time, first- professional students				
43 . All other first- professionals				
44 . Total first- professional (Sum of 42+43)				
Graduate	Men	Women	Men	Women
45 . Degree- seeking, first-time				
46 . All other degree- seeking				
47 . All other graduates enrolled in credit courses				

48 . Total graduate (Sum of 45+46 +47)				
--	--	--	--	--

- 49 . Total 2007 enrollment, all undergraduates 1,663
- 50 . Total 2007 enrollment, all graduate and professional students  ${\color{olive} \textbf{0}}$
- 51 . GRAND TOTAL sum of (49+50) 2007 Enrollment

Last year's enrollment data is provided for your reference.

	2006 Full-Ti	ne Enrollment	2006 Part-Time Enrollment	
Undergraduates	Men	Women	Men	Women
52 . Degree-seeking, first- time freshmen				
53 . Other first-year, degree- seeking				
54 . All other degree- seeking				
<b>55</b> . <i>Total degree-seeking</i> (Sum of 52+53+54)				
56 . All other undergraduates enrolled in credit courses				
<b>57</b> . <i>Total undergraduate</i> (Sum of 55+56)				
First-Professional	Men	Women	Men	Women
58 . First-time, first- professional students				
59 . All other first- professionals				
<b>60</b> . <i>Total First- Professional</i> (Sum of 58+59)				
Graduate	Men	Women	Men	Women
61 . Degree-seeking, first-time				
62 . All other degree- seeking				
63 . All other graduates enrolled in credit courses				
<b>64</b> . <i>Total Graduate</i> (Sum of 61 +62+63)				

65 . Total 2006 enrollment of undergraduates :

66 . Total 2006 enrollment, all graduate and professional students :

67 . GRAND TOTAL (Sum of 65+66) 2006 Enrollment :

Enrollment by Racial & Ethnic Category (CDS B2) Please provide the number of degree-seeking undergraduate students in each racial or ethnic category, as reported on the IPEDS Fall Enrollment Survey 2007 as of Oct. 15 2007 (or your institution's official fall reporting date).

Note: Degree seeking undergraduates (2nd column) should include the degree seeking, first-time, first year students in column one.

	Degree-seeking first-time, first year students	Degree-seeking Undergraduates
68 . Non-resident aliens		
69 . Black, non-Hispanic		
70 . American Indian or Alaskan Native		
71 . Asian or Pacific Islander		
72 . Hispanic		
73 . White, non-Hispanic		
74 . Race/ethnicity unknown		
75 . Total (sum of 68 through 74)		

Number of degrees awarded by your institution from July 1, 2006 to June 30, 2007. (CDS B3)

76 . Certificate/diploma	
77 . Associate degrees	
78 . Bachelor's degrees	
79 . Post-bachelor's certificates	
80 . Master's degrees	
81 . Post-master's certificates	
82 . Doctoral degrees	
83 . First professional degrees	
84 . First professional certificates	

undergraduate students who entered your institution in the Fall of 2001. This number INCLUDES students who entered your institution during the Summer term preceding Fall of 2001.

If Fall 2001 cohort data are not available, provide data for Fall 2000 cohort. It's very important to U.S. News to receive the Fall 2001 cohort data. If your institution needs to wait until after the IPEDS Spring 2008 collection in order to supply the Fall 2001 cohort, please do so.

Fall 2000 cohort	Fall 2001 cohort
85 A. (CDS B4) Initial 2000 cohort of first-time, full-time, bachelor's (or equivalent) degree-seeking undergraduate students	85 B. (CDS B4) Initial 2001 cohort of first-time, full-time, bachelor's (or equivalent) degree-seeking undergraduate students
86 A. (CDS B5) Of the initial 2000 cohort, how many did not persist and did not graduate for the following reasons: deceased, permanently disabled, armed forces, foreign aid service of the federal government, or official church missions; Total allowable exclusions	86 B. (CDS B5) Of the initial 2001 cohort, how many did not persist and did not graduate for the following reasons: deceased, permanently disabled, armed forces, foreign aid service of the federal government, or official church missions; Total allowable exclusions
87 A. (CDS B6) Final 2000 cohort, after subtracting the number of students under allowable exclusions	87 B. (CDS B6) Final 2001 cohort, after subtracting the number of students under allowable exclusions
88 A. (CDS B7) Of the initial 2000 initial cohort, how many completed the program by Aug. 31, 2004	88 B. (CDS B7) Of the initial 2001 initial cohort, how many completed the program by Aug. 31, 2005
89 A. (CDS B8) Of the initial 2000 cohort, how many completed the program after Aug. 31, 2004 and by Aug. 31, 2005	89 B. (CDS B8) Of the initial 2001 cohort, how many completed the program after Aug. 31, 2005 and by Aug. 31, 2006
90 A. (CDS B9) Of the initial 2000 cohort, how many completed the program after Aug. 31, 2005 and by Aug. 31, 2006,	90 B. (CDS B9) Of the initial 2001 cohort, how many completed the program after Aug. 31, 2006 and by Aug. 31, 2007,
91 A. (CDS B10) Total graduating within six years (sum of CDS questions B7, B8, and B9) or by Aug. 31, 2006	91 B. (CDS B10) Total graduating within six years (sum of CDS questions B7, B8, and B9) or by Aug. 31, 2007
92 A. (CDS B11) Six-year graduation rate for 2000 cohort (Equal to CDS question B10/CDS B6) %	92 B. (CDS B11) Six-year graduation rate for 2001 cohort (Equal to CDS question B10/ CDS B6) %

#### Historical six-year graduation rates.

Please verify (or enter, if missing) the percent of first-time, full-time, degree-seeking freshmen who entered in:

- 93 . Fall 1999 and completed a bachelor's degree from your school before fall 2005
- 94 . Fall 1998 and completed a bachelor's degree from your school before fall 2004
- 95 . Freshman retention rate (CDS B22) For the cohort of all first-time, full-time, bachelor's degree-seeking undergraduate students who entered your institution in fall 2006 (or the preceding summer term), what percentage was enrolled at your institution in fall 2007 (i.e. enrolled on the date your institution calculates its official enrollment for fall 2007)? Note that the initial cohort can be adjusted ONLY for the number of students who departed to serve in the armed services, on official church missions, or in a recognized foreign aid service of the U.S. government; who died, or who became

permanently disabled.

%

**Historical retention rates** Please confirm the following historical freshman retention rates (calculated as above). The percentage of first-time, full-time, degree-seeking freshman who entered in:

file:///O|/Institutional%20Research/Surveys/2007-08/AAAsurveys0708website/USNews2007-08.htm (7 of 73) [6/30/2010 11:56:15 AM]

96 . Fall of 2005 and returned to your institution in fall 2006?	9
97 . Fall of 2004 and returned to your institution in fall 2005?	9
98 . Fall of 2003 and returned to your institution in fall 2004?	9

**First-time, first-year (freshman) students** (CDS C1): Provide the number of degree-seeking, first-time, first-year students who applied, were admitted, and enrolled (full- or part-time) in fall 2007. Include early decision, early action, and students who began studies during summer in this cohort. Applicants should include only those students who fulfilled the requirements for consideration for admission (i.e., who completed actionable applications) and who have been notified of one of the following actions: admission, non-admission, placement on waiting list, or application withdrawn (by applicant or institution). Admitted applicants should include wait-listed students who were subsequently offered admission. Fall 2006 data is included for your reference.

	Fall 2007	Fall 2006
99 . Total men applied		
100 . Total women applied		
101 . Total applications		
102 . Total men admitted		
103 . Total women admitted		
104 . Total men and women admitted		
105 . Total full-time, first-time, first-year (freshman) men enrolled		
106 . Total part-time, first-time, first-year (freshman) men enrolled		
107 . Total full-time, first-time, first-year (freshman) women enrolled		
108 . Total part-time, first-time, first-year (freshman) women enrolled		
109 . Total first-time, first-year enrolled, men and women, full- and part- time (Sum of 105 through 108)		

Freshman wait-listed students (students who met admission requirements but whose final admission was contingent on space availability) (CDS C2):

110. Do you have a policy of placing students on a waiting list?

2008Main Statistical Survey (3065,2,1) Kenyo	on College		
If yes, please answer the question	s below for the fall 2	2007 admissions:	
111 . Number of qualified application 1,115	cants offered a place	on waiting list	
112 . Number accepting a place 378	on the waiting list		
113 . Number of wait-listed stud 10	lents admitted		
Admission Requirements			
<b>High school completion require</b> 114 . Check the appropriate box t		school completion r	requirement for degree-seeking entering students:
> High school diploma is requ	ired and GED is acce	epted	
High school diploma is requ	ired and GED is not	accepted	
High school diploma or equi	valent is not required	d	
	e or recommend a ge	eneral college-prepa	ratory program for degree-seeking students?
(CDS C4)			
Require			
Recommend			
Neither require nor recommo	end		
	mmended of all or m	ost degree-seeking s	S C5) Specify the distribution of academic high school students using Carnegie units (one unit equals one year of please convert.
	Units Required	Units Recommended	
Total academic units (Sum of 116 thru 123 excluding			

	Units Required	Units Recommended
Total academic units (Sum of 116 thru 123 excluding 118b)		
116 . English		
117 . Mathematics		
118 . Science		
118b . Of these, units that must be lab		
119 . Foreign language		
120 . Social studies		
121 . History		
122 . Academic electives		
123 . Computer Science		

124 . Visual / Performing Arts	
125 . Other (specify) Fine Arts	

### **Basis for Selection**

1 1 1	der which virtually all secondary school graduates or students with GED rd to academic record, test scores, or other qualifications? (CDS C6) If yes, check
Yes No	
127 . Open admission policy as described above students:	e for all
Open admission policy as described above for m	ost students, but:
128 . Selective admission for out-of-state students	
129 . Selective admission to some programs	
130 . Other	
Explain. Please do not include bullets, paragrapl	h breaks, special characters, or other special formatting. (500 characters maximum

Relative importance of each of the following academic and nonacademic factors in your first-time, first-year, degree-seeking (freshman) admission decisions. (CDS C7) Please mark one column from each row.

	Very Important	Important	Considered	Not Considered
Academic				
131 . Rigor of secondary school record	>			
132 . Class rank		>		
133 . Academic GPA	>			
134 . Recommendation(s)	>			
135 . Standardized test scores		>		
136 . Application essay	>			
Nonacademic				
137 . Interview		>		
138 . Extracurricular activities		>		
139 . Talent/ability		>		

140 . Character/personal qualities	>						
141 . First generation			>				
142 . Alumni/ae relation			>				
143 . Geographical residence			>				
144 . State residency			>				
145 . Religious affiliation/ commitment [				>			
146 . Racial/ethnic status			>				
147 . Volunteer work			>				
148 . Work experience			>				
149 . Level of applicant's interest							
f yes, select the appropriate boxes			oolicies for use in	Required for	Considered if	Not Used	Row Not
				some	submitted		Applicable
151 . SAT or ACT	>	] [					
152 . ACT Only		]					
153 . SAT Only		] [					I
154 . SAT and SAT Subject Tests o							
134. SAT and SAT Subject Tests 0	or ACT						
155 . SAT Subject Tests		]			>		
155 . SAT Subject Tests  56. If your institution will make use of 1009, please indicate which ONE of the ACT with Writing component recomponent recomp	of the ACT in ache following appropried	olies: (CDS C8		e, first-year, degree-		Dr Fall	
155 . SAT Subject Tests  56. If your institution will make use (1009, please indicate which ONE of the ACT with Writing component recomposed and the ACT with Wr	of the ACT in ache following appropriate decommended mponent accepte	olies: (CDS C8	В)		seeking applicants fo	or Fall	

For placement

08Main Statistical Survey (3065,2,1) Kenyon Col	lege			
For advising				
In place of an application essay				
As a validity check on the applic	ation essay			
No college policy as of now				
Not using essay component				
addition, does your institution use	annlicants' tes	t scores for placer	nent or counseling?	
8 . Placement:			g	
٦,,				
Yes				
No C				
9 . Counseling:				
Yes				
No				
es your institution use the SAT, SA	AT Subject Te	ests or the ACT for	placement only?	f so, please mark the appropriate boxes below:
		PLACEME	NT	
	Require	Recommend	Require for some	
60 . SAT				
61 . SAT Subject Tests				
62 . ACT				
63 . SAT or ACT				
4 . Latest date by which SAT or AC	CT scores mus	st be received for t	fall-term admission	(MM/DD): /
5 . Latest date by which SAT Subje 6 . If necessary, use this space to cl	ect Tests score arify your tes	es must be received t policies (e.g., if t	d for fall-term admi	
ar students enrolled in fall 2007 LL enrolled, first-time, first-year ores, including students who beg idents admitted under special arr	who submitt (freshman) an studies du angements. I udents) or co	ed national stand degree-seeking s uring summer, in Do not include pa ombine other stan	lardized (SAT/AC) tudents full, or p ternational studen artial test scores (e	ts and nonresident aliens, and
7. How many first-time, first-years? 370	ear (freshmar	n) degree-seeking	g students who enr	olled in fall 2007 submitted SAT
8 . What percent of first-time, fir	rst-year (fres	hman) degree-se	eking students wh	o enrolled in fall 2007 submitted SAT
ores? %		-		
e). How many first-time, first-ye	ear (freshmar	n) degree-seeking	g students who enr	olled in fall 2007 submitted ACT scores? 175
0. What percent of first-time, fir	rst-year (fres	hman) degree-se	eking students wh	o enrolled in fall 2007 submitted
T scores? %	J (2200	,6 00	6	
70				

Note: The 25th percentile is the score that 25 percent scored at or below; the 75th percentile score is the one that 25 percent scored at or above. We have provided the data that you submitted last year for reference.

Fall 2007			Fall 2006			
	25th Percentile	75th Percentile		25th Percentile	75th Percentile	
171 . SAT Critical reading			SAT Critical reading			
172 . SAT Math			SAT Math			
173 . SAT Writing			SAT Writing			
174 . SAT Essay			SAT Essay			
175 . ACT Composite			ACT Composite			
176 . ACT English			ACT English			
177 . ACT Math			ACT Math			
178 . ACT Writing			ACT Writing			

Percent of first-time, first-year (freshman) students enrolled in fall 2007 with scores in each range:

	SAT Critical Reading	SAT Math	SAT Writing
179 . 700-800	%	%	%
180 . 600-699	%	%	%
181 . 500-599	%	%	%
182 . 400-499	%	%	%
183 . 300-399	%	%	%
184 . 200-299	%	%	%
	100%	100%	100%

	ACT Composite	ACT English	ACT Math

185 . 30-36			
	%	%	%
186 . 24-29			
	%	%	%
187 . 18-23			
	%	%	%
188 . 12-17			
	%	%	%
189 . 6-11			
	%	%	%
190 . Below 6			
	%	%	%
	100%	100%	100%

Average Test Scores: Please enter average test scores for "freshmen" enrolling in fall of 2007. "Freshman" includes all full- and part-time, first-time, first-year (freshman) students who enrolled in fall of 2007, including students who began studies during the summer, international students and nonresident aliens, and students admitted under special arrangements.

Average Test Scores	SAT Crical reading	SAT Math	SAT Writing	ACT Composite Score
191 . 2007 enrolled freshmen				
192 . 2006 enrolled freshmen Last year's data is provided for your reference.				

(CDS C10). Please enter the percent of all degree-seeking, first-time, first-year (freshmen) students who had high school class rank within each of the following ranges. "Freshman" includes all full- and part-time, first-year (freshman) students who enrolled in fall of 2007, including students who began studies during the summer, international students and nonresident aliens, and students admitted under special arrangements. We have provided the data that was submitted last year for your reference.

Note: Please report information just for those students from whom you collected high school class rank information

	Fall 2007	Fall 2006
193 . % in top tenth of high school graduating class	%	%

194.% in top quarter of high school graduating class	%	%		
195 . % in top half of high school graduating class	%	%		
196 . % in bottom half of high school graduating class	%	%		
<b>Note:</b> Top half(195) + bottom half(196) = 100%				
197 . % of total first-time, first- year (freshman) students who submitted high school class rank	%	%		

198. Were test scores of the following groups of students who provided test score information included in the calculation of SAT and ACT scores for first-time, first-year (freshman) degree-seeking students who enrolled in fall of 2007?

	Yes	No	Not Applicable
All international students	>		
All minority students	>		
All student athletes	>		
All legacy/children of alumni admits	>		
All special admission arrangements	>		
All students who began studies in summer 2007			>

(CDS C11). Percentage of all enrolled, degree-seeking, first-time, first-year (freshman) students who had high school grade-point averages within each of the following ranges (using 4.0 scale). Report information only for those students from whom you collected high school GPA.

199 . Percent who had GPA of 3.75 and higher	
	%
200 . Percent who had GPA between 3.50 and 3.74	
	%
201 . Percent who had GPA between 3.25 and 3.49	
	%
202 . Percent who had GPA between 3.00 and 3.24	
	%
203 . Percent who had GPA between 2.50 and 2.99	
	%

	, (0.000,=,1,7,1	,		
204 . Pe	rcent who had GPA	between 2.00 and 2.49	9 %	
205 . Pe	rcent who had GPA	between 1.00 and 1.99	9	-
			%	
206 . Pe	rcent who had GPA	below 1.00		-
			%	
			100%	
207 . Wha	at <i>percent</i> of total, fi	irst-time, first-year fi	reshman students who enro	lled in the fall of 2007 submitted high school
GPA? (Cl	DS C12)	º/ <sub>0</sub>		
				ents who enrolled in the fall of 2007 and for those students from whom you collected
high scho	ol GPA.			
208 a. Wh	nat percent of first-	time, first-year fall 20	007 students had a GPA be	tween 2.5 and 3.5, inclusive?
208 b. WI	nat was the GPA of	first-time, first-year	fall 2007 students at the 25	th and 75th percentile?
		T		
	25th	75th		
GPA				
209 . Doo     Yes     No 210 . Am	ount of applicat	on have an applica ion fee: \$	tion fee? with financial need?	
Yes No	Tene ree be warv	ou for approximo	With Million Recui	
212 . Is t	he application fe	e refundable:		
Yes No				
	tion Closing Date es your institutio		tion closing date?	
Yes No (r	olling)			
		date(mm/dd): (Fa	<b>II)</b> /	
215 . Prio	ority date (mm/d	<b>d):</b> /		
216 . Are	first-time, first-	year students acce	pted for terms other th	nn the fall? (CDS C15):
Yes				

> No					
217. Notification to Applicants of Admission Decision S	Sent (CDS C16) Pl	lease mark only one			
On a rolling basis beginning (date mm/dd):					
By (date mm/dd): /					
Other:					
218. Reply policy for admitted applicants (CDS C17) Ple	ease mark only on	ne e			
Must reply by (date mm/dd): /					
No set date:					
Must reply by May 1 or within weeks if notified therea	ıfter				
219 . Deferred admission: (CDS C18) Does your instituti after admission?	on allow student	is to postpone enrollment			
Yes No					
220 . If yes, maximum period of postponement:					
221 . Early admission of high school students: (CDS C19 to enroll as full-time, first-time, first-year (freshman) st					
Yes No					
222 . Early Decision Admissions (CDS C21) Does your insyear (freshman) applicants for fall enrollment? (Note: an earnotified of an admission well in advance of the regular notificity if accepted.)  > Yes, please continue with the next question.  No, skip to question 230.	ırly decision plan a	allows students to apply early and be			
223 . First or only early decision plan closing date (mm/dd)	/				
224 . First or only early decision plan notification date (mm/dd)	/				
225 . Other early decision plan closing date (mm/dd)	/				
226 . Other early decision plan notification date (mm/dd)	,	-			
, , , , , , , , , , , , , , , , , , , ,	/				

2008Main Statistical Survey -- (3065,2,1) Kenyon College

227 . Number of early decision application your institution for fall 2007 entering classical states.		by			
228 . Number of applicants admitted unplan for fall 2007 entering class	der early decis	sion			
229 . Number of applicants enrolled uno plan for fall 2007 entering class.	ler early decis	ion			
230 . Early Action Admissions. Do you an admission decision well in advan- attending your college? (CDS C22)					
Yes, please continue with the next question.  No, skip to question 236.					
230b . Is your early action plan a "restearly plans?	trictive" plar	n under which you lir	nit students fror	n applying to other	
Yes No					
231 . What is the closing date for subapplications? (mm/dd)	omitting early	y action	/		
232 . What is the notification date for submitting early action applications? (mm/dd)					
233 . Number of early action applica institution for fall 2007 entering class		ed by your			
234 . Number of applicants admitted 2007 entering class?	l under early	action plan for fall			
235 . Number of applicants enrolled 2007 entering class?	under early	action plan for fall			
236 . If SAT Subject Tests are require	ed or recomn	nended, specify which	n ones:		
<u>Test</u>	Required	Recommended			
English					
Literature					
History and Social Studies					
US History (formerly American History and Social Studies)					
World History					
Mathematics					

Mathematics Level I (formerly Mathematics IC)			
Mathematics Level II (formerly Mathematics IIC)			
Science	,		
Biology E/M			
Chemistry			
Physics			
Languages			
Chinese with listening			
French			
French with listening			
German			
German with listening			
Spanish			
Spanish with listening			
Modern Hebrew			
Italian			
Latin			
Japanese with listening			
Korean with listening			
Check special requirements for adm	ission to spe	cific programs	
237. Portfolio required of art program applic 238. Audition required of music program ap 239. Audition required of dance program ap 240. Audition required of theatre program applicants 241. R.N. required of nursing program applicates. Others:	plicants plicants		
List special programs or policies for deficiencies and/or economic disady		ho are not normally admissible due	to academic
243. HEOP			

2008Main Statistical Survey (3065,2,1) Kenyon College
245. Conditional admission
246. other:
Other Admissions Policies/Procedures 247. Campus visit is:
Required Recommended Neither required/recommended 248. Admission interview is:
249. Off-Campus admissions interviews:
may be arranged with an admission representative may not be arranged with an admission representative are not available 250. Tuition deposit amount \$ 350
251 . Check one:  ➤ Tuition deposit is nonrefundable  Tuition deposit is partially refundable
Tuition deposit is refundable (MM/DD) /
252. Amount of housing deposit (CDS C17)
253 . Refundable if student does not enroll?  Yes, in full  Yes, in part  No
TRANSFER ADMISSION
Fall Applicants
254 .Does your institution enroll transfer students? (CDS D1):
Yes No (If no, please skip questions 255 to 282 and go to Question 283)
255. If yes, may transfer students earn advanced standing credit by transferring credits earned from course work completed at other colleges/universities?
Yes No
Provide the number of students who applied, were admitted, and enrolled as degree-seeking transfer students in fall 2007. (CDS D2)

	Applicants	Admitted Applicants	Enrolled Applicants
256 . Men	52	8	3
257 . Women	60	15	7
258 . Total	112	23	10

# **Application for Admission - Transfers**

259 . Indicate terms for which transfers may enroll: (CDS D3)
<b>x</b> Fall
Winter
<b>x</b> Spring
Summer
260 . Must a transfer applicant have a minimum number of credits completed or else must apply as an entering freshman? (CDS D4)

261 . If yes, what is the minimum number of credits?

Indicate all items required of transfer students to apply for admission: (CDS D5)

	Required of All	Recommended of All	Recommended of Some	Required of Some	Not required
262 . High school transcript	>				
263 . College transcript(s)	>				
264 . Essay or personal statement	>				
265 . Interview		>			
266 . Standardized test scores	>				
267 . Statement of good standing from prior institution(s)	>				

268. If a minimum high school grade point average is required of transfer applicants, specify (on a 4.0 scale) (CDS D6):

269 . If a minimum college grade point average is required of transfer applicants, specify (on a 4.0 scale) (CDS D7):

270. List any other application requirements specific to transfer applicants. Do not include bullets, paragraph breaks, special characters, or other special formatting: (CDS D8) Maximum number of allowable characters is 500

List application priority, closing, notification, and candidate reply dates for transfer students. If applications are reviewed on a continuous or rolling basis, place a check mark in the "Rolling admission" column. (CDS D9)

	Priority Date	Closing Date	Notification Date	Reply Date	Rolling Admission
271 . Fall (mm/ dd)	/	/	/	/	
272 . Winter (mm/dd)	/	/	/	/	
273 . Spring (mm/dd)	/	/	/	/	
274 . Summer (mm/dd)	/	/	/	/	

275. Does an open admission policy, if reported, apply to transfer students? (CDS D	10)

Yes
No

276. Describe additional requirements for transfer admission, if applicable. Do not include bullets, paragraph breaks, special characters, or other special formatting. (CDS D11) Maximum number of allowable characters is 500

#### **Transfer Credit Policies**

277. Report the lowest grade (0-100) earned for any course that may be transferred for credit (CDS D12):

278. Maximum number of credits or courses that may be transferred from a two-year institution (CDS D13):

Number

Unit credits courses

279. Maximum number of credits or courses that may be transferred from a four-year institution (CDS D14,

Number Unit type: credits courses

 $280 \; . \; Minimum \; number \; of \; credits \; that \; transfers \; must \; complete \; at \; your \; institution \; to \; earn \; an \; associate \; degree \; (CDS) \; and \; associate \; degree \; (CDS) \; a$ 

D15):

 $281\ .\ Minimum\ number\ of\ credits\ that\ transfers\ must\ complete\ at\ your\ institution\ to\ earn\ an\ bachelor's\ degree\ (CDS)$ 

D16):

282 . Describe other transfer credit policies. Do not include bullets, paragraph breaks, special characters, or other special formatting. (CDS D17) Maximum number of allowable characters is 500

**Undergraduate Alumni Giving:** Please enter information on undergraduate alumni giving, as defined below. As noted, *exclude* students who earned only graduate degrees and undergraduates who didn't graduate from your institution.

What was the number of <u>undergraduate</u> alumni of record at your institution? (Alumni of record are former full- or parttime students with an undergraduate degree from your institution and for whom you have a current address.)

 $file: ///O|/Institutional\% 20 Research/Surveys (2007-08/AAA surveys 0708 website/USNews 2007-08. htm (22 of 73) \\ [6/30/2010 11:56:15 AM] \\ [6/30/2010 11:56 AM] \\ [6/30/2010 11:$ 

ewed on a		
s, special		
:		
):		
e ( <i>CDS</i>		
ee (CDS		
other		
omer		
ow. As ur institution.		
l- or part-		

- 283 . Number of undergraduate alumni of record in 2006-2007? 14,353
- 284 . Number of undergraduate alumni of record in 2005-2006? (provided for your reference) 14,018

What was the number of undergraduate alumni solicited at least once during the year?

- 285 . Number of undergraduate alumni of record solicited in 2006-2007? 13,487
- 286. Number of undergraduate alumni of record solicited in 2005-2006? (provided for your reference) 13,210

What was the number of <u>undergraduate</u> alumni donors for your institution in the following years? (*Alumni donors are alumni with undergraduate degrees from your institution who made one or more gifts for either current operations or capital expenses during the specified academic year)* 

- 287 . Number of undergraduate alumni donors in 2006-2007? 5,552
- 288 . Number of undergraduate alumni donors in 2005-2006? (provided for your reference) 6,010

Note:For colleges with graduate schools, the alumni-giving data reported to U.S. News will be different than what was submitted to the Council for Aid to Education in its annual Voluntary Support of Education Survey.

Faculty Salaries 2007 - 2008 Academic Year: Please report salaries for full-time instructional faculty, defined as full time faculty whose regular assignment is instruction. *Include* those on paid leave. *Exclude* administrative officers with titles such as dean, librarian, and registrar, even if they devote time to instruction. *Exclude* non-professorial rank faculty with title of instructor, lecturer or no-rank. *Exclude* faculty on unpaid leave, but *include* visitors who are temporarily replacing them. Full-time salaries other than 9- or 12-month should be converted to an academic year before inclusion. If you are not able to separate fringe benefits from salary, you may indicate the combined figure in the total expenditures column.

Note: These definitions and the line references refer to those found in the annual AAUP survey of faculty compensation. .

Faculty By Contract Length	Number of Faculty (Sec.Ia, b, lines 1-3, Cols 1 & 6)	Salary Expenditures (Sec.Ia,b, lines 1-3, Cols 2 & 7)	Fringe Benefit Expenditures (Sec. IIa,b, Line 12)	Total Expenditures (Salary and Fringe Benefits)
289 . Professor, 9-month	54	\$ 4,671,342	\$ 1,567,977	\$ 6,239,319
290 . Associate professor, 9-month	48	\$ 3,136,218	\$ 1,033,410	\$ 4,169,628
291 . Assistant professor, 9-month	49	\$ 2,745,688	\$ 819,210	\$ 3,564,898
292 . Professor, 12- month		\$	\$	\$
293 . Associate professor, 12-month		\$	\$	\$
294 . Assistant professor, 12-month		\$	\$	\$

(CDS I-1). Please report number of instructional faculty members in each category for Fall 2007. Include faculty who are on your institution's payroll on the census date your institution uses for IPEDS/AAUP. Fall 2006 data is provided for your reference.

The following definition of full-time instructional faculty is used by the American Association of University Professors (AAUP) in its annual Faculty Compensation Survey (the part-time definitions are not used by AAUP). Instructional faculty is defined as those members of the instructional-research staff whose major regular assignment is instruction, including those with released time for research. Use the chart below to determine inclusions and exclusions:

	Full- time	Part-time
(a) instructional faculty in preclinical and clinical medicine, faculty who are not paid (e.g., those who donate their services or are in the military), or research-only faculty, post-doctoral fellows, or pre-doctoral fellows	Exclude	Include only if they teach one or more non-clinical credit courses
(b) administrative officers with titles such as dean of students, librarian, registrar, coach, and the like, even though they may devote part of their time to classroom instruction and may have faculty status	Exclude	Include if they teach one or more non-clinical credit courses
(c) other administrators/ staff who teach one or more non-clinical credit courses even though they do not have faculty status	Exclude	Include
(d) undergraduate or graduate students who assist in the instruction of courses, but have titles such as teaching assistant, teaching fellow, and the like	Exclude	Exclude
(e) faculty on sabbatical or leave with pay	Include	Exclude
(f) faculty on leave without pay	Exclude	Exclude
(g) replacement faculty for faculty on sabbatical leave or leave with pay	Exclude	Include

Full-time instructional faculty employed on a full-time basis for instruction (including those with released time for research)

Part-time instructional faculty: Adjuncts and other instructors being paid solely for part-time classroom instruction. Also includes full-time faculty teaching less than two semesters, three quarters, two trimesters, or two four-month sessions. Employees who are not considered full-time instructional faculty but who teach one or more non-clinical credit courses may be counted as part-time faculty.

Minority faculty: includes faculty who designate themselves as black, non-Hispanic; American Indian or Alaskan native; Asian or Pacific Islander; or Hispanic.

Doctorate: includes such degrees as Doctor of Education, Doctor of Juridical Science, Doctor of Public Health, and Doctor

of Philosophy degree in any field such as arts, services, education, engineering, business, or public administration.

First-professional: includes the fields of dentistry (DDS or DMD), medicine (MD), optometry (OD), osteopathic medicine (DO), pharmacy (DPharm or BPharm), podiatric medicine (DPM), veterinary medicine (DVM), chiropractic (DC or DCM), law (JD) and theological professions (MDiv, MHL).

Terminal degree: the highest degree in a field: example, M. Arch (architecture) and MFA (master of fine arts).

## 2007 Instructional Faculty Members

Note: Items 300, 301, 302 and 302a must sum up to item 295	Full time	Part time	Total
295 . Total number of instructional faculty	152	38	190
296 . Total number who are members of minority groups	15	5	20
297 . Total number who are women	64	20	84
298 . Total number who are men	88	18	106
299 . Total number who are non-resident aliens (international)	4	0	4
300 . Total number with doctorate, first professional, or other terminal degree	149	23	172
301 . Total number whose highest degree is a master's but not a terminal master's	2	15	17
302 . Total number whose highest degree is a bachelor's	0	0	0
302 a. Total number whose highest degree is unknown or other	1	0	1
302 b. Total number in stand-alone graduate professional programs in which faculty teach virtually only graduate-level students	0	0	0
303 . Total number whose highest degree is a Doctorate	138	21	159

2006 Instructional Faculty Members

Note: Items 309, 310, 311 and 311a must sum up to item 304	Full time	Part time	Total
304 . Total number of instructional faculty			
305 . Total number who are members of minority groups			
306 . Total number who are women			
307 . Total number who are men			
308 . Total number who are non-resident aliens (international)			
309 . Total number with doctorate, first professional, or other terminal degree			
310 . Total number whose highest degree is a master's but not a terminal master's			
311 .Total number whose highest degree is a bachelor's			
311 a. Total number whose highest degree is unknown or other.			
311 b. Total number in stand-alone graduate professional programs in which faculty teach virtually only graduate-level students			
312 . Total number whose highest degree is a Doctorate			

Student to Faculty Ratio: (CDS I-2) Report the Fall 2007 ratio of full-time equivalent students (full-time plus 1/3 part time) to full-time equivalent instructional faculty (full time plus 1/3 part time). In the ratio calculations, exclude both faculty and students in stand-alone graduate or professional programs such as medicine, law, veterinary, dentistry, social work, business, or public health in which faculty teach virtually only graduate level students. Do not count undergraduate or graduate student teaching assistants as faculty.

313 . Fall 2007 student to faculty ratio:

to 1 (based on

students and

faculty)

314 . Fall 2006 student to faculty ratio (provided for your reference):

to 1

**Undergraduate Class Size (CDS I-3)**: In the table below, please use the following definitions to report information about the size of classes and class sections offered in the Fall 2007 term. Fall 2006 data provided for your reference.

Class Sections: A class section is an organized course offered for credit, identified by discipline and number, meeting at a stated time or times in a classroom or similar setting, and not a subsection such as a laboratory or discussion session. Undergraduate class sections are defined as any sections in which at least one degree-seeking undergraduate student is enrolled for credit. Exclude distance learning classes and noncredit classes and individual instruction such as dissertation or thesis research, music instruction, or one-to-one readings. Exclude students in independent study, co-operative programs, internships, foreign language taped tutor sessions, practicums, and all students in one-on-one classes. Each class section should be counted only once and should not be duplicated because of course catalog cross-listings.

Class Subsections: A class subsection includes any subsection of a course, such as laboratory, recitation, and discussion subsections that are supplementary in nature and are scheduled to meet separately from the lecture portion of the course. Undergraduate subsections are defined as any subsections of courses in which degree-seeking undergraduate students enrolled for credit. As above, exclude noncredit classes and individual instruction such as dissertation or thesis research, music instruction, or one-to-one readings. Each class subsection should be counted only once and should not be duplicated because of cross-listings.

 $file: ///O|/Institutional\% 20 Research/Surveys/2007-08/AAA surveys 0708 website/USNews 2007-08. htm (26 of 73) \\ [6/30/2010 11:56:15 AM]$ 

Using the above definitions: Please report for each of the following class-size intervals the number of class sections and class subsections offered in Fall 2007. For example, a lecture class with 800 students who met at another time in 40 separate labs with 20 students should be counted once in the "100+" column in the class section column and 40 times under the "20-29" column of the class subsections table.

### Number of Class Sections with Undergraduates Enrolled. Undergraduate Class Size (provide numbers)

### 315 . Class Sections:

	2-9	10-19	20-29	30-39	40-49	50-99	100+	Total
2007 Undergraduate Class Sections								
2006 Undergraduate Class Sections								

#### 316. Class Subsections:

	2-9	10-19	20-29	30-39	40-49	50-99	100+	Total
2007 Undergraduate Class Subsections								

### **Graduate Teaching Assistants**

317 . Of the "undergraduate class sections'	' entered above for fall 2007, ho	w many officially list a	graduate teaching
assistant as the primary instructor? 0			

318.	If you ca	n't provide	the number	of assistants,	please	indicate w	hy:

> Not applicable - don't use graduate teaching assist	tants
Not available - don't track use of teaching assistar	ıts

319 . Of the "undergraduate class subsections" reported above for fall 2007, how many officially list a graduate teaching assistant as the primary instructor? O

320 . If you can't provide a count, please indicate why:

Not applicable - don't use graduate teaching ass	sistants
Not available - don't track use of teaching assis	tants

### 321. Unique Qualities during the 2007-2008 academic year.

As part of each entry in a much-expanded directory of colleges and universities, U.S. News would like to feature a brief description of the school's mission and unique qualities. Please provide a thoughtful summary of what makes your school special. What are its special strengths and attributes? What is it not? Maximum number of allowable characters is 4000. Please do not include bullets, paragraph breaks, special characters, or other special formatting.

### Curriculum/Academic and programs offered are for the 2007-2008 academic year.

POPULAR MAJORS (CDS J) The first table below lists the most popular majors for 2006 graduates as reported to U.S. News during 2007. In the second table below for 2007 Graduates, identify the five majors with the largest percent of bachelor's degrees conferred between July 1, 2006 and June 30, 2007 from your institution by entering the CIP 2000 code next to the name. Then list the percent of students graduating with degrees in those fields. Please visit this link: CIP 2000 codes and check it carefully before entering data. Only five majors can be entered. U.S. News will only accept CIP 2000 codes for questions 322, 323 and 324. For more information on CIP 2000, visit: <a href="http://nces.ed.gov/ipeds/web2000/cip2000.asp">http://nces.ed.gov/ipeds/web2000/cip2000.asp</a>.

### Question 322:

2006 Graduates						
CIP Major Name	CIP Code Number	Percent of Graduates				
English Language and Literature, General						
Psychology, General						
Political Science and Government, General						
Biology/Biological Sciences, General						
History, General						

2007 Graduates					
CIP Major Name	CIP Code Number	Percent of Graduates			
English Language and Literature, General					
Psychology, General					
History, General					
Political Science and Government, General					
International Relations and Affairs					

**Note:** When reporting majors in Question 323 below, please do not list majors in conjunction with a concentration, emphasis, minor, or subject area. Concentrations, etc., may be reported in question 324.

### These two questions use the CIP 2000.

Under the box titled "Majors Available", please click on a subject to highlight the Major category. This will open another box directly below which lists the sub-categories of majors (CIP code numbers with up to 4 digits to the right of the decimal place). The sub-categories are arranged by ascending CIP code number. Highlight a major offered by clicking on it (you may click and drag your mouse to highlight multiple selections). Then, click on the button in the middle column with the arrow pointing to the right. Clicking on this button moves the CIP code number of your selection into the right

column titled "Majors Offered". To undo a selection, highlight the CIP code number in the "Majors Offered" column and click on the button with the arrow pointing to the left. There is no limit on the number of majors that can be stored in the "Majors Offered" column. The HTML file will only display the CIP code, not its name. U.S. News will only accept CIP 2000, for more information on CIP 2000 visit: <a href="http://nces.ed.gov/ipeds/web2000/cip2000.asp">http://nces.ed.gov/ipeds/web2000/cip2000.asp</a>

## 323 . Select majors leading to bachelor's degree:

Majors available		Majors offered

Full list of majors offered(view only)

## 324 . Select minors and other miscellaneous programs offered for undergraduates.

Minors available	Minors offered

Full list of minors offered(view only)

### Academic Offerings and Policies

Special Study Options. (CDS E1) For the following questions, please <u>check</u> each program offered. Then report the percent of 2007 graduating seniors who have participated in these programs during their undergraduate years.

Note: you can find definitions of each type of program on the Web site at <u>www.commondataset.org</u>.

	Offered?	Participation rate
325 . Accelerated program	x	%
326 . Cooperative (work-study) plan program		%
327 . Cross-registration		%
328 . Distance learning		%
329 . Double major	x	%
330 . Dual enrollment		%
331 . English as a second language (ESL)		%
332 . Exchange student program (domestic)	x	%
333 . External degree program		%
334 . Honors program	x	%
335 . Independent study	x	%
336 . Internships	x	%
337 . Liberal arts/career combination	x	%
338 . Student-designed major	x	%
339 . Study abroad	x	%
340 . Teacher certificate program		%

 $file: //O/Institutional \% 20 Research/Surveys/2007-08/AAA surveys 0708 website/USNews 2007-08. htm (30 of 73) \\ [6/30/2010 11:56:15 AM]$ 

2008Main Statistical S	Survey (3065,2	1) Kenyon College				
Minor is requi			n			
361 . General	education/	core curricul	lum is requ	ired:		
Yes No						
362 . Physical	l education	is required fo	or graduati	ion:		
Yes No Number of unit	its required:	[	credits	courses		
363 . Religion	ı/theology i	s required for	r graduatio	n:		
Yes No						
Number of uni	its required:	unit:	credits	courses		
364 . Cooperd	ative educa	tion program	s offered (c	check as many as apply)		
Agriculture					Home Economics	
Art					Humanities	
Business					Natural Science	
Computer Sc	cience				Social/Behavioral Science	
Education					Technologies	
Engineering					Vocational Arts	
Health Profe	ssions					
Other Describe:						
365 . Teacher	· certificatio	ons offered (c	heck as ma	ny as apply)		
Early childhood		Special Education				
Elementary		Vo-tech				
Middle/ Junior High		Adult Education				
Secondary		Bilingual/				

_	eu unuer	graduate stud	lents may ta	ke graduate-level classes	at your school:				
Yes									
> No									
68 . Check p s offered):	pre-profe	essional progr	ams that are	e designed specifically as	preparation for grad	luate study (check as	many		
Pre-law	x	Pre- dentistry	x						
Pre- medicine	x	Pre- theology	x						
Pre- veterinary science	x	Pre- optometry							
Pre- pharmacy									
Other	x		,						
Washington	Semeste	r (American U	niversity)	x	UN Sen	nester			
Sea Semeste	er			x	America	an Studies Program (W	ashington, D.C.)		
Los Angeles	s Film Stu	idies Center			Oak Rio	lge Science Semester	TN)	x	
						AuSable Institute of Environmental Studies Program (MI)			
Washington	Center P	rogram					nental Studies		
				x	Progran		nental Studies	x	
Washington Newberry L	ibrary Pro		))		Progran	n (MI)	nental Studies		
Washington Newberry L	ibrary Pro	ogram (IL)	))	x	Progran	n (MI)	nental Studies		
Washington Newberry L New York S Other Describe:	ibrary Pro	ogram (IL) ogram (AICAD		x	Program New Yo	n (MI)	nental Studies		
Washington Newberry L New York S Other Describe:	ibrary Pro	ogram (IL) ogram (AICAD		x x	Program New Yo	n (MI)	nental Studies  Selected Schools		

2008Main Statistical Survey -- (3065,2,1) Kenyon College

008Main Statistical Survey (3065,2,1) Kenyon College					
71. Select countries in which study abroad is offer Countries	rea.	Countries Selected			
		l .			
		<u> </u>			
72 . List any additional special or unique academ	_				

of allowable characters is 500

College Credit and placement options offered during the 2007-2008 academic year.

	Credit only	Placement only	Credit and/or placement
373 . College Entrance Examination Board (CEEB) Advanced Placement			>
374 . College-Level Examination Program (CLEP)			
375 . CLEP subject exams			
376 . Regents College Exams (RCE)			
377 . Home school portfolio			
378 . DANTES subject standardized tests			

2008Main Statistical Survey (3065,2,1) Kenyon College			
379 . School's own challenge exams		>	
380 . Relevant military experience			
381 . Relevant life experience			
382 . International Baccalaureate			>
383 . Credit/placement offered for CEEB scores of: (check as many as a	upply)		
3 <b>x</b> 4			
<b>x</b> 5			

semi-colons as appropriate. Do not include bullets, paragraph breaks, special characters, or other special formatting. Maximum number of allowable characters is 500

384 . Describe credit and placement programs other than the above and options available, separated by commas or

## Combined-degree Programs

385. List names of combined-degree programs.



#### Consortia

386. List names of consortia.

Consortium #1				
Consortium Name	Five Colleges of			
	Ohio			

Student Activities/Social Organizations/Societies/ offered during the 2007- 2008 academic year.

- 387 . Number of social fraternities on campus:
- 388 . Number of fraternities with chapter houses:
- 389 . Number of social sororities on campus:
- 390 . Number of sororities with chapter houses:

Other Student Characteristics (CDS F1): Please provide the percentages of first-time, first-year (freshman) students and all degree-seeking undergraduates enrolled in Fall 2007 who fit the following categories.

	First-time, First-year Students (Freshman), Fall 2007	Undergraduates Fall 2007
391 . % who are from out of state (exclude international/nonresident aliens)	%	%
392 . % of men who join fraternities	%	%
393 . % of women who join sororities	%	%
394 . % who live in college- owned, operated or affiliated housing	%	%
395 . % who live off campus or commute	%	%
396 . % of students age 25 and older	%	%
397 . Average age of full-time students		
398 . Average age of students (full- and part-time)		

# STUDENT LIFE

Activities Offered (CDS F2) Identify the programs available at your institution by checking the box next to each program name.

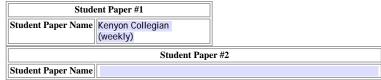
402 . Dance X 403 . Drama/ X International Student Organization	399 . Campus Ministies	x	400 . Choral groups	x	401 . Concert band	x
	402 . Dance	x		x	International Student	x

405 . Jazz band	x	406 . Literary magazine	x	407 . Marching band	
408 . Model UN	x	409 .Music ensembles	x	410 . Musical theater	x
411 . Opera	x	412 . Pep band	x	413 . Student film society	x
414 .Student government	x	415 . Student newspaper	x	416 . Symphony orchestra	x
417 . Television station		418 . Radio station	x	419 . Yearbook	x

420 . Total number of registered organizations:

## Student Papers

421. List names of student newspapers.



# Athletics:

422. Sports Information Director and Department website

Athletic Department Web address:	
Athletic Director name	
Athletic Director phone	(740) 427-5811
Athletic Director email	

Current Classification Athletic Sanctioning Body

423 . The collegiate athletic association that your school belonged to during the 2006-2007 academic year is indicated below. If this is incorrect, please contact your <u>researcher</u> to request a change.

NCAA I	
NCAA II	
NCAA III	>
NAIA	

008Main Statistical Survey (3065,	2,1) Kenyon College				
None of the above					
Select the men's and wo a particular sport, mark		r the current academ	ic year. If athletic	scholarships are	available for
FOR THIS SURVEY:					
ntercollegiate sports ar NCAA Divison I and II d		either the NCAA or N	NAIA. Athletic sch	olarships are onl	y available to
Intramural sports are co	ompetitive sports playe	d at your institution o	among other stud	ents at your institu	ıtion.
Club sports are not gove intercollegiate contests.					ave
		Sports and Schola	rships		
	Gender	Intercollegiate NCAA or NAIA	Scholarships Available?	Intramural	Club (intercollegiate
424. Archery	Men				x
	Women				x
425. Badminton	Men				
	Women				
426. Baseball	Men	x		x	
	Women				
427. Basketball	Men	x		x	
	Women	x		x	
428. Bowling	Men				
	Women				
429. Cheerleading	Men				

Women 430. Crew (Rowing) Men Heavyweight Women 431. Crew (Rowing) Lightweight Men Women X 432. Cross-country Men X Women 433. Curling Men

 $file: ///O|/Institutional\% 20 Research/Surveys/2007-08/AAA surveys 0708 website/USNews 2007-08. htm \ (38 of 73) \ [6/30/2010 \ 11:56:16 \ AM]$ 

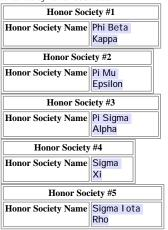
oomani Statisticai Survey (5005,2,1) Ken				
	Women			
434. Equestrian	Men			x
	Women			x
435. Fencing	Men			x
	Women			x
436. Field Hockey	Men			
	Women	x		
437. Figure Skating	Men			
	Women			
438. Football	Men	x		
	Women			
439. Golf	Men	x		
	Women			
440. Gymnastics	Men			
	Women			
441. See Team Handball (question 458)	Men			
(question 430)	Women			
442. Ice Hockey	Men			x
	Women			x
443. Lacrosse	Men	x		
	Women	x		
444. Lightweight Football	Men		x	
	Women		x	
445. Martial Arts	Men		x	x
	Women		x	x
446. Racquetball	Men		x	
	Women		x	
447. Rifle	Men			
	Women			

448. Rodeo	Men			
	Women			
449. Rugby	Men			x
	Women			x
450. Sailing	Men			x
	Women			x
451. Skiing: Alpine	Men			
	Women			
452. Skiing: Nordic	Men			
	Women			
453. Soccer	Men	x	x	
	Women	x	x	
454. Softball	Men		x	
	Women	x	x	
455. Squash	Men		x	x
	Women		x	x
456. Swimming and Diving	Men	x		x
	Women	x		x
457. Synchronized Swimming	Men			
	Women			
458. Team Handball	Men			
	Women			
459. Tennis	Men	x	x	
	Women	x	x	
460. Track and Field (indoor)	Men	x		
·	Women	x		
461. Track and Field (outdoor)	Men	x		
· 	Women	x		
462. Ultimate Frisbee	Men			x

	Women			x
463. Volleyball	Men		x	x
	Women	x	x	x
464. Water Polo	Men		x	
	Women		x	
465. Water Skiing	Men			
	Women			
466. Wrestling	Men			
	Women			

Honor Societies

467. List names of honor societies.



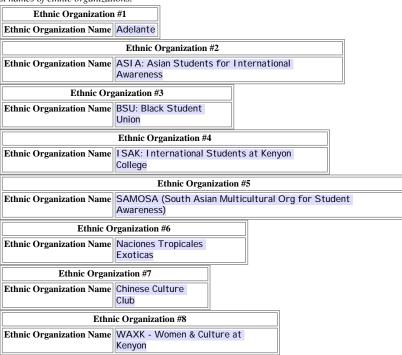
## Religious Organizations

468. List names of religious organizations.



#### Ethnic Organizations

469. List names of ethnic organizations.



## Other Organizations

470. List names of other organizations.



Other Organization	#8
Other Organization Name	Circle K
	Other Organization #9
Other Organization Name	College Township Fire Department Student Auxiliary
Other Organization	on #10
Other Organization Name	Cooking Club
Other Organi	ization #11
Other Organization Name	Cornerstones (music)
Other Organizatio	on #12
Other Organization Name	Cycling Club
Other Organ	nization #13
Other Organization Name	Danswers Co- Operative
0	ther Organization #14
Other Organization Name	ECO (Environmental Campus Organization)
Other Organization	on #15
Other Organization Name	Fencing Club
Other Orga	nization #16
Other Organization Name	Fifty-six Percent (56%)
	Other Organization #17
Other Organization Name	FLES (Foreign Language in Elementary Schools)
Other Orga	anization #18
Other Organization Name	Fools on the Hill (comedy)
Other Organiz	zation #19
Other Organization Name	Friends of Hospice
	Other Organization #20
Other Organization Name	GREAT (Gambier Repertory Ensemble Actors Theater)
Other Organ	ization #21
Other Organization Name	Habitat for Humanity
	nization #22
Other Organization Name	HI KA literary magazine
	anization #23
Other Organization Name	Horn Gallery for the Arts
	Organization #24
Other Organization Name	Horn Gallery Literary Magazine


Other Organization	#25
Other Organization Name	Hotmeals
Other Or	rganization #26
Other Organization Name	Intramural Dodgeball League
Other Organ	ization #27
Other Organization Name	K. C. Mock Trial Team
Other Organization	on #28
Other Organization Name	K.A.C. Heads
Other Organization	1 #29
Other Organization Name	MEDS
Other	r Organization #30
Other Organization Name	Kenyon College Ballroom Dance Club
Other Or	ganization #31
Other Organization Name	Kenyon College Dance Team
	er Organization #32
Other Organization Name	Kenyon College Dance and Drama Club
Other Or	ganization #33
Other Organization Name	Kenyon College Gospel Choir
Other Org	ganization #34
Other Organization Name	Kenyon College Outing Club
Other Org	ganization #35
Other Organization Name	Kenyon College Republicans
Other Orga	anization #36
Other Organization Name	Kenyon Debating Society
Other Organiz	ration #37
Other Organization Name	Kenyon Democrats
	Other Organization #38
Other Organization Name	Kenyon Information and Support Service (KISS)
Othe	er Organization #39
Other Organization Name	Kenyon Men for Social Responsibility
Other Organiz	cation #40
Other Organization Name	Kenyon NightCAPS
Other (	Organization #41
Other Organization Name	Kenyon Student Athletes (KSA)

Other Org	anization #42
Other Organization Name	KFS (Kenyon Film Society)
Other Organiz	zation #43
Other Organization Name	
Other Organizat	tion #44
Other Organization Name	Linguistics Club
Other Orga	anization #45
Other Organization Name	Martial Arts Club (KMAC)
Other Organization	1 #46
Other Organization Name	Math Club
Other Organiza	ation #47
Other Organization Name	Men's Rugby Club
Other C	Organization #48
Other Organization Name	Model United Nations (KCMUN)
	Other Organization #49
Other Organization Name	MST3Kenyon (Mystery Science Theater 3000)
	Other Organization #50
Other Organization Name	OAPP (Off-Campus Activities in Psychology Program)
Other Organizati	on #51
Other Organization Name	OhioACTION
Other Organiz	ation #52
Other Organization Name	Owl Creek Singers
Other Organizat	ion #53
Other Organization Name	Pealers (music)
	Other Organization #54
Other Organization Name	PEAS (People Endorsing Agrarian Sustainability)
Other Or	rganization #55
Other Organization Name	Persimmons literary magazine
Other Organizati	ion #56
Other Organization Name	Poets' Society
Other Organiza	ation #57
Other Organization Name	Renegade Theater
Other Organiz	ation #58
Other Organization Name	Rolla Dyer

Other Organ	ization #59
Other Organization Name	Roosevelt Institution
Other Organization	on #60
Other Organization Name	Safe
	Drives
0	ther Organization #61
Other Organization Name	SCA (Students for Creative Anachronism)
Other O	rganization #62
Other Organization Name	SCL (Senior Classical League)
Other Organization	on #63
Other Organization Name	Social Board
Other Organiz	ation #64
Other Organization Name	Squash Club of KC
Other Organiza	ation #65
Other Organization Name	Stairwells (music)
	Other Organization #66
Other Organization Name	STAND: Students Taking Action Now: Darfur
Other Organ	ization #67
Other Organization Name	Student Lectureships
Other Organi	ization #68
Other Organization Name	Take Back the Night
Other Organiza	ation #69
Other Organization Name	Take Five (music)
Other O	Organization #70
Other Organization Name	The Company (musical theater)
Other Or	rganization #71
Other Organization Name	Two Drink Minimum (comedy)
Other Organiza	ation #72
Other Organization Name	Ultimate Frisbee
Other Organi	zation #73
Other Organization Name	WKCO radio station
Other Or	ganization #74
Other Organization Name	
Other Organi	ization #75
Other Organization Name	

atistical Survey (3065,2,1) Kenyon Coll	
Other Organiza	
Other Organization Name	Yearbook History
Other Organization #7	77
Other Organization Name	AIDS
Ot	her Organization #78
Other Organization Name	BFEC Brown Family Environmental Center
Other Org	anization #79
Other Organization Name	Crozier Center for Women
Other Organ	nization #80
Other Organization Name	Kenyon Library Society
Other Organ	nization #81
Other Organization Name	Exhibitionists (art club)
Other Organ	nization #82
Other Organization Name	Art History Association
Ot	ther Organization #83
Other Organization Name	Greater Gambier Screeen Printing Society
Other Orga	anization #84
Other Organization Name	Beyond Therapy (comedy)
Other Org	ganization #85
Other Organization Name	Catalyst Children's Theater
Other Organiz	ation #86
Other Organization Name	Flach Mob Theater
Other Organizat	tion #87
Other Organization Name	
0	Other Organization #88
Other Organization Name	Kenyon Japanese Animation Society (KJAS)
Other Organizati	ion #89
Other Organization Name	Campus Senate
Other C	Organization #90
Other Organization Name	Kenyon Student Filmakers (KSF)
Other Organiza	tion #91
Other Organization Name	
Other Organizati	ion #92
Other Organization Name	

Other Organiza	tion #93	
Other Organization Name		
	Kenyon	
	Organization #94	
Other Organization Name	Horn Recording (recording)	musical
Other Organiz	ation #95	
Other Organization Name	Sound Technicians	
Other Organiza	ation #96	$\exists$
Other Organization Name	First-year Council	
Other Organizat	tion #97	
Other Organization Name	Student Council	
Other Organ	nization #98	
Other Organization Name		
Other Organiz	zation #99	
Other Organization Name	Kenyon Libertarians	
Other (	Organization #100	
Other Organization Name	GEEK (non-mainstinterests)	tream
Other Organizatio	n #101	
Other Organization Name	Yoga Dharma	
Other Organizatio	n #102	
Other Organization Name	Archery Club	
Other Organizat	ion #103	
Other Organization Name	Equestrian Team	
Oth	er Organization #10	)4
Other Organization Name	Fun@Snowden (no activities)	on-alcoholic
Other Organization	n #105	
Other Organization Name	Gaming Club	
Other Organization	#106	
Other Organization Name	I ce Hockey	
Other Organizati	on #107	
Other Organization Name	Sand Volleyball	
Other Organization	#108	
Other Organization Name	Swim Club	
Other Organization	n #109	
Other Organization Name	Sailing	



#### Popular Campus Events

# 471. List names of popular campus events.

Popular Campus Event #1		
Popular Campus Event Name	Summer Send- off	
	Popular Campus Eve	ent #2
Popular Campus Event Name	Philander's Phling ( event)	multiday mid-winter social
Popular Campus	Event #3	
Popular Campus Event Name	Battle of the Bands	
Popular Campus Eve	ent #4	

Popular Campus Event Name	Service Fair	
Popular Campus Event #5		
Popular Campus Event Name	Community Service Day	
Popular Campus Event #6		
Popular Campus Event Name	Greek Week	
Popular Campus	Event #7	
Popular Campus Event Name	Dessert Iron Chef	
Popular Campu	s Event #8	
Popular Campus Event Name	Take Back The Night	
	Popular Campus Event #9	
Popular Campus Event Name	Gay, Lesbian, Bisexual, Transgender Awareness Month	
Popular Campus Event #10		
Popular Campus Event Name	Asia History Month	
Popular Campus Event #11		
Popular Campus Event Name Latino Hispanic Month		
Popular Campus Event #	12	
Popular Campus Event Name	Diwali	
Popular Campus Event #13		
Popular Campus Event Name	Chinese New Year	
Popular Campus Event #14		
Popular Campus Event Name	Global Cafe	
Popular Campus Event #15		
Popular Campus Event Name	Martin L. King Week	
Popular Campus Event #16		
Popular Campus Event Name	Concerts, dance recitals, films, lectures, plays, poetry	
_ <del>*</del>	readings	

472 . Religious preference: Estimated religious preference percentage of fall 2007 enrolled undergraduate students. The religion listed in 472i can only be changed by updating Q9. If your school's religious affiliation appears in both 472i and one of either 472a thru 472f, then only fill out the percentage of students with that religious preference in question 472i. Only one religion can be listed in 472j. (Percentages must equal 100% to be saved).

Note. Only answer the religious preference question if it's based on a survey of students.

b.Protestant % h.don't know  c.Jewish % i.Religious affiliation (Q.9)	a.Catholic	%	g.claim no religious preference	%
c.Jewish % i.Religious affiliation (Q.9)	b.Protestant	%	h.don't know	%
	c.Jewish	%	i.Religious affiliation (Q.9)	%

d.Muslim	%	j.Other	%
e.Hindu	%	k.All other	%
f.Buddhist	%		
			100%

473. Overlap schools: List up to five institutions that are generally the biggest overlaps (in terms of number of applicants) with your institution's applicant pool. Please use the alphabetical listing of colleges and universities on the left hand side of the grid. Click on up to names of five institutions, then use the right arrow to move those schools to Overlap column. If you have to change them, click on their names and hit the left arrow to move them back.

List of Colleges	Selected Overlap Colleges

ROTC programs offered in cooperation with the Reserve Officers' Training Corps during the 2007-2008 academic year. [(check all that apply)]

474 . Army ROTC is [CDS-F3]:
Offered on campus
Offered at cooperating institution. Name
> Not offered
475 . Navy ROTC is [CDS-F3]:
Offered on campus
Offered at cooperating institution. Name
> Not offered
476 . Air Force ROTC is [CDS-F3]:
Offered on campus
Offered at cooperating institution. Name
> Not offered

HOUSING offered during the 2007-2008 academic year.

477 . Institution offers housing:

>	Yes
	No

Check all types of college-owned, -operated, or -affiliated housing available for undergraduates at your institution and specify percentages living in each type (CDS F4). Exclude students not living in these housing types from percentages.

Women's		Check if Offered	Percentages living in each type during the 2007- 2008 academic year
Women's	478 . Coed dorms	x	%
dorms  481. Sorority housing  482. Fratemity housing  483. Apartments for married students  484. Apartment for single students  X  %  %  %  %  %  %  %  %  %  %  %  %	479 . Women's dorms	x	%
Sorority housing  482 . Fraternity housing  483 . Apartments for married students  484 . Apartment for single students  485 . Special housing for disabled students  486 . Special housing for international students  487 . Cooperative housing  488 . Other housing  488 . Other housing	480 . Men's dorms		%
Fratermity housing  483 .  Apartments for married students  484 .  Apartment for single students  485 .  Special housing for disabled students  486 .  Special housing for dinabled students  487 .  Cooperative housing  488 . Other housing	481 . Sorority housing		%
Apartments for married students  484 . Apartment for single students  485 . Special housing for disabled students  486 . Special housing for international students  487 . Cooperative housing  488 . Other housing  X  %	482 . Fraternity housing	x	%
Apartment for single students  485. Special housing for disabled students  486. Special housing for international students  487. Cooperative housing  488. Other housing  X  %	483 . Apartments for married students		%
Special housing for disabled students  486 . Special housing for international students  487 . Cooperative housing  488 . Other housing	484 . Apartment for single students	x	%
Special housing for international students  487 . Cooperative housing  488 . Other housing  x	485 . Special housing for disabled students	x	%
Cooperative housing 488 . Other housing %	486 . Special housing for international students		%
housing	487 . Cooperative housing		%
1	488 . Other housing options	x	%

489 . Describe the Other school-owned/-operate	ed/-affiliated types	in question 488:
490. If question 477 was answered 'yes', provide units (rooms, apartments, houses) available for		of college-owned, -operated, or -affiliated housing your institution
and the number of undergraduates that can be o	accommodated in th	hose units
491 . Percentage of college-owned, operated or	affiliated housing	units that are (percentages must equal 100%):
Singles	%	
Doubles	%	
Triples/Suites	%	
Apartments	%	
Other	%	
	100%	
492. If question 477 was answered yes, how ma your institution have? Number of buildings	ny college-owned,	operated or -affiliated housing buildings does
493 . Average percentage of students on campu: 494 . Are students required to live in school-ow		
Yes No		
Freshman year		
Sophomore year >		
Junior year		
Senior year >		
495 . Campus housing is available for all unma	rried students rega	rdless of year:
Yes No If No, explain: (Limit 500 characters)		

# Information Technology

506 . Number of open, wired network connections available	to students:
a. In the library(excluding computer labs):	
b. In classrooms:	
c. In computer labs:	
d. Elsewhere in the school/university:	
507 . What percent of college-owned-operated or -affiliated	housing units are wired for high speed Internet access
%	
508 . Does the school/university have a wireless network?	
Yes No Yes, please continue with the next question. No, please skip to question 511.	
509 . If you have a wireless network, please indicate in whic (Please check all that apply.)	h areas in the school your wireless network is available.
In some of the libraries (excluding computer labs)	
In all the libraries	x
In some classrooms	
In all the classrooms	x
In computer labs	x
In administrative/faculty offices and work areas	x
In some of college-owned, -operated, or -affiliated housing	
In all college-owned, -operated, or -affiliated housing	x
In all school buildings and on all school property	x
510 . If you have a wireless network, please indicate the total be accommodated in the college/university.	ıl approximate number of simultaneous users that can
511 . Describe all other computer facilities/services. Do not other special formatting. Maximum number of allowable cha	
Library resources/facilities offered during the 2006-2007 a	and the 2007-2008 academic year.
512 . School has a library on campus:	
Yes No	

513 . Library Official's name:
Title:
E-mail:
Report the number of holdings at the end of 2006 - 2007 fiscal year for questions 514-518. Refer to the Academic Libraries Survey, Section D "Library Collections, FY 2000" lines 22-26, column 2 for corresponding equivalents.
514. Books, serial backfiles, and other material including government documents (line 22):
515 . Current serial subscriptions (line 26):
516 . Microforms (line 24):
517 . Audiovisual materials (line 25):
518 . E-books(line 23):
519 . School is a member of library consortium(s):
Yes No
520 . List additional library facilities/collections separated by commas and semi-colons as appropriate. Do not include bullets, paragraph breaks, special characters, or other special formatting. Maximum number of allowable characters is 500
521 . List museums and other special academic buildings/equipment on campus, specifying type separated by commas and semi-colons as appropriate. Do not include bullets, paragraph breaks, special characters, or other special formatting. Maximum number of allowable characters is 500
Regulations/rules in effect during the 2007- 2008 academic year.
522 . All students may have cars on campus:
Yes No
If No, specify: Maximum number of allowable characters is 500
523 . Percentage of all students who have cars on campus:
524 . Alcohol is permitted on campus to students of legal age:
> Yes

> Yes No	dicate whether additional restrictions apply: imum number of allowable characters is 500)	
526 . Check ot	ther policies and rules applicable to your institution:	
Class atten	e phibited	
	ance mandatory for certain services or events? If so, indicate how often students are required to attend. is not mandatory, please leave the field blank.	
	How often	
Chapel		
Convocations		
Assemblies		
Other		
Student Emple	oyment offered during the 2007- 2008 academic year.	
NOTE: Do not	t include Work-Study in this section.	
528 . Institutio	onal employment is available:	
Yes No		
529 . Percenta	age of full-time undergraduates who work on campus during 2007-2008 academic year:	
530 . Average	amount undergraduates may expect to earn per year from part-time on-campus work: \$	
531 . Part-time	e off-campus employment opportunities for undergraduates are: (check one)	
Excellent Fair		

Good Poor
532 . Freshmen are discouraged from working during first term:
Yes No
Programs/Services for Learning Disabled Students offered during the 2007-2008 academic year.
533 . Check one type that describes your school's LD Program:
Structured/Proactive/Comprehensive program
Program has separate admissions process and charges fees. Services go well beyond those that are legally mandated and the student is provided with a more structured environment. Low staff/student ratios. Compulsory student attendance. An advisor/advocate is made available to students.
> Self-directed/decentralized services
There is no separate admissions process and eligibility for services must be established by the provision of disability documentation that meets institutional standards. Services may be coordinated through the Disability Services office and are based on need as specified by the documentation. Other offices throughout the campus may also provide services and some services offered are not mandated by laws. Students' progress is not monitored.
Compliance
Most of the services and accommodations that are provided to students with learning disabilities are those required by law. This type of program can meet the needs of independent students, aware of their needs and able to develop and coordinate their own support systems.
534 . Are LD program services available to students that have not self-identified during the application process?
Yes No
535 . Number of completed self-identified LD applications received for the 2007-2008 academic year:
536 . Number of self-identified LD applicants offered admission for the 2007-2008 academic year:
537 . Number of self-identified LD applicants offered admission who enrolled for the 2007-2008 academic year:
538. Total number of undergraduate students in LD program or receiving services for the 2007-2008 academic year:
539 . LD program limited to specific number of students?:
Yes No  If yes, specify number:
Admissions

540 . Application closing deadline for LD program (mm/dd):

541 . Do students complete a separate application for admissions?
Yes No
542 . Are students simultaneously accepted to the institution and the LD program?
Yes No
543 . Does a member of the LD program sit on the admissions committee?
Yes No
544 . Are high school math waivers accepted?
Yes No
545 . Are high school foreign language waivers accepted?
Yes No
546 . Is documentation of a neuropsychological or comprehensive psycho-educational evaluation required for admission to the program?
Yes No
546 a. If YES, please check the accepted documents (check as many as apply):
X   Nelson-Denny Reading Test     SATA (Scholastic Abilities Test for Adults)     X   WAIS-IV (Wechsler Adult Intelligence Scale, 4th edition)     X   WISC-IV (Wechsler Intelligence Scale for Children, 4th edition)     X   Woodcock-Johnson Psycho-educational testing and/or Achievement Tests     Other
546 b. If question 546 is yes, testing documentation must be dated within months of application 547 . Check applicable admissions test requirements for LD students:

2008Main Statistical Survey (3065,2,1) Kenyon College			
X Admissions test requirements for LD students are the	e same as for other students.		
OR SAT Test is not required	required. Minimum scores: Verbal:	Math:	Combined:
ACT is  ▶ not required	required. Minimum scores: English:	Math:	Composite:
Diagnostic test(s) are			
Required recommended not required			
548. Child Study Team report required if student is class	sified		
Yes ➤ No			
Other:			
549 . Personal interview is: (check one)			
Required Recommended Not required			
550 . Essay is required:			
➤ Yes  No If Yes, may it be typed:  Yes  No			
551 . GED certification is accepted:			
Yes ➤ No  552 . Minimum class rank accepted:			
553 . Minimum letter grade average accepted:			
554 . Specify any admissions requirements for LD stude Maximum number of allowable characters is 500	nts that may be waived on individual basis.		
LD Services			
555. LD services are available to students who are (chec	k as many that apply):		
<b>X</b> Freshmen			

x Juniors x Seniors  56. Please select counseling serv	vices that	are offered to LD students and lis	t how often they meet, per academic year:
X Academic: times p	er acader	nic year	
X Psychological: tim	es per ac	ademic year	
X Student support groups: year	tim	es per academic	
<b>X</b> Vocational times p	er acadei	nic year	
57. Check services available to a	all LD stu	dents: (check all that apply)	
Diagnostic Testing Service		Remedial English	
Early Syllabus	x	Remedial Math	
Exam on tape or computer	x	Remedial Reading	
Extended Time for Tests	x	Special bookstore section	
Learning Center		Substitution of courses	X
		Take home exam	
Note-taking Services	x	Tape Recorders	X
		Texts on tape	X
Oral Tests		Tutors	X
Other Special Classes		Typist/Scribe	
Other testing accommodations	x	Untimed Tests	
Priority registration	x	Videotaped Classes	
Priority seating	x	Waiver of foreign language degree requirement	
Proofreading services		Waiver of math degree requirement	
Readers	x	Other	x
Reading Machines	x		
Yes No		LD program available to students	
58 a. If yes, how often does the a		dvocate meet with faculty? es the advisor/advocate meet with	times per month student? times per month

559 . Is individual tutoring available?

2008Main Statistical Survey (3065,2,	1) Kenyon College		
Yes No			
560. What is the average si	ize of tutoring	groups	?
561 . If yes, how often is in	ndividual tuto	ring available	e? (choose one)
Daily Weekly Twice per month Monthly			
562 . Other tutorial options	that are avai	lable to LD st	tudents. Check all that are available by setting:
Tutorial area	individual	group	
Time management	x		
Organizational skills	x		
Learning Strategies	x		
Content area			
Writing labs		x	
Math labs		x	
Study skills	x		
563 . Credit toward degree	is given for r	emedial cour	ses taken:
Yes			
No	I. D4 d4		
564 . Lighter course load for Yes	or LD student	is:	
> No			
565 . Additional time given	n to complete	degree:	
Yes No			
N0			
566 . Are there any addition	nal costs for l	LD program/s	services:
Yes			
> No			
Extra cost: \$ pe	er		
567 . Number of staff person	ons (excludin	g graduate stu	adents and peer tutors) available to work with LD students:
Full-time: Part-tin	ne:		
568 . Total number of grad	uate students	available to v	work with LD students 0
569 . Total number of peer	tutors availal	ole to work w	rith LD students 75
Housing			

 $file: ///O/Institutional \% 20 Research/Surveys/2007-08/AAA surveys 0708 website/USNews 2007-08. htm (62 of 73) \\ [6/30/2010 11:56:16 AM]$ 

570 . Are single rooms available to students with specific disabilities?

➤ Yes No 570 a. If yes, is a medical note required? ➤ Yes No LD Program/Unit Contact				
571 Program/Unit Name: Office of Disc	ability Services			
572 Mailing address: Kenyon College				
573 City: Gambier				
574 State: OH				
575 Zip: 43022				
576 URL for LD Program/Unit: http://v	ww.kenyon.edu/x6	50.xml		
577 . Key staff person available to work wi	th LD students:			
Name:				
Title:				
578 . Person to contact for additional inform	nation on LD program			
Name:				
Title: Phone: (740) 427-5453				
E-mail:				
579. Comments on any areas not covered a Maximum number of allowable characters  International Applicant Information for 580. Indicate test requirements for undergra	the 2007- 2008 acade aduate international ap	mic year.	·	,
and specify the minimum score that is acce				Considered if
	Require	Require for some	Recommend	submitted
TOEFL				
Paper	<u>&gt;</u>			
Computer	>			
Michigan Test				
SAT	>			
SAT Subject				
ACT	>			
581 . TOEFL may be submitted in place of  Yes  No	SAT or ACT			
582. Minimum Required Test Scores				

Test	Score												
TOEFL	Beore												
Paper													
Computer													
Michigan Test													
SAT													
Critical Reading													
Math													
Writing													
Combined													
ACT													
English													
Math													
Writing													
Composite													
583 . Average TOE  584 . If SAT/ACT/SA'  SAT/ACT/SA'  TOEFL/Michi, 585 . Advanced dep  Yes  No  586. Preapplication  Yes  No  587. Separate applic  Yes  No	SAT Subject Tests magan Test also must posit (in addition to form is required or	ay replace to taker to tuition/s	ired, checce TOEFL  n room depo	/Michiga osits requ blicants:	statement of a statement of a		ts) is rec	quired	of ii	nterna	tional	applicar	nts
588 . Application cl	osing date for inte	rnational	l applican	ts (mm/d	d):								
Fall enrollment (dat			r on a roll			ng (date i	nm/dd)		/				
Winter enrollment (	(date mm/dd)	/	or on a	rolling ba	sis begir	nning (da	te mm/c	dd)		/			
Spring enrollment (	date mm/dd)	/	or on a	rolling ba	sis begin	ning (da	te mm/c	dd)	,	/			

589 . Number of foreign countries represented by degree-seeking undergraduate nonresident aliens (Fall 2007):

or on a rolling basis beginning (date mm/dd)

590 . List up to six countries most often represented:

Summer enrollment (date mm/dd)

- 1. Bulgaria 2. China
- 3. Nepal
- 4. New Zealand
- 5. Romania

6. United Kingdom
591 . Special services offered for international applicants: (check all that apply)
English lab International student center  X Special counselors/advisors  ESL program/classes  X Host family program  X Special orientation  Other
592 . International student contact:
Name:
Title: Phone: (740) 427-5637
E-mail:
Guidance Facilities/Student Services/Campus Security offered during the 2007- 2008 academic year.
593 . Check remedial learning services offered: (check all that apply)
Math Reading X Study skills Writing Other
594 . Check additional services offered: (check all that apply)
Day care  X Health insurance  X Health service  X Nonremedial tutoring  X Placement service  X Women's Center  Other
595 . Check counseling services offered: (check all that apply)
X Academic X Birth control X Career Military X Minority student Older student X Personal X Psychological

2008Ma	in Statistical Survey (3065,2,1) Kenyon College
X	Religious Veteran student Other
X	
596	. Check services available in career placement center: (check all that apply)
Х	Alumni network
=	Career/job search classes
=	Co-op education
=	•
=	Interest inventory
=	Internships
=	Interview training
=	On-campus job interviews
X	Resume assistance
х	Other
597	. Check special programs offered for physically disabled students: (check all that apply)
X	Adaptive equipment
	Braille services
$\overline{\Box}$	Interpreters for hearing-impaired
=	Note-taking services
=	Reader services
=	Special housing
=	Special transportation
=	
=	Talking books
=	Tape recorders
X	Tutors
	Other
598	. Specify percentage of campus that is accessible to physically disabled students:
599	. OR check term that best describes accessibility of campus to physically disabled students:
	Fully
>	Partially
=	Mostly
=	Not at all
600	. Check campus safety and security services offered:
X	24-hour emergency telephones
X	24-hour foot and vehicle patrols
	Controlled dormitory access (key, security card, etc)
x	Late night transport/escort service
_	Lighted pathways/sidewalks
x	Student patrols

# Graduate Career Data for a recent typical graduating class or from a recent survey of alumni.

601 . Percentages of graduates who pursue further graduate school study:

continue immediately	%	
continue within one year	%	
continue within five years	%	
% continue within	years	
602 . Of all graduates who p	ursue further study, what percentages pursue further study in the followi	ng fields:
Business: %		
Law: %		
Medicine: %		
Dentistry: %		
Engineering: %		
Theology: %		
Education: %		
Graduate arts and sciences:	%	
Veterinary medicine:	%	
603 . Select names of gradua	te schools most often selected by your recent graduates.	
List of Colleges		Salasted Craduate Sahaala
List of Colleges		Selected Graduate Schools
List of Colleges		Selected Graduate Schools
List of Colleges		Selected Graduate Schools
List of Colleges		Selected Graduate Schools
List of Colleges		Selected Graduate Schools
List of Colleges		Selected Graduate Schools
List of Colleges		Selected Graduate Schools
List of Colleges		Selected Graduate Schools
List of Colleges		Selected Graduate Schools
List of Colleges		Selected Graduate Schools
	(view only)	Selected Graduate Schools
Full list of graduate schools of	(view only)	Selected Graduate Schools
	(view only)	Selected Graduate Schools
	(view only)	Selected Graduate Schools
	(view only)	Selected Graduate Schools

within two years of graduation: %

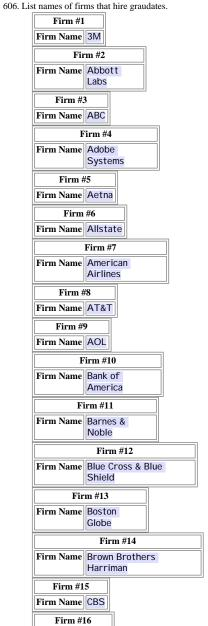
604 . Percentage of graduates who enter job market in field related to major:

%

within six months of graduation: within one year of graduation:

605. List up to three of your institution's most prominent alumni/ae along with their titles or fields of endeavor. Maximum number of allowable characters is 150.

# Firms that hire graduates



Firm Name Cisco
Firm #17
Firm #17 Firm Name Citibank
Firm #18
Firm Name Cleveland Clinic
Firm #19
Firm Name CNN
Firm #20
Firm Name Corning
Firm #21
Firm Name Delta
Firm #22
Firm Name Deutsche Bank
Firm #23
Firm Name Dow
Chemical
Firm #24
Firm Name Dupont
Firm #25
Firm Name Kodak
Firm #26
Firm Name Lilly
Firm #27
Firm Name Estee Lauder
Firm #28
Firm Name Federal Reserve
Bank
Firm #29
Firm Name Fidelity Instruments
Firm #30
Firm Name Forbes
Firm #31
Firm Name Ford Motor
Company
Firm #32
Firm Name GE
Firm #33
Firm Name Goldman Sachs
Firm #34
Firm Name Habitat for
Humanity

Firm #35	
Firm Name Houghton	
Mifflin	
Firm #36	
Firm Name I BM	
Firm #37	
Firm Name Intel	
Firm #38	
Firm Name J.P. Morgan Chase	
Firm #39	
Firm Name Kaplan	
Firm #40	
Firm Name Lehman	
Brothers	
Firm #41	
Firm Name Lockheed	
Martin	
Firm #42	
Firm Name Lexis Nexiss	
Firm #43	
Firm Name Mayo	
Clinic	
Firm #44	
Firm Name   Merrill   Lynch	
Firm #45	
Firm Name Microsoft	
Firm #46	
Firm Name MTV	
Firm #47	
Firm Name NASA	
Firm #48	
Firm Name National Geographic	
Society	
Firm #49	<u> </u>
Firm Name National Institutes of	==
Health	
Firm #50	
Firm Name New York	
Times	_
Firm #51	
Firm Name Oxford University Press	
Firm #52	
Firm Name PBS	
Firm #53	
FILIL 1133	

Firm Name		
	Corps	
Firn	n #54	
Firm Name	Americorp	
]	Firm #55	
Firm Name	Proctor & Gamble	
	Firm #56	
Firm Name	Qwest Communications	
Firm #	57	
Firm Name	RAND	
Fi	rm #58	
Firm Name	Random House	
	Firm #59	
Firm Name	SUN Microsystems	
	Firm #60	
Firm Name	The Nature Conservancy	
Fir	m #61	
Firm Name	Time Warner	
Fir	n #62	
Firm Name	Wells Fargo	
Fi	rm #63	
Firm Name	Westinghouse	
Firm	n #64	
Firm Name	World Bank	
Firm #	65	
Firm Name	Xerox	
Firm #66		
Firm Name		

Accreditation of school and programs during the 2007-2008 academic year.

607 . Check regional or national agencies that accredit your institution.

NEASC (New England Assn. of Schools and Colleges)

MSACS (Middle States Assn. of Colleges and Schools)

NCACS (North Central Assn. of Colleges and Schools)

NWCCU (Northwest Comm. of Schools and Colleges)

SACS (Southern Assn. of Colleges and Schools)

WASC (Western Assn. of Schools and Colleges)

ACCSCT (Accrediting Comm. for Career Schools/Colleges of Technology)

608. Select accrediting groups or associations that professionally accredit your undergraduate programs. Scroll to the right to make file:///O/Institutional%20Research/Surveys/2007-08/AAAsurveys/0708website/USNews2007-08.htm (71 of 73) [6/30/2010 11:56:16 AM]

and view your selections.

Accreditation List	Accreditation List Selected
Environment/Transportation during the 2007- 2008 academic year.	
609 . Select the region from which the majority of U.S. students come:	
Northeast	
Southwest	
> Midwest	
West	
Central Plains	
Northwest	
Southeast	
Middle Atlantic	
610 . Campus size: acres	
611 . Check one:	
> Campus is within one mile of city/town	
Campus is more than one mile from city/town	
612 . City/town where school is located:	
Population:	
613 . Major city closest to school:	
Population:	
Distance from campus (miles):	
614 . City where nearest international or other major airport used by your students is located:	
Distance of airport from campus (miles):	
615 . City/town where nearest other airport used by your students is located:	

Distance of airport from campus (miles):

616 . City/town where passenger train service (e.g., Amtrak) used by your students is located:
Distance of station from campus (miles):
617 . City/town where passenger bus service (e.g., Greyhound, Trailways) used by your students is located:
Distance of station from campus (miles):
618 . Public transportation (municipal bus/trolley, subway, commuter rail) serves campus:
Yes No 619 . College/university operates transportation to:
Required
> Recommended
Neither required/recommended
> Yes
No