Initial Report

Last Modified: 04/14/2015

1. Thank you for your willingness to participate!In order to improve the efficiency of campus communication, Kenyon's Office of Institutional Research would like to understand the ways in which you find out about events at Kenyon. This survey should take approximately 10 minutes. Your participation in this study is completely voluntary, and there are no penalties if you decide not to participate or if you choose to skip any questions. All of your responses are confidential. At no time will your responses be publicly linked with your name or identifying information. If you have any questions about this survey, please contact Niki Hotchkiss, Office of Institutional Research, at hotchkissn@kenyon.edu or 740-427-5163. I have read and understood the information above and I agree to participate in this survey.

| # | Answer | Bar | Response | % |
|---|--------|-----|----------|------|
| 1 | Yes | | 245 | 100% |
| 2 | No | | 1 | 0% |
| | Total | | 246 | |

| Statistic | Value |
|--------------------|-------|
| Min Value | 1 |
| Max Value | 2 |
| Mean | 1.00 |
| Variance | 0.00 |
| Standard Deviation | 0.06 |
| Total Responses | 246 |

2. How well-informed are you about events at Kenyon?

| # | Answer | Bar | Response | % |
|---|--------------------------|----------|----------|-----|
| 1 | Very well-informed | | 28 | 12% |
| 2 | Well-informed | | 105 | 45% |
| 3 | Somewhat well-informed | | 86 | 37% |
| 4 | Slightly well-informed | - | 11 | 5% |
| 5 | Not at all well-informed | | 2 | 1% |
| | Total | | 232 | |

| Statistic | Value |
|--------------------|-------|
| Min Value | 1 |
| Max Value | 5 |
| Mean | 2.37 |
| Variance | 0.62 |
| Standard Deviation | 0.79 |
| Total Responses | 232 |

3. How frequently do you attend Kenyon events?

| # | Answer | Bar | Response | % |
|---|-----------------------|-----|----------|-----|
| 1 | Once a week | | 57 | 25% |
| 2 | 2-3 times a month | | 91 | 39% |
| 3 | Once a month | | 47 | 20% |
| 4 | 2-3 times a semester | | 28 | 12% |
| 5 | Once a semester | | 6 | 3% |
| 6 | Once an academic year | | 2 | 1% |
| 7 | Never | | 1 | 0% |
| | Total | | 232 | |

| Statistic | Value |
|--------------------|-------|
| Min Value | 1 |
| Max Value | 7 |
| Mean | 2.33 |
| Variance | 1.30 |
| Standard Deviation | 1.14 |
| Total Responses | 232 |

4. How often do you attend a Kenyon event because it is:

| # | Question | Once a week | 2-3 times a month | Once a month | 2-3 times a semester | Once a semester | Once an academic year | Never | Total Responses | Mean |
|---|-----------------------------|----------------|----------------------|-----------------|-------------------------|--------------------|-----------------------|-------|--------------------|------|
| 1 | Of personal interest? | 42 | 70 | 41 | 41 | 14 | 5 | 6 | 219 | 2.79 |
| 2 | In support of your friends? | 12 | 67 | 62 | 48 | 18 | 5 | 5 | 217 | 3.13 |
| 3 | A class requirement? | 7 | 12 | 45 | 71 | 47 | 17 | 17 | 216 | 4.19 |

| Statistic | Of personal interest? | In support of your friends? | A class requirement? |
|--------------------|-----------------------|-----------------------------|----------------------|
| Min Value | 1 | 1 | 1 |
| Max Value | 7 | 7 | 7 |
| Mean | 2.79 | 3.13 | 4.19 |
| Variance | 2.14 | 1.65 | 1.93 |
| Standard Deviation | 1.46 | 1.28 | 1.39 |
| Total Responses | 219 | 217 | 216 |

$\begin{tabular}{ll} \bf 5. & {\tt During what times are you most likely to attend a Kenyon event during the school week, excluding social events?} \end{tabular}$

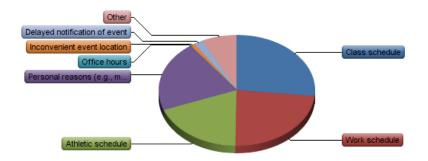
| # | Answer | Bar | Response | % |
|---|---------------------------------------------------|-----|----------|-----|
| 1 | Common Hour (11am-12pm Tues/Thurs) | | 100 | 45% |
| 2 | 4pm-7pm | | 103 | 47% |
| 3 | 7pm-10pm | | 135 | 61% |
| 4 | 10pm or later | | 28 | 13% |
| 5 | I will not attend a Kenyon event during the week. | • | 6 | 3% |

| Statistic | Value |
|-----------------|-------|
| Min Value | 1 |
| Max Value | 5 |
| Total Responses | 220 |

$\pmb{6}.\;\;$ During what times are you most likely to attend a Kenyon event during the weekend, excluding social events?

| # | Answer | Bar | Response | % |
|---|--------------------------------------------------|-----|----------|-----|
| 1 | 9am-12pm | | 12 | 5% |
| 2 | 12pm-4pm | | 115 | 52% |
| 3 | 4pm-7pm | | 140 | 64% |
| 4 | 7pm-10pm | | 115 | 52% |
| 5 | 10pm or later | | 31 | 14% |
| 6 | I will not attend a Kenyon event on the weekend. | | 12 | 5% |

| Statistic | Value |
|-----------------|-------|
| Min Value | 1 |
| Max Value | 6 |
| Total Responses | 220 |



| # | Answer | Bar | Response | % |
|---|----------------------------------------------------|-----|----------|-----|
| 1 | Class schedule | | 58 | 27% |
| 2 | Work schedule | | 51 | 24% |
| 3 | Athletic schedule | | 41 | 19% |
| 4 | Personal reasons (e.g., mealtimes, sleep schedule) | | 45 | 21% |
| 5 | Office hours | | 0 | 0% |
| 6 | Inconvenient event location | | 2 | 1% |
| 7 | Delayed notification of event | | 4 | 2% |
| 8 | Other | | 16 | 7% |
| | Total | | 217 | |

| Other |
|---------------------------------------------------|
| Group/club meetings during common hour |
| too much homework |
| Too much other homework to do etc. |
| Homework on deadlines |
| homework |
| AT |
| Extracurricular commitments (drama and dance) |
| Extracurricular schedule |
| too many other commitments, i.e. extracurriculars |
| Rehearsal Schedule |
| Homework |
| Rehearsal Schedule |
| Ballroom Practice |
| homework, or rehearsing for plays |
| homework and extracurricular obligations |

| Statistic | Value |
|--------------------|-------|
| Min Value | 1 |
| Max Value | 8 |
| Mean | 2.91 |
| Variance | 3.74 |
| Standard Deviation | 1.93 |
| Total Responses | 217 |

 $\pmb{8.}\,$ Please indicate how frequently you use the following sources to find out about Kenyon events:

| # | Question | Multiple times a day | Once a day | Several times per week | Once a week | Once a month | Once a semester | Never | I am not familiar with this source | Total Responses | Mean |
|----|-------------------------------------------------------------------|----------------------------|---------------|------------------------------|----------------|-----------------|-----------------|-------|---------------------------------------|--------------------|------|
| 1 | Allstu | 40 | 27 | 18 | 17 | 9 | 10 | 76 | 5 | 202 | 4.42 |
| 2 | Dislists (e.g., senior@kenyon.edu, bushnell_residence@kenyon.edu) | 40 | 42 | 39 | 25 | 17 | 10 | 23 | 5 | 201 | 3.42 |
| 3 | Face-to-face communication | 31 | 33 | 65 | 34 | 24 | 10 | 7 | 0 | 204 | 3.22 |
| 4 | Facebook | 31 | 25 | 49 | 35 | 25 | 7 | 29 | 1 | 202 | 3.69 |
| 5 | "Highlights on the Hill" email | 2 | 12 | 18 | 37 | 26 | 15 | 66 | 27 | 203 | 5.55 |
| 6 | Kenyon Calendar online | 1 | 5 | 5 | 10 | 22 | 38 | 100 | 19 | 200 | 6.28 |
| 7 | Newscope | 2 | 3 | 29 | 32 | 17 | 17 | 68 | 34 | 202 | 5.73 |
| 8 | Posters | 33 | 17 | 55 | 51 | 24 | 13 | 11 | 0 | 204 | 3.49 |
| 9 | Student Info | 66 | 43 | 31 | 19 | 7 | 14 | 21 | 2 | 203 | 2.97 |
| 10 | "Upcoming Kenyon Events" emails | 17 | 29 | 31 | 36 | 27 | 16 | 43 | 2 | 201 | 4.28 |
| 11 | Other | 1 | 1 | 1 | 2 | 4 | 1 | 19 | 4 | 33 | 6.21 |

Other

Word of mouth

announcements in class

Professors in-class

word of mouth

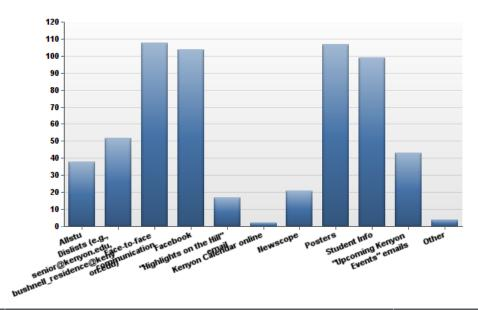
| Statistic | Allstu | Dislists (e.g., senior@kenyon.edu, bushnell_residence@kenyon.edu) | Face-to-face communication | Facebook | "Highlights on the Hill" email | Kenyon Calendar online | Newscope | Posters | Student Info | "Upcoming Kenyon Events" emails | Other |
|-----------------------|--------|----------------------------------------------------------------------|-------------------------------|----------|--------------------------------------|------------------------------|----------|---------|-----------------|------------------------------------------|-------|
| Min Value | 1 | 1 | 1 | 1 | 1 | 1 | 1 | 1 | 1 | 1 | 1 |
| Max Value | 8 | 8 | 7 | 8 | 8 | 8 | 8 | 7 | 8 | 8 | 8 |
| Mean | 4.42 | 3.42 | 3.22 | 3.69 | 5.55 | 6.28 | 5.73 | 3.49 | 2.97 | 4.28 | 6.21 |
| Variance | 6.28 | 4.21 | 2.36 | 3.68 | 3.52 | 1.87 | 3.45 | 2.66 | 4.29 | 3.97 | 2.98 |
| Standard Deviation | 2.51 | 2.05 | 1.54 | 1.92 | 1.88 | 1.37 | 1.86 | 1.63 | 2.07 | 1.99 | 1.73 |
| Total Responses | 202 | 201 | 204 | 202 | 203 | 200 | 202 | 204 | 203 | 201 | 33 |

$9. \ \ \text{How likely are you to look for an event poster in the following locations?}$

| # | Question | Very Likely | Likely | Undecided | Unlikely | Very Unlikely | Total Responses | Mean |
|---|-------------------------------------|-------------|--------|-----------|----------|---------------|-----------------|------|
| 1 | Academic building (e.g., Ascension) | 36 | 97 | 19 | 41 | 10 | 203 | 2.47 |
| 2 | Farr Hall | 5 | 21 | 19 | 64 | 89 | 198 | 4.07 |
| 3 | Gambier post office | 2 | 28 | 28 | 79 | 63 | 200 | 3.87 |
| 4 | My residence hall | 59 | 89 | 19 | 17 | 16 | 200 | 2.21 |
| 5 | Olin and Chalmers Library | 44 | 79 | 32 | 32 | 15 | 202 | 2.48 |
| 6 | Peirce Hall | 117 | 70 | 6 | 8 | 1 | 202 | 1.54 |

| Statistic | Academic building (e.g., Ascension) | Farr Hall | Gambier post office | My residence hall | Olin and Chalmers Library | Peirce Hall |
|--------------------|-------------------------------------|-----------|---------------------|-------------------|---------------------------|-------------|
| Min Value | 1 | 1 | 1 | 1 | 1 | 1 |
| Max Value | 5 | 5 | 5 | 5 | 5 | 5 |
| Mean | 2.47 | 4.07 | 3.87 | 2.21 | 2.48 | 1.54 |
| Variance | 1.31 | 1.20 | 1.09 | 1.41 | 1.45 | 0.61 |
| Standard Deviation | 1.14 | 1.09 | 1.05 | 1.19 | 1.21 | 0.78 |
| Total Responses | 203 | 198 | 200 | 200 | 202 | 202 |

$10. \ \ \, \text{Please indicate the top three sources you rely on to find out about Kenyon events:}$



| # | Answer | Bar | Response | % |
|----|-------------------------------------------------------------------|-----|----------|-----|
| 1 | Allstu | | 38 | 19% |
| 2 | Dislists (e.g., senior@kenyon.edu, bushnell_residence@kenyon.edu) | | 52 | 26% |
| 3 | Face-to-face communication | | 108 | 54% |
| 4 | Facebook | | 104 | 52% |
| 5 | "Highlights on the Hill" email | | 17 | 8% |
| 6 | Kenyon Calendar online | I | 2 | 1% |
| 7 | Newscope | | 21 | 10% |
| 8 | Posters | | 107 | 53% |
| 9 | Student Info | | 99 | 49% |
| 10 | "Upcoming Kenyon Events" emails | | 43 | 21% |
| 11 | Other | | 4 | 2% |

| Statistic | Value |
|-----------------|-------|
| Min Value | 1 |
| Max Value | 11 |
| Total Responses | 201 |

$11. \ \ \text{How far in advance of an event would you prefer to begin to see}$ advertisements for that event?}

| # | Answer | Bar | Response | % |
|---|--------------------------|-----|----------|-----|
| 1 | 1 month before the event | | 15 | 8% |
| 2 | 2 weeks before the event | | 86 | 43% |
| 3 | 1 week before the event | | 85 | 43% |
| 4 | 3 days before the event | _ | 12 | 6% |
| 5 | 1 day before the event | | 1 | 1% |
| 6 | Day of the event | | 0 | 0% |
| | Total | | 199 | |

| Statistic | Value |
|--------------------|-------|
| Min Value | 1 |
| Max Value | 5 |
| Mean | 2.49 |
| Variance | 0.55 |
| Standard Deviation | 0.74 |
| Total Responses | 199 |

$12. \ \ \text{How many email reminders do you think are appropriate for an event in the week preceding that event?}$

| # | Answer | Bar | Response | % |
|---|-----------|-----|----------|-----|
| 1 | None | | 1 | 1% |
| 2 | 1-2 | | 115 | 58% |
| 3 | 3-5 | | 79 | 40% |
| 4 | 6-8 | | 3 | 2% |
| 5 | 9 or more | | 1 | 1% |
| | Total | | 199 | |

| Statistic | Value |
|--------------------|-------|
| Min Value | 1 |
| Max Value | 5 |
| Mean | 2.44 |
| Variance | 0.32 |
| Standard Deviation | 0.56 |
| Total Responses | 199 |

13. Do you have a Facebook account?

| # | Answer | Bar | Response | % |
|---|-------------------------------|-----|----------|-----|
| 1 | Yes, and I check it frequenly | | 161 | 81% |
| 2 | No | | 6 | 3% |
| 3 | Used to but don't anymore | | 4 | 2% |
| 4 | Yes, but I rarely use it | | 28 | 14% |
| | Total | | 199 | |

| Statistic | Value |
|--------------------|-------|
| Min Value | 1 |
| Max Value | 4 |
| Mean | 1.49 |
| Variance | 1.14 |
| Standard Deviation | 1.07 |
| Total Responses | 199 |

14. Have you had a Facebook account when enrolled as a student at Kenyon?

| # | Answer | Bar | Response | % |
|---|--------|-----|----------|-----|
| 1 | Yes | | 3 | 75% |
| 2 | No | | 1 | 25% |
| | Total | | 4 | |

| Statistic | Value |
|--------------------|-------|
| Min Value | 1 |
| Max Value | 2 |
| Mean | 1.25 |
| Variance | 0.25 |
| Standard Deviation | 0.50 |
| Total Responses | 4 |

$15. \ \ \text{Have you "liked" any Facebook pages related to Kenyon offices (e.g., Library and Information Services, Student Activities Office)?}$

| # | Answer | Bar | Response | % |
|---|--------|-----|----------|-----|
| 1 | Yes | | 86 | 45% |
| 2 | No | | 104 | 55% |
| | Total | | 190 | |

| Statistic | Value |
|--------------------|-------|
| Min Value | 1 |
| Max Value | 2 |
| Mean | 1.55 |
| Variance | 0.25 |
| Standard Deviation | 0.50 |
| Total Responses | 190 |

$16. \ \ \text{Have you "liked" any Facebook pages related to Kenyon student organizations (e.g., The Horn Gallery, Peer Counselors)?}$

| # | Answer | Bar | Response | % |
|---|--------|-----|----------|-----|
| 1 | Yes | | 132 | 70% |
| 2 | No | | 57 | 30% |
| | Total | | 189 | |

| Statistic | Value |
|--------------------|-------|
| Min Value | 1 |
| Max Value | 2 |
| Mean | 1.30 |
| Variance | 0.21 |
| Standard Deviation | 0.46 |
| Total Responses | 189 |

$17. \ \ \ \ When you had a Facebook account, did you "like" any pages related to Kenyon offices (e.g., Library and Information Services, Student Activities Office)?$

| # | Answer | Bar | Response | % |
|---|--------|-----|----------|-----|
| 1 | Yes | | 1 | 33% |
| 2 | No | | 2 | 67% |
| | Total | | 3 | |

| Statistic | Value |
|--------------------|-------|
| Min Value | 1 |
| Max Value | 2 |
| Mean | 1.67 |
| Variance | 0.33 |
| Standard Deviation | 0.58 |
| Total Responses | 3 |

| # | Answer | Bar | Response | % |
|---|--------|-----|----------|-----|
| 1 | Yes | | 1 | 33% |
| 2 | No | | 2 | 67% |
| | Total | | 3 | |

| Statistic | Value |
|--------------------|-------|
| Min Value | 1 |
| Max Value | 2 |
| Mean | 1.67 |
| Variance | 0.33 |
| Standard Deviation | 0.58 |
| Total Responses | 3 |

$19. \ \ \, \text{Are you aware of the online Kenyon events calendar} \\ \text{(calendar.kenyon.edu)?}$

| # | Answer | Bar | Response | % |
|---|--------------------------------|-----|----------|-----|
| 1 | Yes, and I check it regularly. | | 5 | 3% |
| 2 | Yes, but I rarely check it. | | 130 | 65% |
| 3 | No. | | 65 | 33% |
| | Total | | 200 | |

| Statistic | Value |
|--------------------|-------|
| Min Value | 1 |
| Max Value | 3 |
| Mean | 2.30 |
| Variance | 0.26 |
| Standard Deviation | 0.51 |
| Total Responses | 200 |

$20. \ \ \text{Why do you rarely check the calendar?}$

| # | Answer | Bar | Response | % |
|---|----------------------------------------------------|-----|----------|-----|
| 1 | It does not contain the events I am interested in. | | 10 | 8% |
| 2 | It is difficult to find. | | 5 | 4% |
| 3 | It is difficult to use. | | 12 | 9% |
| 4 | I forget about it. | | 86 | 66% |
| 5 | Other | | 17 | 13% |
| | Total | | 130 | |

Other

Use when needed

prefer using google calendar because it shows my class/work/extracurricular schedule also

Usually if there is an event I'm interested in, I find out from other sources.

get enough info from other sources

I rely on the upcoming events email to tell me what's on the calendar.

I already get allstu and student info emails about all the events occurring.

No one cares

I don't use google calendar; it's unhelpful.

Most groups don't seem to use it

All of the above

I don't need it

all of the above

not all events are on the calendar

I don't find it necessary because of the abundant student-infos and posters about upcoming events

other sources are more readily available

MEhh

all of the above

| Statistic | Value |
|--------------------|-------|
| Min Value | 1 |
| Max Value | 5 |
| Mean | 3.73 |
| Variance | 1.00 |
| Standard Deviation | 1.00 |
| Total Responses | 130 |

$21. \ \ \text{Would you be interested in learning more about the Kenyon calendar?}$

| # | Answer | Bar | Response | % |
|---|--------|-----|----------|-----|
| 1 | Yes | | 36 | 56% |
| 2 | No | | 28 | 44% |
| | Total | | 64 | |

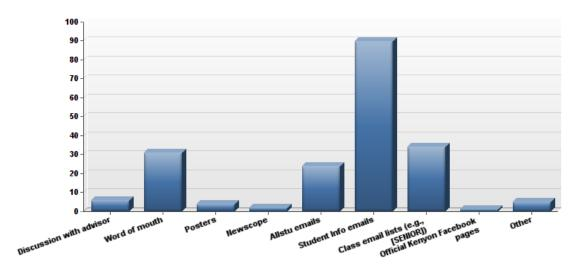
| Statistic | Value |
|--------------------|-------|
| Min Value | 1 |
| Max Value | 2 |
| Mean | 1.44 |
| Variance | 0.25 |
| Standard Deviation | 0.50 |
| Total Responses | 64 |

22. In what way would you like to find out more about the Kenyon calendar?

| # | Answer | Bar | Response | % |
|---|---------------------------------------------------|-----|----------|-----|
| 1 | Through email. | | 33 | 92% |
| 2 | Through a short voluntary workshop. | | 0 | 0% |
| 3 | Through an organization with which I am involved. | | 2 | 6% |
| 4 | Other | | 1 | 3% |
| | Total | | 36 | |

| Oth | ner |
|------|--------------|
| Post | ters in Olin |

| Statistic | Value |
|--------------------|-------|
| Min Value | 1 |
| Max Value | 4 |
| Mean | 1.19 |
| Variance | 0.45 |
| Standard Deviation | 0.67 |
| Total Responses | 36 |



| # | Answer | Bar | Response | % |
|---|------------------------------------|-----|----------|-----|
| 1 | Discussion with advisor | | 6 | 3% |
| 2 | Word of mouth | | 31 | 16% |
| 3 | Posters | | 4 | 2% |
| 4 | Newscope | | 2 | 1% |
| 5 | Allstu emails | | 24 | 12% |
| 6 | Student Info emails | | 90 | 46% |
| 7 | Class email lists (e.g., [SENIOR]) | | 34 | 17% |
| 8 | Official Kenyon Facebook pages | | 1 | 1% |
| 9 | Other | | 5 | 3% |
| | Total | | 197 | |

| Other |
|----------------------------------------------------------------------------------------------------------------------------------------|
| Kenyon website |
| Kenyon Website |
| The website/the academic calendar published on the website at the beginning of the yr- I write all those dates in my personal planner. |
| Google |
| snapchatlol |

| Statistic | Value |
|--------------------|-------|
| Min Value | 1 |
| Max Value | 9 |
| Mean | 5.27 |
| Variance | 3.54 |
| Standard Deviation | 1.88 |
| Total Responses | 197 |

24. How many student organization dislists are you subscibed to?

| # | Answer | Bar | Response | % |
|---|-----------|-----|----------|-----|
| 1 | None | | 13 | 7% |
| 2 | 1-2 | | 55 | 28% |
| 3 | 3-5 | | 89 | 45% |
| 4 | 6-8 | | 36 | 18% |
| 5 | 9 or more | | 3 | 2% |
| | Total | | 196 | |

| Statistic | Value |
|--------------------|-------|
| Min Value | 1 |
| Max Value | 5 |
| Mean | 2.80 |
| Variance | 0.76 |
| Standard Deviation | 0.87 |
| Total Responses | 196 |

 $25.\;$ Right now, students receive text message alerts for safety emergencies. If available, would you like the option to receive text message alerts from Kenyon for any of the following? Check as many as you wish. (Please note: you will not immediately be receiving messages about the choices you select. Your choice will indicate to us what you would like to be available.)

| # | Answer Bar | Response | % |
|---|-----------------------------------------------------------------------------------------|----------|-----|
| 1 | Athletic team scores | 33 | 17% |
| 2 | Course information (e.g., assignments, cancellations, room change) | 99 | 51% |
| 3 | Important deadlines (e.g., registration, housing lottery) | 103 | 53% |
| 4 | Maintenance alerts (water or power outages, road closures, boil alerts, etc.) | 118 | 60% |
| 5 | Major Kenyon news events | 57 | 29% |
| 6 | Reminders about upcoming Kenyon events | 16 | 8% |
| 7 | Other | 2 | 1% |
| 8 | I do not want to receive text message alerts from Kenyon (except for emergency alerts). | 43 | 22% |

Other

Major Kenyon news events--but only if they're INCREDIBLY important

 $Course\ info\ in\ cancellations\ and\ room\ change,\ but\ not\ assignments$

| Statistic | Value |
|-----------------|-------|
| Min Value | 1 |
| Max Value | 8 |
| Total Responses | 196 |

$\textbf{26.} \ \ \text{Would you be interested in subscribing to an email list based on specific interests (e.g. [PsychInfo], [ArtInfo])?}$

| # | Answer | Bar | Response | % |
|---|----------------|-----|----------|-----|
| 1 | Definitely yes | | 48 | 24% |
| 2 | Probably yes | | 93 | 47% |
| 3 | Maybe | | 42 | 21% |
| 4 | Probably not | | 10 | 5% |
| 5 | Definitely not | | 4 | 2% |
| | Total | | 197 | |

| Statistic | Value |
|--------------------|-------|
| Min Value | 1 |
| Max Value | 5 |
| Mean | 2.13 |
| Variance | 0.83 |
| Standard Deviation | 0.91 |
| Total Responses | 197 |

Text Response

There really needs to be a way that the mandatory dislists are monitored. I shouldn't be receiving random, unnecessary emails from student groups because of the residence

Limit the usage of residence hall dislists and major dislists as a means to send as many emails to as many people as possible. I should not be receiving an email about a political science related event via a math majors dislist. These dislists are too frequently abused.

Student info should not be used for constant reminders of things like Kenyon Carryout and Nitebites. Advertisements to start and join organizations would be a good use of student info. however.

The amount of emails we receive is a pain. I receive so many emails that are really intended for a very specific group of people. I would prefer that student events and other dates/activities were posted on some sort of online forum that I could check and sort through that was separate from email. I would prefer that my email was mostly used for information from my professors, my classmates, and administration. Having to sort through 40 emails a day to get to the pertinent emails seems like a waste of time.

I would prefer fewer e-mails per day

Please for the sake of our sanity reduce the number of emails that MESA sends. They're wonderful folks doing wonderful things but they don't need to send 10+ emails for every single event that they host. In general, restrictions should be set on how many emails are sent out advertising one event. We get too many emails. Any measure to reduce the number of emails we receive (like the department-specific list idea) would be greatly appreciated. Thank you!

Make it against policy to abuse the residence hall dislists. The emails from NiteBites and Kenyon Carry Out to these lists is not only inappropriate, it is a risk to student safety; once students begin to filter these emails into a separate folder which they don't check, they will miss important information from their CAs and ADs.

I do like receiving emails about different events, but sometimes I do not get information right away. I did not know the date the end of semester surveys were due. That would have been helpful.

Stop spamming emails.

When making decisions about informing people via text message, please be aware that many people on campus do not possess smartphones, but rather basic flip-phones for example, so unnecessarily long texts can be cumbersome to read/receive.

I don't think the issue with people not attending events is a lack of communication so much as a lack of time. Kenyon students are very busy and have a lot of homework, and so that leaves little time for attending talks and such.

Athletic and social events

The subscription-based email list idea is fantastic, I would love to use it. Part of the reason that I do *not* generally rely on emails for communication about events is that the vast majority of event-related emails are irrelevant or not of interest to me. So, if I could subscribe to specific lists that interest me and ONLY receive emails related to those, it would mean a much stronger communication line.

People abuse the dislists. Things like resident hall dislists keep being used by people for personal interest, like advertising for Nite Bites and looking for lost coats. Mediums like allstu already exist for this purpose and forcing people to receive these emails seems unfair. Either moderation is needed to these dislists, or rules need to be made about what can and can't be shared on them with punishments for breaking those rules.

If the student-info emails about a specific event did not repeat so much, students would probably be more inclined to pay attention to them the first time they get them.

I would argue that if you created a subscription-based email list, people who may be interested in a single event (but maybe don't want to be subscribed for the whole year) would miss out, since they would not receive those emails.

We need a better system for StudentInfo. It's too selective, so a lot of info falls through the cracks and ends up in less informative places. This means that we end up losing numbers at events because a moderator decided certain information wasn't valuable enough to pass on. Also, we don't need 10 emails saying the same thing. If the moderator is passing them up, he or she should only send one with the same info.

I really check my email for information about current class scheduling and assignments, registering for classes, getting ready to leave for break, test-week policies, and the housing lottery. If emails about registration and the housing lottery were to start earlier and be clearly noted with the usual all-capitals subject-line, that would be helpful in allowing my peers and I more time to prepare!

E-mails are the most effective way to communicate, but other areas such as posters and word of mouth are good too.

Less volume. When I get multiple emails a day I am more likely to just delete without reading and I know I am not alone in this vein of thinking.

Student Info emails have become virtually useless to me. They used to crowd my inbox and cause me to overlook the more important and pertinent emails and so now I have them automatically sorted into another inbox. I usually rely on word of mouth to learn about important events and interesting things, though I do sometimes miss out on good speakers and the like because I rarely check my student-info box. I like the idea of a more streamlined distribution list subscription service that students can sign up for. That way, I won't have to sift through repetitive emails about things that I know I wouldn't be able to do.

N/A

A lot of organizations blast out tons of emails in the weeks prior to events. I think the number of emails pertaining to an event should be limited to a specific number (i.e one 3 weeks prior to events, two in the 2 weeks prior to the event and 3 in the week of event.) Also, free access to the dorm dislists should NOT be allowed

Make it more difficult to Bcc Kenyon students and easier to send allstu emails

Student Info needs to be approved as soon as they are sent - there should not be a delay. bcc residence halls and bcc class dislists so annoying and I with people wouldnt send event info through these dislists. The "dislist abuse" is an indication of the overflow of email on the normal channels, ie studentinfo and allstu.

I get very annoyed when I get e-mails about events related to issues/departments I am uninterested/uninvolved in. I would like e-mails to be stream-lined by department and interest. For example, if I do not study music or practice an instrument, I do not want to see reminders to sign up for music lessons.

All-stus are really overwhelming and there are too many of them, so it is tough to filter through all of the information I receive daily. I would suggest subscription based lists, text messages, Facebook events, and posters as advertising methods. One email is fine, but not more than three.

It gets really frustrating receiving so many emails a day. I miss a lot of important emails because it is hard to read everything. Emails should be targeted at specific groups of people or people who have indicated interest. Emails should rarely be sent to the entire campus.

Student Infos need to be better regulated and filtered

If student info emails could be compiled into one daily email with links to the information about the events currently sent out individually through student info, that would be great. It would be nice to get just one email that still has all the information but through links rather than individual emails.

We receive too many emails so people rarely read them.

| Statistic | Value |
|-----------------|-------|
| Total Responses | 31 |

28. class

| Value | Total |
|-------|-------|
| FY | 59 |
| SR | 72 |
| JR | 37 |
| so | 78 |