America's Best College 2009 Main Statistical Survey

U.S. News & World Report

Kenyon College (3065, 2, 1) 04/13/2009

SURVEY DEADLINE APRIL 13, 2009
!!!!!!!IMPORTANT: PLEASE READ BEFORE PROCEEDING!!!!!!!!

Please use Internet Explorer to complete the survey.

If you have any questions, please contact the researcher assigned to your school, **Anthony Calabrese**, at **(202) 955-2042** or via e-mail.

0. Survey Contacts-Whom should we notify when the survey is available to be completed?

The contacts below receive all communication (URL for the survey, passwords, user names, etc.) from U.S. News regarding this survey for your institution for our online data collection for America's Best Colleges. Please review and update as necessary. Each contact must have a valid email address. If a contact is no longer valid, please delete it.

Name:		
Job Title:		
E-Mail:		
Phone:	(740) 427-5703	extension:
Fax:	(740) 427-5824	
Name:		
Job Title:		
E-Mail:		
Phone:	(740) 427-5632	extension:
Fax:	(740) 427-5824	

General Information (CDS A1): If any of the general information is incorrect, please enter the correct information. Note that cross-references to Common Data Set items appear in parentheses as (CDS xx), next to our questions. Questions 1-8, 28, 30, 31 and 32 are not able to be updated online. If the responses to any of these questions need to be updated, please copy or print the affected questions, mark your corrections, and fax the changes to **Anthony Calabrese**, at 202-955-2263. Please be sure to include your institution name and user name code on your fax.

1. Namunivers	e of college of ity:		Kenyon College		
2. Maila address	0	Ransom Hall			
3. City:	Gambier				
4. State:	Ohio				
5. Zip:	43022- 9623	Internation applicable	1 1		
6. Main phone:	(74 500	0) 427- 00	International Pl applicable):	none (If	

7. Source of institutional control(CDS A2) Please CHECK the one best response:

file:///O|/Institutional% 20Research/Surveys/2008-09/AAAsurveys0809website/USNews2008-09.htm (1 of 73) [6/30/2010 11:02:50 AM]

Public Private Proprietary 8. In what year was your institution founded? 1824
9. Religious Affiliation (please specify, if no religious affiliation, leave blank)
10. Which of the following best describes the campus setting of your institution? Please CHECK the one best response:
Major city City Suburban Rural 11. Academic Year Calendar (CDS A4)Which of the following best describes your institution's academic year calendar? Please CHECK the one best response: Semester Quarter Trimester 4-1-4 Continuous Other(please describe)
12. Degrees Offered by your Institution (CDS A5): Which of the following degrees does your institution grant? Please CHECK all that apply:
Master's Doctoral Certificate Diploma Associate Transfer Associate Post-bachelor's certificate Post-master's certificate First professional First professional Certificate Cer
13. President's name: Dr. S. Georgia Nugent 14. Phone: (740) 427-5111 15. Fax: (740) 427-2335 16. Email:
17. Public Relations Contacts: Please list up to two public relations contacts for your institution. These contacts will receive the embargoed ranking information prior to the official rankings release. Please do not list the survey contacts here. The survey contacts will also receive the embargoed information prior to the official release.
Name: Shawn Presley
Email: preslevs@kenvon.edu

2009Main Statistical Survey -- (3065,2,1) Kenyon College

 $file: ///O/Institutional \% 20 Research/Surveys/2008-09/AAA surveys 0809 website/USNews 2008-09. htm (2 of 73) \\ [6/30/2010 11:02:50 AM]$

If there are entries in questions 42 or 43, questions 44, 50, and 51 must also be completed or ALL of the data

If there are entries in questions 36, 37, or 38, questions 39, 41, 49, and 51 must also be completed or the ALL of

the data that you have entered will not be able to be saved and will be deleted.

that you have entered will not be able to be saved and will be deleted.

If there are entries in questions 45, 46, or 47 questions 48, 50, and 51 must also be completed or ALL of the data that you have entered will not be able to be saved and will be deleted.

Question 51 must be the sum of questions 49 + 50 or ALL of the data that you have entered will not be able to be saved and will be deleted.

Last, in all cases questions 49 and 51 must be completed in order to submit the survey.

	2008 Full-Time Enrollment		2008 Part-Time Enrollment	
Undergraduates	Men	Women	Men	Women
36 . Degree- seeking, first- time freshmen	218	238	0	0
37 . Other first- year, degree- seeking	2	4	0	0
38 . All other degree- seeking	553	620	0	0
39 . Total degree- seeking (Sum of 36 +37+38)	773	862	0	0
40 . All other undergraduates enrolled in credit courses	0	1	1	7
41 . Total undergraduates (Sum of 39+40)	773	863	1	7
First-Professional	Men	Women	Men	Women
42 . First-time, first- professional students	0	0	0	0
43 . All other first- professionals	0	0	0	0
44 . Total first- professional (Sum of 42+43)	0	0	0	0
Graduate	Men	Women	Men	Women
45 . Degree- seeking, first-time	0	0	0	0
46 . All other degree- seeking	0	0	0	0

47 . All other graduates enrolled in credit courses	0	0	0	0
48 . Total graduate (Sum of 45+46 +47)	0	0	0	0

- 49 . Total 2008 enrollment, all undergraduates 1,644
- 50 . Total 2008 enrollment, all graduate and professional students $\underline{\textbf{0}}$
- 51 . GRAND TOTAL sum of (49+50) 2008 Enrollment

 $Last\ year's\ enrollment\ data\ is\ provided\ for\ your\ reference.$

	2007 Full-Time Enrollment		2007 Part-Time Enrollment	
Undergraduates	Men	Women	Men	Women
52 . Degree-seeking, first- time freshmen				
53 . Other first-year, degree- seeking				
54 . All other degree- seeking				
55 . <i>Total degree-seeking</i> (Sum of 52+53+54)				
56 . All other undergraduates enrolled in credit courses				
57 . <i>Total undergraduate</i> (Sum of 55+56)				
First-Professional	Men	Women	Men	Women
58 . First-time, first- professional students				
59 . All other first- professionals				
60 . <i>Total First- Professional</i> (Sum of 58+59)				
Graduate	Men	Women	Men	Women
61 . Degree-seeking, first-time				
62 . All other degree- seeking				
63 . All other graduates enrolled in credit courses				

+62+63)

- 65 . Total 2007 enrollment of undergraduates :
- 66 . Total 2007 enrollment, all graduate and professional students :
- 67 . GRAND TOTAL (Sum of 65+66) 2007 Enrollment :

Enrollment by Racial & Ethnic Category (CDS B2) Please provide the number of degree-seeking undergraduate students in each racial or ethnic category, as reported on the IPEDS Fall Enrollment Survey 2008 as of Oct. 15, 2008 (or your institution's official fall reporting date).

Note: Degree seeking undergraduates (2nd column) should include the degree seeking, first-time, first year students in column one.

	Degree-seeking first-time, first year students	Degree-seeking Undergraduates
68 . Non-resident aliens		
69 . Black, non-Hispanic		
70 . American Indian or Alaskan Native		
71 . Asian or Pacific Islander		
72 . Hispanic		
73 . White, non-Hispanic		
74 . Race/ethnicity unknown		
75 . Total (sum of 68 through 74)		

Number of degrees awarded by your institution from July 1, 2007 to June 30, 2008. (CDS B3)

76 . Certificate/diploma	
77 . Associate degrees	
78 . Bachelor's degrees	
79 . Post-bachelor's certificates	
80 . Master's degrees	
81 . Post-master's certificates	
82 . Doctoral degrees	

83 . First professional degrees	
84 . First professional certificates	

Six-Year Graduation Rate for the 2002 Entering Class. The following questions ask for information needed to calculate the six-year graduation rate for the cohort of full-time, first-time, bachelor's (or equivalent) degree-seeking undergraduate students who entered your institution in the Fall of 2002. This number INCLUDES students who entered your institution during the Summer term preceding Fall of 2002.

If Fall 2002 cohort data are not available, provide data for Fall 2001 cohort. It's very important to U.S. News to receive the Fall 2002 cohort data. If your institution needs to wait until after the IPEDS Spring 2009 collection in order to supply the Fall 2002 cohort, please do so.

Fall 2001 cohort	Fall 2002 cohort
85 A. (CDS B4) Initial 2001 cohort of first-time, full-time, bachelor's (or equivalent) degree-seeking undergraduate students	85 B. (CDS B4) Initial 2002 cohort of first-time, full-time, bachelor's (or equivalent) degree-seeking undergraduate students
86 A. (CDS B5) Of the initial 2001 cohort, how many did not persist and did not graduate for the following reasons: deceased, permanently disabled, armed forces, foreign aid service of the federal government, or official church missions; Total allowable exclusions	86 B. (CDS B5) Of the initial 2002 cohort, how many did not persist and did not graduate for the following reasons: deceased, permanently disabled, armed forces, foreign aid service of the federal government, or official church missions; Total allowable exclusions
87 A. (CDS B6) Final 2001 cohort, after subtracting the number of students under allowable exclusions	87 B. (CDS B6) Final 2002 cohort, after subtracting the number of students under allowable exclusions
88 A. (CDS B7) Of the initial 2001 initial cohort, how many completed the program by Aug. 31, 2005	88 B. (CDS B7) Of the initial 2002 initial cohort, how many completed the program by Aug. 31, 2006
89 A. (CDS B8) Of the initial 2001 cohort, how many completed the program after Aug. 31, 2005 and by Aug. 31, 2006	89 B. (CDS B8) Of the initial 2002 cohort, how many completed the program after Aug. 31, 2006 and by Aug. 31, 2007
90 A. (CDS B9) Of the initial 2001 cohort, how many completed the program after Aug. 31, 2006 and by Aug. 31, 2007,	90 B. (CDS B9) Of the initial 2002 cohort, how many completed the program after Aug. 31, 2007 and by Aug. 31, 2008,
91 A. (CDS B10) Total graduating within six years (sum of CDS questions B7, B8, and B9) or by Aug. 31, 2007	91 B. (CDS B10) Total graduating within six years (sum of CDS questions B7, B8, and B9) or by Aug. 31, 2008
92 A. (CDS B11) Six-year graduation rate for 2001 cohort (Equal to CDS question B10/CDS B6) %	92 B. (CDS B11) Six-year graduation rate for 2002 cohort (Equal to CDS question B10/ CDS B6) %

Historical six-year graduation rates.

Please verify (or enter, if missing) the percent of first-time, full-time, degree-seeking freshmen who entered in:

- 93 . Fall 2000 and completed a bachelor's degree from your school before fall 2006
- 94 . Fall 1999 and completed a bachelor's degree from your school before fall 2005
- 95. Freshman retention rate (CDS B22) For the cohort of all first-time, full-time, bachelor's degree-seeking undergraduate students who entered your institution in fall 2007 (or the preceding summer term), what percentage was

enrolled at your institution in fall 2008 (i.e. enrolled on the date your institution calculates its official enrollment for fall 2008)? Note that the initial cohort can be adjusted ONLY for the number of students who departed to serve in the armed services, on official church missions, or in a recognized foreign aid service of the U.S. government; who died, or who became

permanently disabled.

Historical retention rates Please confirm the following historical freshman retention rates (calculated as above). The percentage of first-time, full-time, degree-seeking freshman who entered in:

96 . Fall of 2006 and returned to your institution in fall 2007?

97 . Fall of 2005 and returned to your institution in fall 2006?

98 . Fall of 2004 and returned to your institution in fall 2005?

First-time, first-year (freshman) students (CDS C1): Provide the number of degree-seeking, first-time, first-year students who applied, were admitted, and enrolled (full- or part-time) in fall 2008. Include early decision, early action, and students who began studies during summer in this cohort. Applicants should include only those students who fulfilled the requirements for consideration for admission (i.e., who completed actionable applications) and who have been notified of one of the following actions: admission, non-admission, placement on waiting list, or application withdrawn (by applicant or institution). Admitted applicants should include wait-listed students who were subsequently offered admission. Fall 2007 data is included for your reference.

	Fall 2008	Fall 2007
99 . Total men applied		
100 . Total women applied		
101 . Total applications		
102 . Total men admitted		
103 . Total women admitted		
104 . Total men and women admitted		
105 . Total full-time, first-time, first-year (freshman) men enrolled		
106 . Total part-time, first-time, first-year (freshman) men enrolled		
107 . Total full-time, first-time, first-year (freshman) women enrolled		
108 . Total part-time, first-time, first-year (freshman) women enrolled		

99Main Statistical Survey (3065,2,1) Kenyon College	
109 . Total first-time, first-year enrolled, men and women, full- and part- time (Sum of 105 through 108)	
reshman wait-listed students (students who met admission space availability) (CDS C2) :	on requirements but whose final admission was contingen
10 . Do you have a policy of placing students on a waiting li	st?
f yes, please answer the questions below for the fall 2008 dmissions:	
11. Number of qualified applicants offered a place on waiting list	849
12. Number accepting a place on the waiting list	321
13. Number of wait-listed students admitted	9
dmission Requirements	
ligh school completion requirement (CDS C3) 14 . Check the appropriate box to identify your high school comp	letion requirement for degree-seeking entering students:
High school diploma is required and GED is accepted	
High school diploma is required and GED is not accepted	
High school diploma or equivalent is not required	
15. Does your institution require or recommend a general college	e-preparatory program for degree-seeking students? (CDS C4)
> Require	
Recommend	
Neither require nor recommend	
istribution of high school units required and/or recommende ourse units required and/or recommended of all or most degree-se udy or its equivalent). If you use a different system for calculating	eeking students using Carnegie units (one unit equals one year of
, , , , , , , , , , , , , , , , , , ,	

	Units Required	Units Recommended
Total academic units (Sum of 116 thru 123 excluding 118b)		
116 . English		
117 . Mathematics		
118 . Science		
118b . Of these, units that must be lab		
119 . Foreign language		
120 . Social studies		
121 . History		

122 . Academic electives	
123 . Computer Science	
124 . Visual / Performing Arts	
125 . Other (specify) Fine Arts	

Basis for Selection

126 . Do you have an open admission policy, under which virtually all secondary school graduates or students with GED equivalency diplomas are admitted without regard to academic record, test scores, or other qualifications? (CDS C6) If yes, check which applies:
Yes No Open admission policy as described above for all
127 . students:
Open admission policy as described above for most students, but:
128 . Selective admission for out-of-state students
129 . Selective admission to some programs
130 . Other
Explain. Please do not include bullets, paragraph breaks, special characters, or other special formatting. (500 characters maximum)

Relative importance of each of the following academic and nonacademic factors in your first-time, first-year, degree-seeking (freshman) admission decisions. (CDS C7) Please mark one column from each row.

	Very Important	Important	Considered	Not Considered
Academic				
131 . Rigor of secondary school record	>			
132 . Class rank		>		
133 . Academic GPA	>			
134 . Recommendation(s)	>			
135 . Standardized test scores		>		
136 . Application essay	>			
Nonacademic				

137 . Interview		>		
138 . Extracurricular activities		>		
139 . Talent/ability		>		
140 . Character/personal qualities	>			
141 . First generation			>	
142 . Alumni/ae relation			>	
143 . Geographical residence			>	
144 . State residency			>	
145 . Religious affiliation/commitment				>
146 . Racial/ethnic status			>	
147 . Volunteer work			>	
148 . Work experience			>	
149 . Level of applicant's interest	>			
AT and ACT Policies (CDS C	8)			

SAT and ACT Policies (CDS C8)

150 . Does your institution make use of SAT, ACT, or SAT Subject Test scores in admission decisions for first-time, first-year, degree-seeking applicants?

>	l Yes.	please	continue	with	the	next	question

Yes, please continue with the nex

No, please skip to question 193.

If yes, select the appropriate boxes to reflect your institution's policies for use in admission for Fall 2010. (CDS C8A)

	Required	Recommended	Required for some	Considered if submitted	Not Used	Row Not Applicable
151 . SAT or ACT	>					
152 . ACT Only						
153 . SAT Only						
154 . SAT and SAT Subject Tests or ACT				>		
155 . SAT Subject Tests				>		

156. If your institution will make use of the ACT in **admission** decisions for first-time, first-year, degree-seeking applicants for **Fall 2010**, please indicate which ONE of the following applies: (CDS C8B)

ACT with Writing component required	
ACT with Writing component recommended	

> ACT with or without Writing component accepted

157. Please indicate how your institution will use the SAT or ACT essay component. Check all that apply: (CDS C8C)

	SAT essay	ACT essay
For admission		
For placement		
For advising		
In place of an application essay		
As a validity check on the application essay		
No college policy as of now		
Not using essay component	x	x

In addition, does your institution use applicants' test scores for placement or counseling? 158 . Placement:

Yes No

159 . Counseling:

Yes No

Does your institution use the SAT, SAT Subject Tests or the ACT for placement only? If so, please mark the appropriate boxes below:

	PLACEMENT					
	Require	Recommend	Require for some			
160 . SAT						
161 . SAT Subject Tests						
162 . ACT						
163 . SAT or ACT						

164 . Latest date by which SAT or ACT scores must be received for fall-term admission (MM/DD):

165. Latest date by which SAT Subject Tests scores must be received for fall-term admission (MM/DD):

166. If necessary, use this space to clarify your test policies (e.g., if tests are recommended for some students, or if tests are not required of some students). Do not include bullets, paragraph breaks, special characters, or other special formatting: Maximum number of allowable characters is 500

Test Score Submission (CDS C9): In the following questions, please provide the percent and number of first-time, firstyear students enrolled in fall 2008 who submitted national standardized (SAT/ACT) test scores. Include information for ALL enrolled, first-time, first-year (freshman) degree-seeking students -- full, or part-time-- who submitted test scores, including students who began studies during summer, international students and nonresident aliens, and students admitted under special arrangements. Do not include partial test scores (e.g., mathematics scores but not critical reading for a category of students) or combine other standardized test results (such as TOEFL) in these items. Do not convert SAT scores to ACT scores and vice versa.

167.	How many	first-time,	first-year	(freshman)	degree-seeking	students w	ho enrolled	in fall 2008	8 submitted	I SAT
score	s? 353									

168 . What percent of first-time, first-year (freshman) degree-seeking students who enrolled in fall 2008 submitted SAT scores? %

169. How many first-time, first-year (freshman) degree-seeking students who enrolled in fall 2008 submitted ACT scores? 203

170 . What percent of first-time, first-year (freshman) degree-seeking students who enrolled in fall 2008 submitted

ACT scores?

Note: The 25th percentile is the score that 25 percent scored at or below; the 75th percentile score is the one that 25 percent scored at or above. We have provided the data that you submitted last year for reference.

Fall 2008			Fall 2007		
	25th Percentile	75th Percentile		25th Percentile	75th Percentile
171 . SAT Critical reading			SAT Critical reading		
172 . SAT Math			SAT Math		
173 . SAT Writing			SAT Writing		
174 . SAT Essay			SAT Essay		
175 . ACT Composite			ACT Composite		
176 . ACT English			ACT English		
177 . ACT Math			ACT Math	,	,
178 . ACT Writing			ACT Writing		,

Percent of first-time, first-year (freshman) students enrolled in fall 2008 with scores in each range:

	SAT Critical Reading	SAT Math	SAT Writing
179 . 700-800	%	%	%
180 . 600-699	%	%	%
181 . 500-599	%	%	%
182 . 400-499	%	%	%

183 . 300-399	%	%	%
184 . 200-299	%	%	%
	100%	100%	100%

	ACT Composite	ACT English	ACT Math
185 . 30-36			
	%	%	%
186 . 24-29			
	%	%	%
187 . 18-23			
	%	%	%
188 . 12-17			
	%	%	%
189 . 6-11			
	%	%	%
190 . Below 6			
	%	%	%
	100%	100%	100%

Average Test Scores: Please enter average test scores for "freshmen" enrolling in fall of 2008. "Freshman" includes all full- and part-time, first-time, first-year (freshman) students who enrolled in fall of 2008, including students who began studies during the summer, international students and nonresident aliens, and students admitted under special arrangements.

Average Test Scores	SAT Critical reading	SAT Math	SAT Writing	ACT Composite Score
191 . 2008 enrolled freshmen				
192 . 2007 enrolled freshmen Last year's data is provided for your reference.				

(CDS C10). Please enter the percent of all degree-seeking, first-time, first-year (freshmen) students who had high school class rank within each of the following ranges. "Freshman" includes all full- and part-time, first-time, first-

year (freshman) students who enrolled in fall of 2008, including students who began studies during the summer, international students and nonresident aliens, and students admitted under special arrangements. We have provided the data that was submitted last year for your reference.

Note: Please report information just for those students from whom you collected high school class rank information

	Fall 2008	Fall 2007	
193 . % in top tenth of high school graduating class	%	%	
194 . % in top quarter of high school graduating class	%	%	
195 . % in top half of high school graduating class	%	%	
196.% in bottom half of high school graduating class	%	%	
Note: Top half(195) + bottom half(196) = 100%			
197 . % of total first-time, first- year (freshman) students who submitted high school class rank	%	%	

198. Were test scores of the following groups of students who provided test score information included in the calculation of SAT and ACT scores for first-time, first-year (freshman) degree-seeking students who enrolled in fall of 2008?

	Yes	No	Not Applicable
All international students	>		
All minority students	>		
All student athletes	>		
All legacy/children of alumni admits	>		
All special admission arrangements			>
All students who began studies in summer 2008			>

(CDS C11). Percentage of all enrolled, degree-seeking, first-time, first-year (freshman) students who had high school grade-point averages within each of the following ranges (using 4.0 scale). Report information only for those students from whom you collected high school GPA.

199 . Percent who had GPA of 3.75 and higher	
	%
200 . Percent who had GPA between 3.50 and 3.74	
	%
	,

201 . Percent who had GPA between 3.25 and 3.49	
201 . Fercent who had GFA between 3.23 and 3.49	
	%
202 . Percent who had GPA between 3.00 and 3.24	
	%
	90
203 . Percent who had GPA between 2.50 and 2.99	
	%
204 . Percent who had GPA between 2.00 and 2.49	
	%
205 . Percent who had GPA between 1.00 and 1.99	
	%
206 . Percent who had GPA below 1.00	
	%
	100%
	10070

207 . What percent of total, first-time, first-year freshman students who enrolled in the fall of 2008 submitted high school GPA? (CDS C12) %

208. What was the average high school GPA of all first-time, first-year students who enrolled in the fall of 2008 and submitted GPA? Please state to ONE decimal place. Report information only for those students from whom you collected high school GPA.

%

208 a. What percent of first-time, first-year fall 2008 students had a GPA between 2.5 and 3.5, inclusive?

208 b. What was the GPA of first-time, first-year fall 2008 students at the 25th and 75th percentile?

	25th	75th
GPA		

<u></u>			
Δ	pplication Fe	e (CDS C13)	
		` '	
20)9 . Does you	r institution have a	n application fee?

Yes No

210 . Amount of application fee: \$

211. Can the fee be waived for applicants with financial need?

> Yes No

212. Is the application fee refundable:

Yes

Application Closing Date (CDS C14)

213. Does your institution have an application closing date?

Yes No (rolling)
214 . Application closing date(mm/dd): (Fall)
215 . Priority date (mm/dd): /
216. Are first-time, first-year students accepted for terms other than the fall? (CDS C15):
Yes No
217. Notification to Applicants of Admission Decision Sent (CDS C16) Please mark only one
On a rolling basis beginning (date mm/dd): By (date mm/dd): Other:
218. Reply policy for admitted applicants (CDS C17) Please mark only one
Must reply by (date mm/dd): / No set date:
Must reply by May 1 or within weeks if notified thereafter Other:
219 . Deferred admission: (CDS C18) Does your institution allow students to postpone enrollment after admission?
Yes No
220 . If yes, maximum period of postponement:
221 . Early admission of high school students: (CDS C19) Does your institution allow high school students to enroll as full-time, first-time, first-year (freshman) students one year or more before high school graduation?
Yes No
222 . Early Decision Admissions (CDS C21) Does your institution offer an early decision plan for first-time, first-year (freshman) applicants for fall enrollment? (Note: an early decision plan allows students to apply early and be notified of an admission well in advance of the regular notification date and asks students to commit to attending if accepted.)
Yes, please continue with the next question. No, skip to question 230.
223 . First or only early decision plan closing date (mm/ dd)

2009Main Statistical Survey -- (3065,2,1) Kenyon College

224 . First or only early decision plan notification date (mm/dd)	/		
225 . Other early decision plan closing date (mm/dd)	/		
226 . Other early decision plan notification date (mm/dd)	/		
227 . Number of early decision applications received by your institution for fall 2008 entering class			
228 . Number of applicants admitted under early decision plan for fall 2008 entering class			
229 . Number of applicants enrolled under early decision plan for fall 2008 entering class.			
Yes, please continue with the next question. No, skip to question 236. 230b . Is your early action plan a "restrictive" plan under early plans?	r which you lin	nit students from	applying to other
Yes No			
231 . What is the closing date for submitting early action applications? (mm/dd)	1	/	
232 . What is the notification date for submitting early a applications? (mm/dd)	ction	/	
233 . Number of early action applications received by you institution for fall 2008 entering class?	our		
234 . Number of applicants admitted under early action 2008 entering class?	plan for fall		
235 . Number of applicants enrolled under early action 2008 entering class?	plan for fall		

236 . If SAT Subject Tests are required or recommended, specify which ones:

<u>Test</u>	Required	Recommended
English		
Literature		
History and Social Studies		

US History (formerly American History and Social Studies)		
World History		
Mathematics		
Mathematics Level I (formerly Mathematics IC)		
Mathematics Level II (formerly Mathematics IIC)		
Science		
Biology E/M		
Chemistry		
Physics		
Languages		
Chinese with listening		
French		
French with listening		
German		
German with listening		
Spanish		
Spanish with listening		
Modern Hebrew		
Italian		
Latin		
Japanese with listening		
Korean with listening		
Check special requirements for adm	ission to spe	cific programs
237. Portfolio required of art program applic	cants	
238. Audition required of music program ap	plicants	
239. Audition required of dance program ap	plicants	
240. Audition required of theatre program applicants		
241. R.N. required of nursing program appli	cants	
242. Others:		

List special programs or policies for applicants who are not normally admissible due to academic deficiencies and/or economic disadvantages.
243. HEOP 244. EOP 245. Conditional admission 246. other:
Other Admissions Policies/Procedures 247. Campus visit is:
Required Recommended Neither required/recommended 248. Admission interview is:
249. Off-Campus admissions interviews: ➤ may be arranged with an admission representative may not be arranged with an admission representative are not available 250. Tuition deposit amount \$ 350
251 . Check one: Tuition deposit is nonrefundable Tuition deposit is partially refundable
Tuition deposit is refundable (MM/DD) 252. Amount of housing deposit (CDS C17) 0
253 . Refundable if student does not enroll? Yes, in full Yes, in part No
TRANSFER ADMISSION
Fall Applicants
254 .Does your institution enroll transfer students? (CDS D1): ➤ Yes No (If no, please skip questions 255 to 282 and go to Question 283)
255. If yes, may transfer students earn advanced standing credit by transferring credits earned from course work completed at other colleges/universities?
➤ Yes No

Provide the number of students who applied, were admitted, and enrolled as degree-seeking transfer students in fall 2008. (CDS D2)

	Applicants	Admitted Applicants	Enrolled Applicants
256 . Men	63	7	2
257 . Women	79	10	4
258 . Total	142	17	6

Indicate all items required of transfer students to apply for admission: (CDS D5)

standing from prior institution(s)

Application for Admission - Transfers
259 . Indicate terms for which transfers may enroll: (CDS D3)
x Fall
Winter
x Spring
Summer
260 . Must a transfer applicant have a minimum number of credits completed or else must apply as an entering freshman? (CDS D4)
Yes
▶ No
261 . If yes, what is the minimum number of credits?

	Required of All	Recommended of All	Recommended of Some	Required of Some	Not required
262 . High school transcript	>				
263 . College transcript(s)	>				
264 . Essay or personal statement	>				
265 . Interview		>			
266 . Standardized test scores	>				
267 . Statement of good	>				

268. If a minimum high school grade point average is required of transfer applicants, specify (on a 4.0 scale) (CDS D6):

269 . If a minimum college grade point average is required of transfer applicants, specify (on a 4.0 scale) (CDS D7):

270 . List any other application requirements specific to transfer applicants. Do not include bullets, paragraph breaks, special characters, or other special formatting: (CDS D8) Maximum number of allowable characters is 500

List application priority, closing, notification, and candidate reply dates for transfer students. If applications are reviewed on a continuous or rolling basis, place a check mark in the "Rolling admission" column. (CDS D9)

	Priority Date	Closing Date	Notification Date	Reply Date	Rolling Admission
271 . Fall (mm/ dd)	/	/	/	/	
272 . Winter (mm/dd)	/	/	/	/	
273 . Spring (mm/dd)	/	/	/	/	
274 . Summer (mm/dd)	/	/	/	/	

275 . Does a	n open admission	policy, if reporte	ed, apply to tra	nsfer students?	(CDS D10)
Yes					
> No					

276 . Describe additional requirements for transfer admission, if applicable. Do not include bullets, paragraph breaks, special characters, or other special formatting. (CDS D11) Maximum number of allowable characters is 500

Transfer Credit Policies

277. Report the lowest gra	ade (0-100) earned for any course that may be transferred for credit (CDS D12):
278. Maximum number of	credits or courses that may be transferred from a two-year institution (CDS D13):
Number U type:	nit credits courses
279. Maximum number of	credits or courses that may be transferred from a four-year institution (CDS D14):
	nit type: credits courses credits that transfers must complete at your institution to earn an associate degree (CD.
D15): 281 . Minimum number o	f credits that transfers must complete at your institution to earn a bachelor's degree (CD)

282 . Describe other transfer credit policies. Do not include bullets, paragraph breaks, special characters, or other

special formatting. (CDS D17) Maximum number of allowable characters is 500

Undergraduate Alumni Giving: Please enter information on undergraduate alumni giving, as defined below. As noted, *exclude* students who earned only graduate degrees and undergraduates who didn't graduate from your institution.

What was the number of <u>undergraduate</u> alumni of record at your institution? (Alumni of record are former full- or partime students with an undergraduate degree from your institution and for whom you have a current address.)

- 283 . Number of undergraduate alumni of record in 2007-2008? 15,630
- 284 . Number of undergraduate alumni of record in 2006-2007? (provided for your reference) 14,353

What was the number of undergraduate alumni solicited at least once during the year?

- 285 . Number of undergraduate alumni of record solicited in 2007-2008? 14,549
- 286. Number of undergraduate alumni of record solicited in 2006-2007? (provided for your reference) 13,487

What was the number of <u>undergraduate</u> alumni donors for your institution in the following years? (*Alumni donors are alumni with undergraduate degrees from your institution who made one or more gifts for either current operations or capital expenses during the specified academic year)*

- 287. Number of undergraduate alumni donors in 2007-2008? 6,156
- 288 . Number of undergraduate alumni donors in 2006-2007? (provided for your reference) 5,552

Note:For colleges with graduate schools, the alumni-giving data reported to U.S. News will be different than what was submitted to the Council for Aid to Education in its annual Voluntary Support of Education Survey.

Faculty Salaries 2008 - 2009 Academic Year: Please report salaries for full-time instructional faculty, defined as full time faculty whose regular assignment is instruction. *Include* those on paid leave. *Exclude* administrative officers with titles such as dean, librarian, and registrar, even if they devote time to instruction. *Exclude* non-professorial rank faculty with title of instructor, lecturer or no-rank. *Exclude* faculty on unpaid leave, but *include* visitors who are temporarily replacing them. Full-time salaries other than 9- or 12-month should be converted to an academic year before inclusion. If you are not able to separate fringe benefits from salary, you may indicate the combined figure in the total expenditures column.

Note: These definitions and the line references refer to those found in the annual AAUP survey of faculty compensation.

Faculty By Contract Length	Number of Faculty (Sec.Ia, b, lines 1-3, Cols 1 & 6)	Salary Expenditures (Sec.Ia,b, lines 1-3, Cols 2 & 7)	Fringe Benefit Expenditures (Sec. IIa,b, Line 12)	Total Expenditures (Salary and Fringe Benefits)
289 . Professor, 9-month	58	\$ 5,342,288	\$ 1,759,217	\$ 7,101,505
290 . Associate professor, 9-month	56	\$ 3,815,121	\$ 1,294,909	\$ 5,110,030
291 . Assistant professor, 9-month	42	\$ 2,447,314	\$ 722,688	\$ 3,170,002
292 . Professor, 12- month		\$	\$	\$
293 . Associate professor, 12-month		\$	\$	\$

294 . Assistant professor, 12-month		\$	\$	\$
--	--	----	----	----

(CDS I-1). Please report number of instructional faculty members in each category for Fall 2008. Include faculty who are on your institution's payroll on the census date your institution uses for IPEDS/AAUP. Fall 2007 data is provided for your reference.

The following definition of full-time instructional faculty is used by the American Association of University Professors (AAUP) in its annual Faculty Compensation Survey (the part-time definitions are not used by AAUP). Instructional faculty is defined as those members of the instructional-research staff whose major regular assignment is instruction, including those with released time for research. Use the chart below to determine inclusions and exclusions:

	Full- time	Part-time
(a) instructional faculty in preclinical and clinical medicine, faculty who are not paid (e.g., those who donate their services or are in the military), or research-only faculty, post-doctoral fellows, or pre-doctoral fellows	Exclude	Include only if they teach one or more non-clinical credit courses
(b) administrative officers with titles such as dean of students, librarian, registrar, coach, and the like, even though they may devote part of their time to classroom instruction and may have faculty status	Exclude	Include if they teach one or more non-clinical credit courses
(c) other administrators/ staff who teach one or more non-clinical credit courses even though they do not have faculty status	Exclude	Include
(d) undergraduate or graduate students who assist in the instruction of courses, but have titles such as teaching assistant, teaching fellow, and the like	Exclude	Exclude
(e) faculty on sabbatical or leave with pay	Include	Exclude
(f) faculty on leave without pay	Exclude	Exclude
(g) replacement faculty for faculty on sabbatical leave or leave with pay	Exclude	Include

Full-time instructional faculty employed on a full-time basis for instruction (including those with released time for research)

Part-time instructional faculty: Adjuncts and other instructors being paid solely for part-time classroom instruction.

 $file: ///O|/Institutional\% 20 Research/Surveys/2008-09/AAA surveys/0809 website/USNews 2008-09. htm (24 of 73) \\ [6/30/2010 11:02:50 AM]$



Also includes full-time faculty teaching less than two semesters, three quarters, two trimesters, or two four-month sessions. Employees who are not considered full-time instructional faculty but who teach one or more non-clinical credit courses may be counted as part-time faculty.

Minority faculty: includes faculty who designate themselves as black, non-Hispanic; American Indian or Alaskan native; Asian or Pacific Islander; or Hispanic.

Doctorate: includes such degrees as Doctor of Education, Doctor of Juridical Science, Doctor of Public Health, and Doctor of Philosophy degree in any field such as arts, services, education, engineering, business, or public administration.

First-professional: includes the fields of dentistry (DDS or DMD), medicine (MD), optometry (OD), osteopathic medicine (DO), pharmacy (DPharm or BPharm), podiatric medicine (DPM), veterinary medicine (DVM), chiropractic (DC or DCM), law (JD) and theological professions (MDiv, MHL).

Terminal degree: the highest degree in a field: example, M. Arch (architecture) and MFA (master of fine arts).

2008 Instructional Faculty Members

Note: Items 300, 301, 302 and 302a must sum up to item 295	Full time	Part time	Total
295 . Total number of instructional faculty	152	36	188
296 . Total number who are members of minority groups	20	4	24
297 . Total number who are women	62	19	81
298 . Total number who are men	90	17	107
299 . Total number who are non-resident aliens (international)	2	0	2
300 . Total number with doctorate, first professional, or other terminal degree	149	23	172
301 . Total number whose highest degree is a master's but not a terminal master's	3	13	16
302 . Total number whose highest degree is a bachelor's	0	0	0
302 a. Total number whose highest degree is unknown or other	0	0	0
302 b. Total number in stand-alone graduate professional programs in which faculty teach virtually only graduate-level students	0	0	0

303 . Total number	137	21	158
whose highest degree is a Doctorate			

2007 Instructional Faculty Members

			200
Note: Items 309, 310, 311 and 311a must sum up to item 304	Full time	Part time	Total
304 . Total number of instructional faculty			
305 . Total number who are members of minority groups			
306 . Total number who are women			
307 . Total number who are men			
308 . Total number who are non-resident aliens (international)			
309 . Total number with doctorate, first professional, or other terminal degree			
310 . Total number whose highest degree is a master's but not a terminal master's			
311 .Total number whose highest degree is a bachelor's			
311 a. Total number whose highest degree is unknown or other.			
311 b. Total number in stand-alone graduate professional programs in which faculty teach virtually only graduate-level students			
312 . Total number whose highest degree is a Doctorate			

Student to Faculty Ratio: (CDS I-2) Report the Fall 2008 ratio of full-time equivalent students (full-time plus 1/3 part time) to full-time equivalent instructional faculty (full time plus 1/3 part time). In the ratio calculations, exclude both faculty and students in stand-alone graduate or professional programs such as medicine, law, veterinary, dentistry, social work, business, or public health in which faculty teach virtually only graduate level students. Do not count undergraduate or graduate student teaching assistants as faculty.

313 . Fall 2008 student to faculty ratio: to 1 (based on students and faculty)

314 . Fall 2007 student to faculty ratio (provided for your reference): to 1

Undergraduate Class Size (CDS I-3): In the table below, please use the following definitions to report information about the size of classes and class sections offered in the Fall 2008 term. Fall 2007 data provided for your reference.

Class Sections: A class section is an organized course offered for credit, identified by discipline and number, meeting at a stated time or times in a classroom or similar setting, and not a subsection such as a laboratory or discussion session. Undergraduate class sections are defined as any sections in which at least one degree-seeking undergraduate student is enrolled for credit. Exclude distance learning classes and noncredit classes and individual instruction such as dissertation or thesis research, music instruction, or one-to-one readings. Exclude students in independent study, co-operative programs, internships, foreign language taped tutor sessions, practicums, and all students in one-on-one classes. Each class section should be counted only once and should not be

duplicated because of course catalog cross-listings.

Class Subsections: A class subsection includes any subsection of a course, such as laboratory, recitation, and discussion subsections that are supplementary in nature and are scheduled to meet separately from the lecture portion of the course. Undergraduate subsections are defined as any subsections of courses in which degree-seeking undergraduate students enrolled for credit. As above, exclude noncredit classes and individual instruction such as dissertation or thesis research, music instruction, or one-to-one readings. Each class subsection should be counted only once and should not be duplicated because of cross-listings.

Using the above definitions: Please report for each of the following class-size intervals the number of class sections and class subsections offered in Fall 2008. For example, a lecture class with 800 students who met at another time in 40 separate labs with 20 students should be counted once in the "100+" column in the class section column and 40 times under the "20-29" column of the class subsections table.

Number of Class Sections with Undergraduates Enrolled. Undergraduate Class Size (provide numbers)

315 . Class Sections:

	2-9	10-19	20-29	30-39	40-49	50-99	100+	Total
2008 Undergraduate Class Sections								
2007 Undergraduate Class Sections								

316. Class Subsections:

	2-9	10-19	20-29	30-39	40-49	50-99	100+	Total
2008 Undergraduate Class Subsections								

Graduate Teaching Assistants

317 . Of the "undergraduate class sections'	' entered above for fall 2008,	how many officially la	ist a graduate teaching
assistant as the primary instructor? 0			

318	If you can't	provide the	number	faccietante	please indicate why:
JIO.	1) you can i	provide me	number of	ussisiums,	pieuse muicuie wny.

>	Not applicable - don't use graduate teaching assistants
	Not available - don't track use of teaching assistants

319 . Of the "undergraduate class subsections" reported above for fall 2008, how many officially list a graduate teaching assistant as the primary instructor? O

320. If you can't provide a count, please indicate why:

>	Not applicable - don't use graduate teaching assistants
	Not available - don't track use of teaching assistants

321. Unique Qualities during the 2008-2009 academic year.

As part of each entry in a much-expanded directory of colleges and universities, U.S. News would like to feature a brief description of the school's mission and unique qualities. Please provide a thoughtful summary of what makes your school special. What are its special strengths and attributes? What is it not? Maximum number of allowable characters is 4000. Please do not include bullets, paragraph breaks, special characters, or other special formatting.

Curriculum/Academic and programs offered are for the 2008-2009 academic year.

POPULAR MAJORS (CDS J) The first table below lists the most popular majors for 2007 graduates as reported to U.S. News during 2008. In the second table below for 2008 Graduates, identify the five majors with the largest percent of bachelor's degrees conferred between July 1, 2007 and June 30, 2008 from your institution by entering the CIP 2000 code next to the name. Then list the percent of students graduating with degrees in those fields. Please visit this link: CIP 2000 codes and check it carefully before entering data. Only five majors can be entered. U.S. News will only accept CIP 2000 codes for questions 322, 323 and 324. For more information on CIP 2000, visit: http://nces.ed.gov/ipeds/web2000/cip2000.asp.

Question 322:

2007 Graduates						
CIP Major Name	CIP Code Number	Percent of Graduates				
English Language and Literature, General						
Psychology, General						
International Relations and Affairs						
History, General						
Political Science and Government, General						

2008 Graduates						
CIP Major Name	CIP Code Number	Percent of Graduates				
English Language and Literature, General						
Psychology, General						
Political Science and Government, General						
History, General						
Economics, General						

Note: When reporting majors in Question 323 below, please do not list majors in conjunction with a concentration, emphasis, minor, or subject area. Concentrations, etc., may be reported in question 324.

These two questions use the CIP 2000.

Under the box titled "Majors Available", please click on a subject to highlight the Major category. This will open another box directly below which lists the sub-categories of majors (CIP code numbers with up to 4 digits to the right of the decimal place). The sub-categories are arranged by ascending CIP code number. Highlight a major offered by clicking on it (you may click and drag your mouse to highlight multiple selections). Then, click on the button in the middle column with the arrow pointing to the right. Clicking on this button moves the CIP code number of your selection into the right

column titled "Majors Offered". To undo a selection, highlight the CIP code number in the "Majors Offered" column and click on the button with the arrow pointing to the left. There is no limit on the number of majors that can be stored in the "Majors Offered" column. The HTML file will only display the CIP code, not its name. U.S. News will only accept CIP 2000, for more information on CIP 2000 visit: http://nces.ed.gov/ipeds/web2000/cip2000.asp

323 . Select majors leading to bachelor's degree:

Majors available	Majors offered

Full list of majors offered(view only)

324 . Select minors and other miscellaneous programs offered for undergraduates.

Minors available	Minors offered

Full list of minors offered(view only)

Academic Offerings and Policies

	Offered?	Participation rate
325 . Accelerated program	x	%
326 . Cooperative (work-study) plan program		%
327 . Cross-registration		%
328 . Distance learning		%
329 . Double major	x	%
330 . Dual enrollment		%
331 . English as a second language (ESL)		%
332 . Exchange student program (domestic)		%
333 . External degree program		%
334 . Honors program	x	%
335 . Independent study	x	%
336 . Internships	x	%
337 . Liberal arts/career combination	x	%
338 . Student-designed major	x	%
339 . Study abroad	x	%
340 . Teacher certificate program		%

 $file: //O/Institutional \% 20 Research/Surveys/2008-09/AAA surveys 0809 website/USNews 2008-09. htm (30 of 73) \\ [6/30/2010 11:02:50 AM]$

341 . Weekend college					
		%	_		
342 . Other		%			
		70			
ndergraduate Academic Programs of S	Study				
lease check each academic program off ese programs during their undergraduc				duating seniors who have participated in	
ese programs auring meir undergraduc	me years. 10 v	tew a tist of definitions fo	,	i ins section click <u>nere.</u>	This section cuck here.
	Offered?	Participation rate			
343 . First-year Experiences					
, ,		%			
344 . Service Learning					
		%			
345 . Senior Capstone or Culminating Academic Experiences	x				
•		%			
346 . Writing in the Disciplines		%			
347 . Undergraduate Research/Creative	x				
Projects		%			
348 . Learning Communities					
		%			
reas in which all or most students are i	required to co	mplete some course work	i	prior to graduation: (CDS E3) (check	prior to graduation: (CDS E3) (check
many as apply)			-	······································	
349 . Arts/fine arts	x]	-	350 . Humanities	350 . Humanities
351 . Computer literacy				352 . Mathematics	352 . Mathematics
353 . English (including composition)		_		354 . Philosophy	354 . Philosophy
355 . Foreign languages	x			356 . Sciences (biological or physical)	
	l l			358 . Social science	
357 . History				338 . Social science	358 . Social science
359 . Other	x				
Describe:					

2009Main Statistical S	Survey (3065,2	1) Kenyon College				
Minor is requi			n>			
361 . General	education/	core curricul	lum is requ	ired:		
Yes No						
362 . Physical	l education	is required f	or graduat	ion:		
Yes No Number of unit	its required:	l	credits	courses		
363 . Religion	theology i	s required fo	r graduatio	on:		
Yes No						
Number of uni	its required:	unit:	credits	courses		
364 . Cooperd	ative educa	tion program	s offered (d	check as many as apply)		
Agriculture					Home Economics	
Art					Humanities	
Business					Natural Science	
Computer Sc	eience				Social/Behavioral Science	
Education					Technologies	
Engineering					Vocational Arts	
Health Profe	ssions					
Other Describe:						
365 . Teacher	certificatio	ons offered (c	heck as mo	ny as apply)		
Early childhood		Special Education				
Elementary		Vo-tech				
Middle/ Junior High		Adult Education				
Secondary		Bilingual/				

Yes No	d under	graduate stud	lents may t								
> No				ake graduate-level class	es at your school	ol:					
58 Chack no											
s offered):	re-profe	essional progi	rams that a	re designed specifically	as preparation fo	for gradua	te study (chec	k as many			
Pre-law	X	Pre- dentistry	x								
Pre- medicine	х	Pre- theology	x								
Pre- veterinary science	X	Pre- optometry									
Pre- pharmacy											
Other	x	,									
		ojj-campus s	emester-av	yay (or term-away) study	y programs (chec	ck as man	y as offered):				
Washington S	Semeste	r (American U		vay (or term-away) study		ck as mang					
Washington S					1	UN Semes	ter	m (Washington, D.C.)			
	r	r (American U		x	1	UN Semes	ter				
Sea Semester	r Film Stu	r (American U		x	,	UN Semes American Oak Ridge	ter Studies Program Science Semes				
Sea Semester Los Angeles l	Film Stu	r (American U udies Center		x	1	UN Semes American Oak Ridge AuSable In Program (I	ter Studies Program Science Semes	ster (TN)	x		
Sea Semester Los Angeles Washington C	Film Stu Center P	r (American U udies Center	niversity)	x x	1	UN Semes American Oak Ridge AuSable In Program (I	ter Studies Program Science Semes astitute of Envir	ster (TN)	x —		
Sea Semester Los Angeles Washington C	Film Stu Center P	r (American U udies Center Program ogram (IL)	niversity)	x x	1	UN Semes American Oak Ridge AuSable In Program (I	ter Studies Program Science Semes astitute of Envir	ster (TN)	x —		
Sea Semester Los Angeles I Washington O Newberry Lit New York Str Other Describe:	Film Stu Center P brary Protudio Pro	r (American U udies Center Program ogram (IL) ogram (AICAE	niversity)	X X X X X X X X X X X X X X X X X X X		UN Semes American Oak Ridge AuSable In Program (I	ter Studies Program Science Semes astitute of Envir	ster (TN)	x —		

2009Main Statistical Survey -- (3065,2,1) Kenyon College

009Main Statistical Survey (3065,2,1) Kenyon College					
71. Select countries in which study abroad is offer	red.				
Countries		Countries Selected			
	ı	1	J		

College Credit and placement options offered during the 2008- 2009 academic year.

	Credit only	Placement only	Credit and/or placement
373 . College Entrance Examination Board (CEEB) Advanced Placement			>
374 . College-Level Examination Program (CLEP)			
375 . CLEP subject exams			
376 . Regents College Exams (RCE)			
377 . Home school portfolio			
378 . DANTES subject standardized tests			
379 . School's own challenge exams		>	

2009Main Statistical Survey (3065,2,1) Kenyon College		
380 . Relevant military experience		
381 . Relevant life experience		
382 . International Baccalaureate		>
383 . Credit/placement offered for CEEB scores of: (check as many as a 2 2 3 4 x 4 x 5	upply)	

384 . Describe credit and placement programs other than the above and options available, separated by commas or semi-colons as appropriate. Do not include bullets, paragraph breaks, special characters, or other special formatting. Maximum number of allowable characters is 500

Combined-degree Programs

385. List names of combined-degree programs.



Consortia

386. List names of consortia.

Consortium #1				
Consortium Name	Five Colleges of			
	Ohio			

Student Activities/Social Organizations/Societies/ offered during the 2008- 2009 academic year.

387 . Number of social fraternities on campus:

388 . Number of fraternities with chapter houses:

389 . Number of social sororities on campus:

390 . Number of sororities with chapter houses:

Other Student Characteristics (CDS F1): Please provide the percentages of first-time, first-year (freshman) degree-seeking students and all degree-seeking undergraduates enrolled in Fall 2008 who fit the following categories.

	First-time, First-year Students (Freshman), Fall 2008	Undergraduates Fall 2008
391 . % who are from out of state (exclude international/nonresident aliens)	%	%
392 . % of men who join fraternities	%	%
393 . % of women who join sororities	%	%
394 . % who live in college- owned, operated or affiliated housing	%	%
395 . % who live off campus or commute	%	%
396 . % of students age 25 and older	%	%
397 . Average age of full-time students		
398 . Average age of students (full- and part-time)		

STUDENT LIFE

Activities Offered (CDS F2) Identify the programs available at your institution by checking the box next to each program name.

399 . Campus Ministries	x	400 . Choral groups	x	401 . Concert band	x
402 . Dance	x	403 . Drama/ theater	x	404 . International Student Organization	x
405 . Jazz band	x	406 . Literary magazine	x	407 . Marching band	

408 . Model UN	x	409 .Music ensembles	x	410 . Musical theater	x
411 . Opera	x	412 . Pep band	x	413 . Student film society	x
414 .Student government	x	415 . Student newspaper	x	416 . Symphony orchestra	x
417 . Television station		418 . Radio station	x	419 . Yearbook	x

420 . Total number of registered organizations:

Student Papers

421. List names of student newspapers.

Student Paper #1		
Student Paper Name	Kenyon Collegian	
	(weekly)	

Athletics:

422. Sports Information Director and Department website

Athletic Department Web address:	
Athletic Director name	
Athletic Director phone	(740) 427-5811
Athletic Director email	

Current Classification Athletic Sanctioning Body

423 . The collegiate athletic association that your school belonged to during the 2007-2008 academic year is indicated below. If this is incorrect, please contact your <u>researcher</u> to request a change.

NCAA I	
NCAA II	
NCAA III	>
NAIA	
None of the	
above	

Select the men's and women's sports offered for the current academic year. If athletic scholarships are available for a particular sport, mark the appropriate box.

FOR THIS SURVEY:

Intercollegiate sports are those recognized by either the NCAA or NAIA. Athletic scholarships are only available to

file:///O/Institutional%20Research/Surveys/2008-09/AAAsurveys0809website/USNews2008-09.htm (37 of 73) [6/30/2010 11:02:51 AM]

NCAA Divison I and II and NAIA sports.

Intramural sports are competitive sports played at your institution among other students at your institution.

Club sports are not governed by the NCAA or NAIA, may have separate championships, and/or may have intercollegiate contests. For this survey, athletic scholarships may not be reported for club sports.

Sports and Scholarships					
	Gender	Intercollegiate NCAA or NAIA	Scholarships Available?	Intramural	Club (intercollegiate)
424. Archery	Men				x
	Women				x
425. Badminton	Men				
	Women				
426. Baseball	Men	x		x	
	Women				
427. Basketball	Men	x		x	
	Women	x		x	
428. Bowling	Men				
	Women				
429. Cheerleading	Men				
	Women				
430. Crew (Rowing) Heavyweight	Men				
	Women				
431. Crew (Rowing) Lightweight	Men				
	Women				
432. Cross-country	Men	x			
	Women	x			
433. Curling	Men				
	Women				
434. Equestrian	Men				x
	Women				x
435. Fencing	Men				x

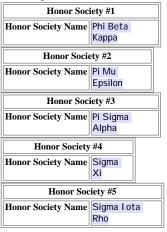
	Women			x
436. Field Hockey	Men			
	Women	x		
437. Figure Skating	Men			
	Women			
438. Football	Men	x		
	Women			
439. Golf	Men	x		
	Women			
440. Gymnastics	Men			
	Women			
441. See Team Handball (question 458)	Men			
(1	Women			
442. Ice Hockey	Men			x
	Women			x
443. Lacrosse	Men	x		
	Women	x		
444. Lightweight Football	Men		x	
	Women		x	
445. Martial Arts	Men			x
	Women			x
446. Racquetball	Men		x	
	Women		x	
447. Rifle	Men			
	Women			
448. Rodeo	Men			
	Women			
449. Rugby	Men			x
	Women			x

450. Sailing	Men			x
	Women			x
451. Skiing: Alpine	Men			
131. Sking. Pipine				
	Women			
452. Skiing: Nordic	Men			
	Women			
453. Soccer	Men	x	x	
	Women	x	x	
454. Softball	Men		x	
	Women	x	x	
455. Squash	Men		x	x
	Women		x	x
456. Swimming and Diving	Men	x		x
	Women	x		x
457. Synchronized Swimming	Men			
	Women			
458. Team Handball	Men			
	Women			
459. Tennis	Men	x	x	
	Women	x	x	
460. Track and Field (indoor)	Men	x		
.	Women	x		
461. Track and Field (outdoor)	Men	x		
(outdoor)	Women	x		
462. Ultimate Frisbee	Men			x
	Women			x
463. Volleyball	Men		x	x
	Women	x	x	x
464. Water Polo	Men			

	Women		
465. Water Skiing	Men		
	Women		
466. Wrestling	Men		
	Women		

Honor Societies

467. List names of honor societies.



Religious Organizations

468. List names of religious organizations.



Ethnic Organizations

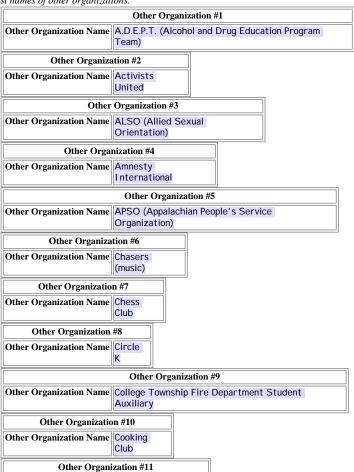
469. List names of ethnic organizations.

Ethnic Organization #1	
Ethnic Organization Name Adelante	
Ethnic (Organization #2



Other Organizations

470. List names of other organizations.



Other Organization Name	
	(music)
Other Organizatio	
Other Organization Name	Club
Other Orga	nization #13
Other Organization Name	Danswers Co- Operative
0	ther Organization #14
Other Organization Name	ECO (Environmental Campus Organization)
Other Organization	on #15
Other Organization Name	Fencing Club
Other Orga	nization #16
Other Organization Name	Fifty-six Percent (56%)
	Other Organization #17
Other Organization Name	FLES (Foreign Language in Elementary Schools)
Other Org	anization #18
Other Organization Name	Fools on the Hill (comedy)
Other Organiz	cation #19
Other Organization Name	Friends of Hospice
	Other Organization #20
Other Organization Name	GREAT (Gambier Repertory Ensemble Actors Theater)
Other Organ	ization #21
Other Organization Name	Habitat for Humanity
Other Orga	nization #22
Other Organization Name	HIKA literary magazine
Other Org	anization #23
Other Organization Name	Horn Gallery for the Arts
Other (Organization #24
Other Organization Name	Horn Gallery Literary Magazine
Other Organization	#25
Other Organization Name	Hotmeals
Other Or	ganization #26
Other Organization Name	Intramural Dodgeball League
Other Organ	ization #27
Other Organization Name	K. C. Mock Trial Team
Other Organization	on #28


Other Organization Name	K.A.C. Heads
Other Organization	1#29
Other Organization Name	KC-
	MEDS
Other Org	ganization #30
Other Organization Name	Kenyon College Dance Team
Othe	er Organization #31
Other Organization Name	Kenyon College Dance and Drama Club
Other Or	ganization #32
Other Organization Name	Kenyon College Gospel Choir
Other Org	ganization #33
Other Organization Name	Kenyon College Outing Club
Other Org	ganization #34
Other Organization Name	Kenyon College Republicans
Other Orga	anization #35
Other Organization Name	Kenyon Debating Society
Other Organiz	ation #36
Other Organization Name	Kenyon Democrats
	Other Organization #37
Other Organization Name	Kenyon Information and Support Service (KISS)
Othe	er Organization #38
Other Organization Name	Kenyon Men for Social Responsibility
Other Organiz	ation #39
Other Organization Name	Kenyon NightCAPS
Other (Organization #40
Other Organization Name	Kenyon Student Athletes (KSA)
Other Org	anization #41
Other Organization Name	KFS (Kenyon Film Society)
Other Organiz	zation #42
Other Organization Name	Kokosingers (music)
Other Organizat	tion #43
Other Organization Name	
Other Org	anization #44
Other Organization Name	Martial Arts Club (KMAC)

Other Organization #45 Other Organization Name | Math Other Organization #46 Other Organization Name Men's Rugby Club Other Organization #47 Other Organization Name | Model United Nations (KCMUN) Other Organization #48 Other Organization Name MST3Kenyon (Mystery Science Theater 3000) Other Organization #49 Other Organization Name OAPP (Off-Campus Activities in Psychology Program) Other Organization #50 Other Organization Name OhioACTION Other Organization #51 Other Organization Name Owl Creek Singers Other Organization #52 Other Organization Name Pealers Other Organization #53 Other Organization Name PEAS (People Endorsing Agrarian Sustainability) Other Organization #54 Other Organization Name Persimmons literary magazine Other Organization #55 Other Organization Name Poets' Society Other Organization #56 Other Organization Name Renegade Theater Other Organization #57 Other Organization Name Rolla Dyer Society Other Organization #58 Other Organization Name Roosevelt Institution Other Organization #59 Other Organization Name Safe Drives Other Organization #60 Other Organization Name | SCL (Senior Classical League) Other Organization #61 Other Organization Name | Social Board

Other Organiza	ation #62
Other Organization Name	Squash Club of KC
Other Organiza	ation #63
Other Organization Name	Stairwells (music)
	Other Organization #64
Other Organization Name	STAND: Students Taking Action Now: Darfur
Other Organ	ization #65
Other Organization Name	Student Lectureships
Other Organi	zation #66
Other Organization Name	Take Back the Night
Other Organiza	ation #67
Other Organization Name	Take Five (music)
Other O	rganization #68
Other Organization Name	The Company (musical theater)
Other Or	ganization #69
Other Organization Name	Two Drink Minimum (comedy)
Other Organiza	tion #70
Other Organization Name	Ultimate Frisbee
Other Organiz	zation #71
Other Organization Name	WKCO radio station
Other Org	ganization #72
Other Organization Name	Women's I ce Hockey Team
Other Organi	zation #73
Other Organization Name	Women's Rugby Club
Other Organiza	ation #74
Other Organization Name	Yearbook History
Other Organization #	75
Other Organization Name	AIDS
Ot	her Organization #76
	BFEC Brown Family Environmental Center
Other Org	anization #77
Other Organization Name	·
Other Orga	nization #78
Other Organization Name	

Other Orga	nization #79
Other Organization Name	Exhibitionists (art club)
Other Orga	nization #80
Other Organization Name	Art History Association
0	Other Organization #81
Other Organization Name	Greater Gambier Screeen Printing Society
Other Org	anization #82
Other Organization Name	Beyond Therapy (comedy)
Other Or	ganization #83
Other Organization Name	Catalyst Children's Theater
Other Organiz	zation #84
Other Organization Name	Flash Mob Theater
Other Organiza	ition #85
Other Organization Name	Kenyon Collegian
Other Organizat	tion #86
Other Organization Name	Campus Senate
Other (Organization #87
Other Organization Name	Kenyon Student Filmakers (KSF)
Other Organiza	ation #88
Other Organization Name	Kenyon Observer
Other Organizat	tion #89
Other Organization Name	Archon Society
Other Organiza	tion #90
Other Organization Name	Peeps o' Kenyon
Other	r Organization #91
Other Organization Name	Horn Recording (musical recording)
Other Organiz	ation #92
Other Organization Name	Sound Technicians
Other Organiz	ation #93
Other Organization Name	First-year Council
Other Organiza	tion #94
Other Organization Name	Student Council
Other Orga	nization #95
Other Organization Name	Upperclass Committees

tatistical Survey (3065,2,1) Kenyon Coll	lege
Other Organiz	zation #96
Other Organization Name	Kenyon Libertarians
Other	Organization #97
Other Organization Name	GEEK (non-mainstream interests)
Other Organization	on #98
Other Organization Name	Yoga Dharma
Other Organization	on #99
Other Organization Name	Archery Club
Other Organizat	ion #100
Other Organization Name	Equestrian Team
Othe	er Organization #101
Other Organization Name	Fun@Snowden (non-alcoholic activities)
Other Organization	n #102
Other Organization Name	Gaming Club
Other Organization	1#103
Other Organization Name	I ce Hockey
Other Organizati	on #104
Other Organization Name	Sand Volleyball
Other Organization	#105
Other Organization Name	Swim Club
Other Organization	n #106
Other Organization Name	Sailing Club
Other Organi	zation #107
Other Organization Name	Women's Soccer Club
Other Org	anization #108
Other Organization Name	Alpha Delta Phi (fraternity)
Other Orga	nnization #109
Other Organization Name	Beta Theta Pi (fraternity)
Other O	rganization #110
Other Organization Name	Delta Kappa Epsilon (fraternity)
Other Organi	zation #111
Other Organization Name	Delta Phi (fraternity)
Other Org	ganization #112
Other Organization Name	



Popular Campus Events

471. List names of popular campus events.

st names of popular campus ev	ents.			
Popular Campus	Event #1			
Popular Campus Event Name	Summer Send- off			
	Popular Campus Eve	nt #2		
Popular Campus Event Name	Philander's Phling (revent)	multiday mid-winter social		
Popular Campus	Event #3			
Popular Campus Event Name	Battle of the Bands			
Popular Campus Eve	ent #4	_		
Popular Campus Event Name	Service Fair			
Popular Campus Event #5				
Popular Campus Event Name	Community Service Day			
Popular Campus Eve				
Popular Campus Event Name	Greek Week			
Popular Campus	Event #7			
Popular Campus Event Name	Dessert Iron Chef			
Popular Campus Event #8				
Popular Campus Event Name	Take Back The Night			
	Popular Campus Ev	ent #9		
Popular Campus Event Name	Gay, Lesbian, Bisex Month	ual, Transgender Awareness		
Popular Campus	Event #10			
		I .		

Popular Campus Event Name	Asia History Month		
Popular Campus	s Event #11		
Popular Campus Event Name	Latino Hispanic Month		
Popular Campus Event #	12		
Popular Campus Event Name	Diwali		
Popular Campus E	Popular Campus Event #13		
Popular Campus Event Name Chinese New Year			
Popular Campus Event #14			
Popular Campus Event Name	Global Cafe		
Popular Campus Event #15			
Popular Campus Event Name	Martin L. King Week		
Popular Campus Event #16			
Popular Campus Event Name	Concerts, dance recitals, films, lectures, plays, poetry readings		

472 . Religious preference: Estimated religious preference percentage of fall 2008 enrolled undergraduate students. The religion listed in 472i can only be changed by updating Q9. If your school's religious affiliation appears in both 472i and one of either 472a thru 472f, then only fill out the percentage of students with that religious preference in question 472i. Only one religion can be listed in 472j. (Percentages must equal 100% to be saved).

Note. Only answer the religious preference question if it's based on a survey of students.

a.Catholic	%	g.claim no religious preference	%
b.Protestant	%	h.don't know	%
c.Jewish	%	i.Religious affiliation (Q.9)	%
d.Muslim	%	j.Other	%
e.Hindu	%	k.All other	%
f.Buddhist	%		
			100%

473. Overlap schools: List up to five institutions that are generally the biggest overlaps (in terms of number of applicants) with your institution's applicant pool. Please use the alphabetical listing of colleges and universities on the left hand side of the grid. Click on up to names of five institutions, then use the right arrow to move those schools to Overlap column. If you have to change them, click on their names and hit the left arrow to move them back.

List of Colleges	Selected Overlap Colleges

2	009Main Statistical Surv	rey (3065,2,1) Kenyo	n College					
	ROTC program year. [(check al		operation with	the Reserve Officers' Training Corps during the 2008	8- 2009 academic	<u>.</u>		
	474 . Army ROT	C is [CDS-F3]	:					
	Offered on c	ampus						
	Offered at co	ooperating institu	ition. Name					
	Not offered 475 . Navy ROT		:					
	Offered on c		ition. Name					
	Offered at cooperating institution. Name							
	> Not offered 476 . Air Force ROTC is [CDS-F3]:							
	Offered on campus							
	Offered at cooperating institution. Name							
	> Not offered							
	HOUSING offered during the 2008- 2009 academic year.							
	477 . Institution offers housing:							
	> Yes							
	No							
	Check all types of specify percenta	of college-own ges living in ec	ed, -operated, o ach type (CDS F	r -affiliated housing available for undergraduates at y. 74). Exclude students not living in these housing types j	your institution and from percentages.	nd s.		
		Check if	Percentages					
		Offered	living in each type					
			during the					
			2008- 2009 academic					
			year					
	478 . Coed dorms	x	%					

479 . Women's dorms	x	%
480 . Men's dorms		%
481 . Sorority housing		%
482 . Fraternity housing	x	%
483 . Apartments for married students		%
484 . Apartment for single students	x	%
485 . Special housing for disabled students	x	%
486 . Special housing for international students		%
487 . Cooperative housing		%
488 . Theme housing		%
489 . Wellness housing		%
490 . Other housing options	x	%

491 . Describe the Other school-owned/-operated/-affiliated types in question 490:

492. If question 477 was answered 'yes', provide the total number of college-owned, -operated, or -affiliated housing units (rooms, apartments, houses) available for undergraduates at your institution

and the number of undergraduates that can be accommodated in those units

493 . Percentage of colle	ge-owned, operated o	or affiliated housing	units that are (percentages must equal 100%):
Singles		%	
Doubles		%	
Triples/Suites		%	
Apartments		%	
Other		%	
		100%	
197 . Campus housing is	available for all unm	arried students rega	rdless of year:
Yes No f No, explain: (Limit 500)) characters)		
198 . School provides ass	sistance in locating of	ff-campus housing if	on-campus housing is not available:
Yes No			

Computers/Facilities/Services offered during the 2008- 2009 academic year.

2009Main Statistical Survey (3065,2,1) Kenyon College
499 . Is every student required to take a computer course?
Yes
> No
500 . Is every student required to lease or own a computer?
Yes
> No
501 . What is the recommended computer operating system on campus(choose one):
Mac
Microsoft Windows
> Other
502 . Total number of computers available to all students:
503 . Does your school provide Internet access for all students?
> Yes
No No
504 . Does your school provide e-mail services/accounts for all students?
> Yes
No
505 . Are students web pages permitted?
> Yes
No
506. Is there online registration for classes?
Yes
> No
507 . Computer equipment/network access for student use is provided in: (check all that apply)
X Computer Center/Labs
x Residence Halls
X Library
Student Center
Information Technology
508 . Number of open, wired network connections available to students:
a. In the library(excluding computer labs):
b. In classrooms:
c. In computer labs:
d. Elsewhere in the school/university:

 $file: ///O|/Institutional\%\ 20 Research/Surveys/2008-09/AAA surveys 0809 website/USNews 2008-09. htm \ (54 of 73)\ [6/30/2010\ 11:02:51\ AM]$

%	
510 . Does the school/university have a wireless network?	
Yes No Yes, please continue with the next question. No, please skip to question 514.	
511 . If you have a wireless network, please indicate in whic (Please check all that apply.)	h areas
In some of the libraries (excluding computer labs)	
In all the libraries	x
In some classrooms	
In all the classrooms	x
In computer labs	x
In administrative/faculty offices and work areas	x
In some of college-owned, -operated, or -affiliated housing	
In all college-owned, -operated, or -affiliated housing	x
In all school buildings and on all school property	x
512 . If you have a wireless network, please indicate the total be accommodated in the college/university. 513 . Describe all other computer facilities/services. Do not other special formatting. Maximum number of allowable characteristics.	include
Library resources/facilities offered during the 2008-2009 a	<u>cademic</u>
514 . School has a library on campus:	
Yes No	
515 . Library Official's name:	
Title:	
E-mail:	
Report the number of holdings at the end of fiscal year 2008 Survey, Section D "Library Collections, FY 2000" lines 22-2	

509 . What percent of college-owned-operated or -affiliated housing units are wired for high speed Internet access

516. Books, serial backfiles, and other material including government documents (line 400):
517 . Current serial titles (line 404):
518 . Microforms (line 402):
519 . Audiovisual materials (line 403):
520 . E-books(line 401):
521 . School is a member of library consortium(s):
Yes No
522 . List additional library facilities/collections separated by commas and semi-colons as appropriate. Do not include bullets, paragraph breaks, special characters, or other special formatting. Maximum number of allowable characters is 500
523 . List museums and other special academic buildings/equipment on campus, specifying type separated by commas and semi-colons as appropriate. Do not include bullets, paragraph breaks, special characters, or other special formatting. Maximum number of allowable characters is 500
Regulations/rules in effect during the 2008- 2009 academic year.
524 . All students may have cars on campus:
Yes No
If No, specify: Maximum number of allowable characters is 500
525 . Percentage of all students who have cars on campus: %
526 . Alcohol is permitted on campus to students of legal age:
➤ Yes No 527 . If Yes, indicate whether additional restrictions apply: Yes No

2009Main Statistical Survey -- (3065,2,1) Kenyon College

528 . Check other policies and rules applicable to your institution:
Permission required for student marriages
Class attendance mandatory
x Class attendance policies set by individual instructors
Dress/hair code
Honor code
X Hazing prohibited
X Smoking prohibited Other:
Cilier.
529. Is attendance mandatory for certain services or events? If so, indicate how often students are required to attend. If attendance is not mandatory, please leave the field blank.
How often
Chapel
Convocations
Assemblies
Other
NOTE: Do not include Work-Study in this section. 530 . Institutional employment is available: Yes No 531 . Percentage of full-time undergraduates who work on campus during 2008-2009 academic year:
%
532 . Average amount undergraduates may expect to earn per year from part-time on-campus work: \$
533 . Part-time off-campus employment opportunities for undergraduates are: (check one)
 ☐ Excellent ☐ Fair ☐ Good ▶ Poor
534 . Freshmen are discouraged from working during first term:
Yes No

<u>Programs/Services for Learning Disabled Students offered during the 2008-2009 academic year.</u>

535 . Check one type that describes your school's LD Program:

2009Main Statistical Survey -- (3065,2,1) Kenyon College

 $file: ///O/Institutional \% 20 Research/Surveys/2008-09/AAA surveys 0809 website/USNews 2008-09. htm (57 of 73) \\ [6/30/2010 11:02:51 AM]$

Structured/Proactive/Comprehensive program
Program has separate admissions process and charges fees. Services go well beyond those that are legally mandated and the student is provided with a more structured environment. Low staff/student ratios. Compulsory student attendance. An advisor/advocate is made available to students.
> Self-directed/decentralized services
There is no separate admissions process and eligibility for services must be established by the provision of disability documentation that meets institutional standards. Services may be coordinated through the Disability Services office and are based on need as specified by the documentation. Other offices throughout the campus may also provide services and some services offered are not mandated by laws. Students' progress is not monitored.
Compliance
Most of the services and accommodations that are provided to students with learning disabilities are those required by law. This type of program can meet the needs of independent students, aware of their needs and able to develop and coordinate their own support systems.
536 . Are LD program services available to students that have not self-identified during the application process?
> Yes No
537 . Number of completed self-identified LD applications received for the 2008-2009 academic year:
538 . Number of self-identified LD applicants offered admission for the 2008-2009 academic year:
539 . Number of self-identified LD applicants offered admission who enrolled for the 2008-2009 academic
year:
540 . Total number of undergraduate students in LD program or receiving services for the 2008-2009 academic year:
541 . LD program limited to specific number of students?:
Yes No
If yes, specify number:
Admissions
542 . Application closing deadline for LD program (mm/dd): /
543 . Do students complete a separate application for admissions?
Yes No
544 . Are students simultaneously accepted to the institution and the LD program?
Yes No

2007mani shalishka a Survey (2003,2,1) Kenyon Contege
545. Does a member of the LD program sit on the admissions committee?
☐ Yes ➤ No
546 . Are high school math waivers accepted?
☐ Yes ➤ No
547 . Are high school foreign language waivers accepted?
☐ Yes ➤ No
548. Is documentation of a neuropsychological or comprehensive psycho-educational evaluation required for admission to the program?
Yes No
548 a. If YES, please check the accepted documents (check as many as apply):
Nelson-Denny Reading Test SATA (Scholastic Abilities Test for Adults) WAIS-IV (Wechsler Adult Intelligence Scale, 4th edition) WISC-IV (Wechsler Intelligence Scale for Children, 4th edition) Woodcock-Johnson Psycho-educational testing and/or Achievement Tests Other
548 b. If question 548 is yes, testing documentation must be dated within months of application
549 . Check applicable admissions test requirements for LD students:
X Admissions test requirements for LD students are the same as for other students.
OR SAT Test is required. Minimum scores: Verbal: Math: Combined: Interpretation of the combined of the comb
ACT is required. Minimum scores: English: Math: Composite: not required
Diagnostic test(s) are
Required recommended not required
550. Child Study Team report required if student is classified
Yes

 $file: ///O|/Institutional\%\,20 Research/Surveys/2008-09/AAA surveys 0809 website/USNews 2008-09. htm \ (59 of 73) \ [6/30/2010 \ 11:02:51 \ AM]$

2009Main Statistical Survey (3065,2,1) Kenyon College
> No
Other:
551 . Personal interview is: (check one)
Required Recommended Not required
552 . Essay is required:
Yes No If Yes, may it be typed: Yes No
553 . GED certification is accepted:
Yes No 554 . Minimum class rank accepted:
555 . Minimum letter grade average accepted:
556 . Specify any admissions requirements for LD students that may be waived on individual basis. Maximum number of allowable characters is 500
LD Services
557. LD services are available to students who are (check as many that apply):
 x Freshmen x Sophomores x Juniors x Seniors
558. Please select counseling services that are offered to LD students and list how often they meet, per academic year:
X Academic: times per academic year X Psychological: times per academic year X Student support groups: times per academic
year
X Vocational times per academic year
559. Check services available to all LD students: (check all that apply)
Diagnostic Testing Service Remedial English

Early Syllabus	x	Remedial Math		
Exam on tape or computer	x	Remedial Reading		
Extended Time for Tests	x	Special bookstore section	on	
Learning Center		Substitution of courses		
		Take home exam		
Note-taking Services	x	Tape Recorders	x	
		Texts on tape	x	
Oral Tests		Tutors	x	
Other Special Classes		Typist/Scribe		
Other testing accommodation	ns x	Untimed Tests		
Priority registration	x	Videotaped Classes		
Priority seating	x	Waiver of foreign langu degree requirement	nage	
Proofreading services		Waiver of math degree requirement		
Readers	x	Other	x	
Reading Machines	x			
No S60 a. If yes, how often does	the advisor/a	advocate meet with faculty?	times per month	
560 b. If question 560 is yes,	how often de	oes the advisor/advocate me	eet with student? times per month	
560 b. If question 560 is yes, how often does the advisor/advocate meet with student? times per month Tutoring				
561 . Is individual tutoring av	ailable?			
> Yes				
No Yes				
562. What is the average size of tutoring groups ?				
563 . If yes, how often is individual tutoring available? (choose one)				
Daily Weekly Twice per month Monthly				
564 . Other tutorial options that are available to LD students. Check all that are available by setting:				
Tutorial area in	ndividual	group		
Time management	x			

 $file: ///O/Institutional \% 20 Research/Surveys/2008-09/AAA surveys 0809 website/USNews 2008-09. htm (61 of 73) \\ [6/30/2010 11:02:51 AM]$

578 URL for LD Program/Unit: http://www.kenyon.edu/x650.xml file:///0/Institutional%20Research/Surveys/2008-09/AAAsurveys/0809website/USNews2008-09.htm (62 of 73) [6/30/2010 11:02:51 AM]

09Main Statistical Survey -	- (3065,2,1) Kenyon College				
579 . Key staff pers	on available to work	with LD students:			
Name:					
Γitle:					
580 . Person to cont	act for additional inf	ormation on LD prog	ram:		
Name:					
Fitle: Phone: (740) 427	-5453				
E-mail:					
Maximum number o	f allowable characte	or the 2008- 2009 ac	escribe your LD program of the control of the contr		lish
	imum score that is ac		Require for some	Recommend	Considered if
TOEFL					submitted
Paper		>			
Computer		>			
Michigan Test					
SAT		<u> </u>			
SAT Subject					
ACT					
Yes No No Minimum Req	ee submitted in place				
Test	Score				
TOEFL					
Paper					
Computer					
Michigan Test					
SAT					
Critical Reading					
Math					
Writing					
Combined					

ACT English

2009Main Statistical Survey (3065,2,1) Kenyon College
Math
Writing
Composite
585 . Average TOEFL score: Paper: Computer:
586 . If SAT/ACT/SAT Subject Tests are required, check correct statement:
SAT/ACT/SAT Subject Tests may replace TOEFL/Michigan Test
TOEFL/Michigan Test also must be taken
587 . Advanced deposit (in addition to tuition/room deposits required of all students) is required of international applicants: Yes
No
588. Preapplication form is required of international applicants:
Yes
> No
589. Separate application form is required of international applicants:
Yes No
590 . Application closing date for international applicants (mm/dd):
Fall enrollment (date mm/dd) / or on a rolling basis beginning (date mm/dd) /
Winter enrollment (date mm/dd) / or on a rolling basis beginning (date mm/dd) /
Spring enrollment (date mm/dd) / or on a rolling basis beginning (date mm/dd) /
Summer enrollment (date mm/dd) / or on a rolling basis beginning (date mm/dd) /
591 . Number of foreign countries represented by degree-seeking undergraduate nonresident aliens (Fall 2008):
592 . List up to six countries most often represented:
1. China 2. Bulgaria
3. New Zealand 4. Germany
5. Nepal
6. Zimbabwe
593 . Special services offered for international applicants: (check all that apply)
English lab
International student center
X Special counselors/advisors ESL program/classes
X Host family program
x Special orientation
Other
594 . International student contact:
Name:
Title:

Phone: (740) 427-5637
E-mail:
Guidance Facilities/Student Services/Campus Security offered during the 2008- 2009 academic year.
595 . Check remedial learning services offered: (check all that apply)
Math Reading X Study skills Writing Other
596 . Check additional services offered: (check all that apply)
Day care X Health insurance X Health service X Nonremedial tutoring X Placement service X Women's Center Other
597 . Check counseling services offered: (check all that apply)
 X Academic X Birth control X Career Military X Minority student Older student X Personal X Psychological X Religious Veteran student X Other
598 . Check services available in career placement center: (check all that apply)
X Alumni network Career/job search classes Co-op education X Interest inventory X Internships X Interview training X On-campus job interviews X Resume assistance

2009Main Statistical Survey -- (3065,2,1) Kenyon College

2009Main Statistical Survey (3065,2,1) Kenyon College
Other
599 . Check special programs offered for physically disabled students: (check all that apply)
■ Adaptive equipment ■ Braille services ■ Interpreters for hearing-impaired ■ Note-taking services ■ Reader services ■ Special housing ■ Special transportation ■ Talking books ■ Tape recorders ■ Tutors Other
600 . Specify percentage of campus that is accessible to physically disabled students: % 601 . OR check term that best describes accessibility of campus to physically disabled students:
Fully Partially Mostly Not at all
 602 . Check campus safety and security services offered: X 24-hour emergency telephones X 24-hour foot and vehicle patrols Controlled dormitory access (key, security card, etc) X Late night transport/escort service X Lighted pathways/sidewalks X Student patrols
Graduate Career Data for a recent typical graduating class or from a recent survey of alumni.
603 . Percentages of graduates who pursue further graduate school study: continue immediately % continue within one year % continue within five years % % continue within years
604 . Of all graduates who pursue further study, what percentages pursue further study in the following fields:
Business: % Law: % Medicine: %
Dentistry: % Engineering: %

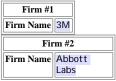
Veterinary medicine: %		
605 . Select names of graduate schools most often selected by your recent gra	duates.	
List of Colleges	Selected Graduate Schools	
Full list of graduate schools (view only)		
un list of graduate schools (view only)		
506 . Percentage of graduates who enter job market in field related to major:		
within six months of graduation:		
vithin one year of graduation:		
within two years of graduation:		

Firms that hire graduates

608. List names of firms that hire graudates.

2009Main Statistical Survey -- (3065,2,1) Kenyon College

Theology:



Firm #3	3
Firm Name	ABC
F	irm #4
Firm Name	Adobe
	Systems
Firm #	15
Firm Name	Aetna
Firm	#6
Firm Name	Allstate
	Firm #7
Firm Name	
Tim Name	Airlines
Firm #	8
Firm Name	AT&T
Firm #9	
Firm Name	
Firm Name	irm #10
Firm Name	America
Fi	rm #11
Firm Name	
	Noble
	Firm #12
Firm Name	Blue Cross & Blue
	Shield
Fir	m #13
Firm Name	Boston
	Globe
	Firm #14
Firm Name	Brown Brothers Harriman
Firm #1	5
Firm Name	CBS
Firm #1	6
Firm Name	Cisco
Firm 7	#17
Firm Name	
	rm #18
Firm Name	
Tim Name	Clinic
Firm #1	9
Firm Name	CNN
Firm #	2 20
Firm Name	
Firm #2	
Firm Name	
	rm #22

Firm Name	Deutsche Bank
Fir	rm #23
Firm Name	Dow Chemical
Firm #	124
Firm Name	
	rm #25
Firm Name	Eastman
	Kodak
Firm #	
Firm Name	Eli Lilly
Fir	rm #27
Firm Name	
	Lauder
	Firm #28
Firm Name	Federal Reserve Bank
	Firm #29
Firm Name	Fidelity Instruments
Firm #	<i>‡</i> 30
Firm Name	Forbes
	Firm #31
Firm Name	Ford Motor Company
Firm #32	2
Firm Name	GE
Fi	rm #33
Firm Name	Goldman Sachs
	Firm #34
Firm Name	Habitat for Humanity
I	Firm #35
Firm Name	Houghton Mifflin
Firm #3	6
Firm Name	IBM
Firm #3	37
Firm Name	Intel
]	Firm #38
Firm Name	J.P. Morgan Chase
	39
Firm #	
Firm # Firm Name	

Firm Name	Lehman Brothers
	Firm #41
Firm Name	Lockheed
	Martin
Fir	m #42
Firm Name	Lexis
	Nexiss
Firn	n #43
Firm Name	Mayo Clinic
Fir	m #44
Firm Name	Merrill Lynch
Firm	#45
Firm Name	Microsoft
Firm #4	16
Firm Name	MTV
Firm #	47
Firm Name	
	Firm #48
Firm Name	
Tim rame	Society
	Firm #49
Firm Name	National Institutes of Health
F	irm #50
Firm Name	New York Times
	Firm #51
Firm Name	Oxford University Press
Firm #5	2
Firm Name	PBS
Fire	n #53
Firm Name	
Firm	1#54
Firm Name	Americorp
	Firm #55
Firm Name	
	Gamble
	Firm #56
Firm Name	Qwest Communications
Firm #	57
Firm Name	RAND
Fin	rm #58

Firm Name	Random House
	Firm #59
Firm Name	SUN Microsystems
	Firm #60
Firm Name	The Nature Conservancy
Fin	rm #61
Firm Name	Time Warner
Fir	m #62
Firm Name	Wells Fargo
Fi	rm #63
Firm Name	Westinghouse
Fir	m #64
Firm Name	World Bank
Firm #	65
Firm Name	Xerox
	Firm #66
Firm Name	
	· · · · · · · · · · · · · · · · · · ·

Accreditation of school and programs during the 2008-2009 academic year.

609 . Check regional or national agencies that accredit your institution.

NEASC (New England Assn. of Schools and Colleges)
MSACS (Middle States Assn. of Colleges and Schools)
X NCACS (North Central Assn. of Colleges and Schools)
NWCCU (Northwest Comm. of Schools and Colleges)
SACS (Southern Assn. of Colleges and Schools)
WASC (Western Assn. of Schools and Colleges)
ACCSCT (Accrediting Comm. for Career Schools/Colleges of Technology)

610. Select accrediting groups or associations that professionally accredit your undergraduate programs. Scroll to the right to make and view your selections.

Accreditation List	Accreditation List Selected

2007wanii Siatisticai Survey (1000,2,1) Kenyon Conege				
Environment/Transportation during the 2008- 2009 academic year.	1	,		
611 . Select the region from which the majority of U.S. students come:				
Northeast Southwest Midwest West Central Plains Northwest Southeast Middle Atlantic 612 . Campus size: acres 613 . Check one: Campus is within one mile of city/town Campus is more than one mile from city/town				
614 . City/town where school is located: Population:				
615 . Major city closest to school: Population: Distance from campus (miles): 616 . City where nearest international or other major airport used by your students is located:				
Distance of airport from campus (miles):				
617 . City/town where nearest other airport used by your students is located:				
Distance of airport from campus (miles): 618 . City/town where passenger train service (e.g., Amtrak) used by your students is located:				
Distance of station from campus (miles):				

619 . City/town where passenger bus service (e.g., Greyhound, Trailways) used by your students is located:
Distance of station from campus (miles):
620 . Public transportation (municipal bus/trolley, subway, commuter rail) serves campus:
Yes No 621 . College/university operates transportation to:
Required
> Recommended
Neither required/recommended
> Yes
No

2009Main Statistical Survey -- (3065,2,1) Kenyon College